TABLE OF CONTENTS

1.0	INTRODUCTION	2
1.1	Annual Report to Parliament	2
2.0	SUBSECTION 108(4) – OPERATIONS OF AGENCIES AND MINISTERS	2
2.1 2.1.1	Paragraph 108(4)(a) – Number of applications Overview of statistics	
2.2 2.2.1	Paragraph 108(4)(b) – Decisions not to give access	
2.3	Paragraph 108(4)(c) – Name and designation of decision makers etc	5
2.4	Paragraph 108(4)(d) – Internal review applications under sections 52 and 60	5
2.5	Paragraph 108(4)(e) – Applications for review by Information Commissioner	5
2.6	Paragraph 108(4)(f) – Statement of Affairs and notices received	6
2.7	Paragraph 108(4)(g) – Disciplinary action	6
2.8	Paragraph 108(4)(h) – Fees and Charges collected by agencies	6
2.9	Paragraph 108(4)(i) – Reading room and other access facilities	8
2.10	Paragraph 108(4)(j) – Other efforts to implement and administer the FOI Act	8
2.10.		
2.10.	2 FOI awareness	8
2.10.	3 Administrative access	9
2.10.		
2.10.	5 FOIonLine	9
3.0	AMENDMENT APPLICATIONS	
3.1	Number of amendment applications	9
APPE	NDICES	11

1.0 INTRODUCTION

1.1 Annual Report to Parliament

Queensland's *Freedom of Information Act 1992* (the Act) is designed to give citizens a general right of access to Government's information in documentary form, in order to facilitate the democratic and representative processes. The guiding philosophy is that a public right of access to information makes Government more open, accountable and participatory. The Act also acknowledges that individual citizens justly require access to the information recorded by Government concerning their personal affairs and the means to ensure that such information is accurate and up-to-date. The qualifications to these principles, contained in the Act, are based upon the need to protect essential public and private interests which would suffer if there was an unrestricted public right to access all classes of information, including, for example, information about the private affairs of individuals. A number of the qualifications require an assessment of the competing public interest considerations as they arise on a case by case basis.

Section 108 of the Act requires the responsible Minister to prepare a report on the operation of the Act for each financial year, to be tabled in the Legislative Assembly.

This report for 2003–04 is the 12th prepared under section 108 since the commencement of the Act in 1992. It represents a significant Whole-of-Government endeavour. All agencies subject to the Act (which includes the central departments of government, public authorities and local governments) have, throughout the year, collected and recorded detailed information about the applications received, the decisions taken, the documents to which access was given or refused, the grounds of refusal, and the outcomes of the review processes, for inclusion in this report.

2.0 SUBSECTION 108(4) – OPERATIONS OF AGENCIES AND MINISTERS

2.1 Paragraph 108(4)(a) – Number of applications

Information detailing the number of applications made to each agency and to each Minister in respect of official documents is contained in the following appendices:

- Appendix 1.1 Number of Access Applications (State Government)
- Appendix 1.2 Number of Access Applications (Local Government)
- Appendix 1.5 Types of FOI Applications (State Government)
- Appendix 1.6 Types of FOI Applications (Local Government)

2.1.1 Overview of statistics

During the 2003–04 reporting period, 12,288 applications (5,238 personal and 7,050 nonpersonal) were received in relation seeking access to documents. State Government agencies received 11,029 applications (5,046 personal and 5,983 non-personal) with local governments accounting for 1,259 applications (192 personal and 1,067 non-personal).

The total number of applications represents an increase of 9.6% (1,177 applications) from the previous year.

For the purpose of FOI in Queensland, a 'document' may refer to a single page of a larger file or a document in its entirety. Additionally, the terms 'personal' and non-personal' go beyond a distinction between those lodged by private citizens and those lodged organisations. Any application for a document that does not concern the applicant's personal affairs is deemed to be 'non-personal'.

A document concerns the applicant's personal affairs if it contains at least some information about the applicant in relation to his or her personal affairs, although this need not be the dominant theme of the document. The individual's personal affairs in this context involve the private and domestic aspects of life, that is, one's affairs in a private capacity. If any one or more of the documents sought cannot be characterised in this way, the application is deemed to be 'non-personal'.

The key point of distinction is that the 'non-personal' application is subject to an application fee (presently set by regulation at \$34.40), whereas 'personal' applications are not subject to any fee. Applications considered 'non-personal' may also be subject to processing charges (presently set by section 8 of the regulation) if the application takes more than two hours to process.

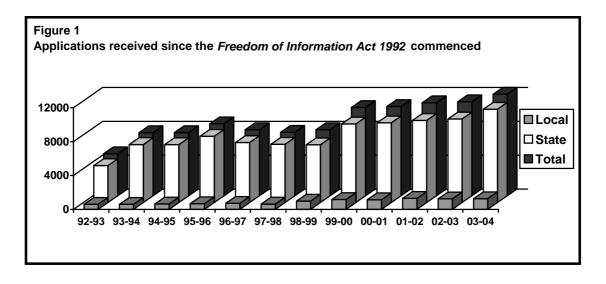
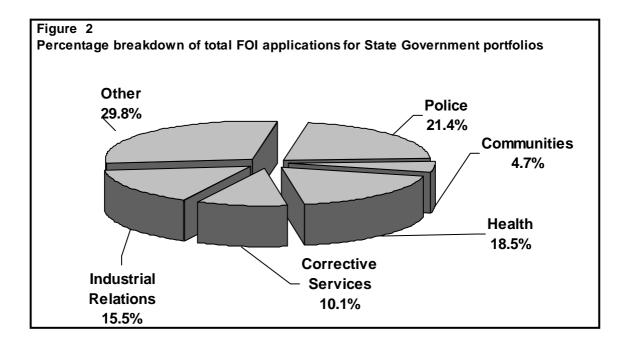


Figure 1 below provides a comparison of the number of applications received during the operation of the Act.

Figure 2 indicates that the Police portfolio received the largest number of FOI applications for 2003–04. A total of 2,387 applications were received, representing a 10.4% increase on 2002-03. Substantial proportional increases in numbers of applications received were experienced in the following portfolios: Premier and Cabinet (51.7%), Natural Resources Mines and Energy (44%), Education (37.3%) and Industrial Relations (27.6%).

The 'other' category in Figure 2 includes all the remaining State Government portfolios not specifically mentioned in the chart.



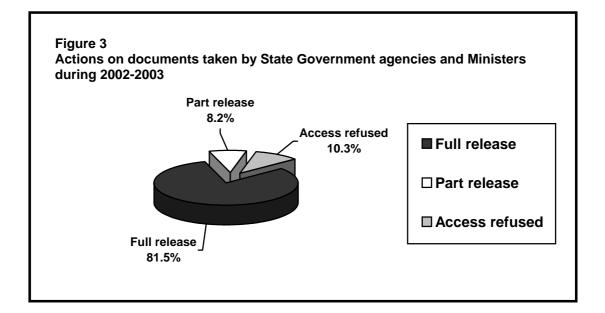
2.2 Paragraph 108(4)(b) – Decisions not to give access

Information about the number of decisions to refuse access to documents, including the provisions of the Act under which documentary matter was held to be exempt and the number of times each provision was invoked, is contained in:

- Appendix 1.7 Action taken on documents (State Government)
- Appendix 1.8 Action taken on documents (Local Government).

2.2.1 Action taken on documents considered

Documents sought under the Act may be made accessible in full or in part (that is, subject to the deletion of some exempt matter) or access may be refused if the documents are found to be exempt. Figure 3 indicates the actions taken with respect to documents considered by State Government agencies and Ministers in relation to their official documents during 2003–04.



2.3 Paragraph 108(4)(c) – Name and designation of decision makers etc

Information required by paragraph 108(4)(c) of the Act is contained in:

- Appendix 1.7 Action taken on documents (State Government)
- Appendix 1.8 Action taken on documents (Local Government).

2.4 Paragraph 108(4)(d) – Internal review applications under sections 52 and 60

Information required under paragraph 108(4)(d) of the Act is contained in:

- Appendix 1.9 Internal review decisions (State Government)
- Appendix 1.10 Internal review decisions (Local Government).

2.5 Paragraph 108(4)(e) – Applications for review by Information Commissioner

At the beginning of the 2003–04 financial year the Information Commissioner brought forward 61 un-finalised applications for external review of agency and Ministerial decisions from the previous reporting period.

A further 287 fresh applications for external review were received by the Information Commissioner in 2003–04. The Information Commissioner finalised 256 applications during the reporting period and 92 applications were carried forward into the 2004–05 reporting period for further consideration.

The applications for external review for 2003–04 related to the following types of agency or Ministerial decisions:

•	Refusal to grant access	130
•	Deemed refusal to grant access	40
•	No jurisdiction or misconceived application	56
•	Deletion of exempt matter	26
•	Third party objecting to the disclosure	16
•	Third party not consulted: objects to the disclosure	1
•	Refusal to amend	9
•	Charges	19
	Total: 287	

The Information Commissioner publishes important decisions containing broadly applicable statements of principle for the administration of the Act as a formal decision series. The formal series, in full text, is made available on the Information Commissioner's website at www.infocomm.qld.gov.au and free on the Australian Legal Information Institute (AustLII) website at www.austlii.edu.au.

They are also published by LBC Information Services in the *Queensland Administrative Reports*. The Information Commissioner's website also has summaries of unreported, informal decisions, information sheets and practitioners' guidelines.

2.6 Paragraph 108(4)(f) – Statement of Affairs and notices received

The Act requires that each agency publish, at least yearly, an up-to-date statement of affairs describing its structure and functions, how its functions affect members of the community, its arrangements for public participation in policy formulation and the exercise of it functions, the kinds of documents held and how they can be accessed, and other aspects of the agency's business. Under section 20(1) of the Act, a person can serve a notice on any agency contending that it is not complying with its obligation to publish a proper statement of affairs. No notices were served in 2003–04.

2.7 Paragraph 108(4)(g) – Disciplinary action

There were no reported instances of disciplinary action arising from the administration of the Act.

2.8 Paragraph 108(4)(h) – Fees and Charges collected by agencies

Information about the amounts of charges collected by agencies in the reporting period is contained in:

- Appendix 1.11 Fees and Charges (State Government)
- Appendix 1.12 Fees and Charges (Local Government).

By way of example, the following agencies collected <u>total charges</u> in 2003–04 compared to the previous period, as follows:

State Development increased from \$893.40 to \$4,983.20;

Premier and Cabinet increased from \$769.40 to \$4,570.60;

Primary Industries and Fisheries decreased from \$7,632.40 to \$3,842.62;

Emergency Services decreased from \$1,831.20 to \$178.80;

In each instance, there is a very significant proportional variation, but the total charges collected remain low and represent a small part of the costs incurred by the agency in administering the Act.

On the other hand, the variations in the amount collected in <u>fees and charges</u> by the agencies listed below seem more significant as total amounts:

Natural Resources Mines and Energy increased from \$23,728.51 to \$35,295.37;

Environmental Protection Agency increased from \$13,404.45 to \$22,012.70

Whilst providing for more realistic (though only partial) cost recovery by agencies, the new charging arrangements also require early notification of estimated charges, giving applicants the opportunity to revise the scope of applications in order to minimise expense. An agency may be very successful in refining applications by negotiation, and make significant cost savings in doing so, without recovering more revenue in charges. It is also important to bear in mind that no charge is made for non-personal applications that consume less than two hours in staff time in chargeable activity. Some agencies, by reason of the general trends in applications received, will collect less in charges simply because a greater proportion of non-personal applications received can be dealt with in less than two hours of staff time, especially if the scope of particular applications can be refined by negotiation with applicants.

By way of example, within the Department of Justice and Attorney-General a large number of applications concern closed coroners' files. For this class of application a discrete file of attached papers can readily be identified and retrieved in connection with a given application. The Department's decision-maker is able to formulate and apply a general policy of disclosure of certain types of information to parties demonstrating a sufficient interest. Some cases will justify departures from the general policy, but there is a degree of standardisation to the decision making that produces efficiencies and many applications require no more than two hours of officers' time.

2.9 Paragraph 108(4)(i) – Reading room and other access facilities

A number of agencies have established dedicated reading rooms in which internally and externally published literature is retailed, and policy documents and some library holdings are made available to interested members of the community. All agencies report that conference and other rooms are generally available for inspections of documents accessed under the Act or under other arrangements.

2.10 Paragraph 108(4)(j) – Other efforts to implement and administer the FOI Act

2.10.1 Training

Agencies have recognised the importance of improving awareness and understanding of FOI within their staff. Awareness discussions and formal training sessions have been undertaken by a large proportion of agencies during 2003-04. Queensland Health, for example, has implemented a training program for decision-makers and reserve decision-makers in health service districts and health agencies tailored to the specific issues that arise within the sector.

Many agencies have also introduced FOI into their induction processes.

2.10.2 FOI awareness

Most agencies provide information and relevant links on their websites for people interested in accessing agency information, either by way of the Act or through other arrangements. Increasingly, agencies put electronic versions of literature, policies and discussion papers on their websites, which is consistent with the stated objectives of the

Act to promote open discussion of public affairs and to keep the community aware of Government's operations.

2.10.3 Administrative access

Generally, agencies and departments promoted and developed administrative release arrangements, with some agencies establishing 'Administrative Release' units working in tandem with the FOI decision makers. These units facilitate access to documents outside the FOI process. This improved client service ensures timely access to documents.

A good example is provided by the Department of Communities, which has established a dedicated team to provide former residents of State Government run or licensed institutions with access to personal records, following the recommendations of the Forde Commission of Inquiry into Abuse of Children in Queensland Institutions.

2.10.4 Electronic processing

Agencies are moving towards a paperless FOI process. This is a cost-effective process in which physical files and relevant correspondence are stored electronically, thereby reducing the reliance on paper copies of documents. A number of agencies are currently using, while others have been investigating, 'redaction' technology developed some years ago by the United States Department of Defense for use in editing and storing documents relevant to FOI applications and litigation.

2.10.5 FOIonLine

The Department of Justice and Attorney-General has continued its development of the *FOIonLine* database software. Considerable work was undertaken in the reporting period on record locking and validation testing of the system. *FOIonLine* is now used by a number of agencies and local governments.

3.0 AMENDMENT APPLICATIONS

3.1 Number of amendment applications

Sixty-nine applications for amendment of documents were received across five agencies of both State and Local Governments in 2003–04, representing an increase of 59.4% on the 2002–03 figures.

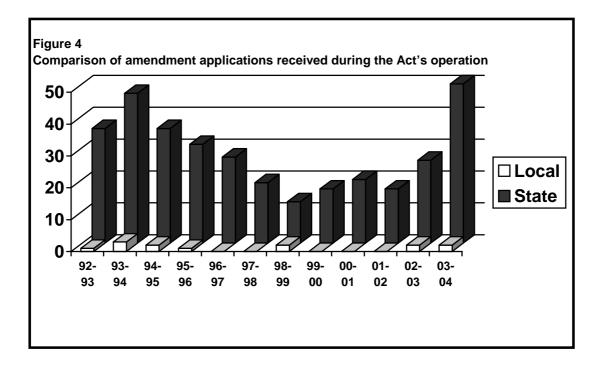


Figure 4 below shows the yearly trend comparisons since 1992–93.

APPENDICES

The appendices to the report provide consolidated information about applications made and decisions taken across the whole of government in 2003–04.

The appendices include information required under paragraphs (a)–(e), and (h) of section 108(4) of the Act. (Information required under the remaining provisions is contained in the main body of this report.) Section 108(4) of the Act lists the following matters:

(a) the number of applications made to each agency and to each Minister; and

(b) the number of decisions not to give access to a document, the provisions of this Act under which matter was classified as exempt and the number of times each provision was invoked; and

(c) the name and designation of each officer with authority to make a decision in relation to an application, and the number of decisions made by each officer that an applicant was not entitled to access to a document on an application; and

(d) the number of applications under sections 52 and 60 for review of a decision, and in relation to each application for review—

- (i) the name of the officer who made the decision under review; and
- (ii) the name and designation of the officer who conducted the review and the decision of the officer; and
- (iii) if the officer conducting the review confirmed (in whole or part) a decision classifying matter as exempt matter—the provision of this Act under which that decision was made; and

(e) the number of applications to the commissioner under section 73 and in relation to each application—

- (i) the decision of the commissioner; and
- (ii) the details of any other decision made by the commissioner; and
- (iii) if the decision in respect of which the application was made was a decision that an applicant is not entitled to access to a document in accordance with an application—the provision of this Act under which the matter was classified as exempt matter; and

(f) the number of notices served upon the principal officer of the agency under section 20(1) and the number of decisions by the principal officer which were adverse to the person's claim; and

(g) particulars of any disciplinary action taken against an officer in relation to the administration of this Act; and

(h) the amount of fees and charges collected by the agency or Minister; and

In addition, statistical data regarding the number of amendment applications and the various types of FOI applications are included in the appendices.

STATISTICAL DATA

The information contained in the following tables has been collected and supplied by agencies. Care has been taken to confirm the accuracy of data and to ensure that relevant agencies were consulted before the finalisation of this report.

Within Appendices 1.5 and 1.6, which refer to the types of applications received, the total number of applications received does not include applications brought forward from the previous year or applications withdrawn, transferred or lapsed.

It should be noted that within appendices 1.7 and 1.8, differing methodologies have been used by agencies in calculating statistics. For example, in some instances departments may consider a six page letter to be one document, whilst other departments will record this as six documents.

PORTFOLIO/AGENCY	On Hand	Received	Dispatched	Withdrawn	Total		On Hand	Internal Reviews	
	1st July B/Fwd		On Trnfr			30th June	30th June C/Fwd	Received	% of Applics
COMMUNITIES									
DEPT OF COMMUNITIES	144	525	0	74	595	399	196	8	2.0
TOTAL	144	525	0	74	595	399	196	8	2.0
CORRECTIVE SERVICES									
DEPT OF CORRECTIVE SERVICES	144	1,127	0	225	1,046	847	199	11	1.3
TOTAL	144	1,127	0	225	1,046	847	199	11	1.3
CRIME AND MISCONDUCT COMMISSION									
CRIME AND MISCONDUCT COMMISSION	5	56	0	5	56	51	5	5	9.8
TOTAL	5	56	0	5	56	51	5	5	9.8
DATSIP & DISABILITY SERVICES									
DEPT OF ABORIGINAL & TORRES STRIAT ISLANDER POLICY	1	6	0	0	7	5	2	1	20.0
DISABILITY SERVICES	7	23	0	4	26	19	7	1	5.3
TOTAL	8	29	0	4	33	24	9	2	8.3
EDUCATION AND THE ARTS									
DEPT OF EDUCATION	26	219	4	27	214	173	41	20	11.6
ARTS QUEENSLAND	0	13	0	1	12	10	2	0	0.0
BOARD OF TEACHER REGISTRATION	0	3	0	0	3	3	0	0	0.0
QUEENSLAND STUDIES AUTHORITY	0	12	0	1	11	11	0	1	9.1
UNIVERSITY OF QUEENSLAND	3	30	0	1	32	23	9	2	8.7
CENTRAL QUEENSLAND UNIVERSITY	0	7	0	0	7	6	1	1	16.7
GRIFFITH UNIVERSITY	3	10	0	0	13	12	1	2	16.7
JAMES COOK UNIVERSITY	0	1	0	1	0	0	0	0	0.0
QUEENSLAND UNIVERSITY OF TECHNOLOGY	1	7	0	1	7	7	0	2	28.6
UNIVERSITY OF THE SUNSHINE COAST	1	5	0	1	5	4	1	0	0.0
UNIVERSITY OF SOUTHERN QUEENSLAND	0	9	0	2	7	6	1	2	33.3
NON-STATE SCHOOL ACCREDITATION BOARD	0	1	0	1	0	0	0	0	0.0
TOTAL	34	317	4	36	311	255	56	30	11.8

PORTFOLIO/AGENCY	On Hand 1st July	Received	ed Dispatched On Trnfr	Withdrawn	Total	Finalised 30th June	On Hand 30th June	Internal Reviews		
	B/Fwd					Sour Sune	C/Fwd	Received	% of Applics	
EMERGENCY SERVICES										
DEPT OF EMERGENCY SERVICES	44	415	1	27	431	388	43	8	2.1	
TOTAL	44	415	1	27	431	388	43	8	2.1	
EMPLOYMENT AND TRAINING										
DEPT OF EMPLOYMENT AND TRAINING	5	59	4	5	55	50	5	2	4.0	
TOTAL	5	59	4	5	55	50	5	2	4.0	
ENVIRONMENT										
ENVIRONMENTAL PROTECTION AGENCY	9	116	2	26	97	77	20	9	11.7	
TOTAL	9	116	2	26	97	77	20	9	11.7	
HEALTH										
MINISTER FOR HEALTH	0	1	0	0	1	1	0	0	0.0	
CORPORATE OFFICE	13	109	30	0 16	76	59	0 17	28	0.0 47.5	
BAYSIDE HSD	1	7	0	10	70	59 7	0	20	14.3	
BOWEN HSD	0	7 1	0	0	, 1	1	0	0	0.0	
BUNBABERG HSD	3	37	0	6	34	33	1	1	3.0	
CAIRNS HSD	0	16	0	1	15	11	4	0	0.0	
CENTRAL HIGHLANDS HSD	0	2	0	0	2	2	0	0	0.0	
CENTRAL WEST HSD	0	6	0	0	6	4	2	0	0.0	
CHARLEVILLE HSD	0	2	1	0	1	1	0	1	100.0	
CHARTERS TOWERS HSD	0	1	0	0	1	0	1	0	0.0	
FRASER COAST HSD	1	47	0	10	38	33	5	1	3.0	
GLADSTONE HSD	0	11	0	1	10	7	3	0	0.0	
GOLD COAST HSD	29	97	0	7	119	112	7	1	0.9	
GYMPIE HSD	0	2	0	0	2	2	0	0	0.0	
INNISFAIL HSD	0	3	0	1	2	1	1	0	0.0	
LOGAN-BEAUDESERT HSD	1	39	0	12	28	28	0	0	0.0	
MACKAY HSD	2	18	3	4	13	11	2	2	18.2	
MOUNT ISA HSD	0	25	0	3	22	20	2	0	0.0	
NORTHERN DOWNS HSD	0	9	0	1	8	8	0	0	0.0	

PORTFOLIO/AGENCY	On Hand 1st July	Received	Dispatched On Trnfr	Withdrawn	Total	Finalised 30th June	On Hand 30th June	Internal Reviews	
	B/Fwd						C/Fwd	Received	% of Applics
PRINCE CHARLES HSD	11	213	0	1	223	223	0	6	2.7
PRINCESS ALEXANDRA HOSPITAL HSD	30	253	1	13	269	212	57	5	2.4
QE11 HOSPITAL HSD	1	27	0	1	27	25	2	1	4.0
REDCLIFFE-CABOOLTURE HSD	1	57	0	3	55	50	5	0	0.0
ROCKHAMPTON HSD	7	85	3	9	80	72	8	2	2.8
ROYAL BRISBANE & WOMEN'S HOSPITAL HSD**	85	363	1	16	431	391	40	0	0
ROYAL CHILDREN'S HOSPITAL HSD	9	76	0	4	81	57	24	0	0.0
SOUTH BURNETT HSD	0	16	0	0	16	15	1	3	20.0
SOUTHERN DOWNS HSD	0	6	0	0	6	6	0	0	0.0
SUNSHINE COAST HSD	4	29	0	0	33	33	0	0	0.0
TABLELANDS HSD	0	4	0	0	4	4	0	0	0.0
TOOWOOMBA HSD	12	111	0	4	119	106	13	6	5.7
TORRES STRAIT & NORTHERN PENINSULA HSD	0	1	0	0	1	1	0	0	0.0
TOWNSVILLE HSD	0	73	2	19	52	42	10	3	7.1
WEST MORETON HSD	13	234	5	12	230	192	38	5	2.6
HLTH PRACTITIONER REGISTRATION BOARDS	15	45	1	11	48	40	8	5	12.5
HEALTH RIGHTS COMMISSION	0	36	0	1	35	28	7	0	0.0
QUEENSLAND NURSING COUNCIL	0	3	0	0	3	2	1	0	0.0
TOTAL	238	2,065	47	157	2,099	1,840	259	71	3.9
INDUSTRIAL RELATIONS									
OFFICE FOR THE MINISTER OF INDUSTRIAL REL	0	3	0	0	3	3	0	1	33.3
DEPT OF INDUSTRIAL RELATIONS	45	983	7	29	992	869	123	7	0.8
WORKCOVER QUEENSLAND	94	671	1	35	729	680	49	2	0.3
INDUSTRIAL REGISTRY	2	1	0	0	3	3	0	0	0.0
QCOMP	0	66	0	0	66	66	0	1	1.5
TOTAL	141	1,724	8	64	1,793	1,621	172	11	0.7
INNOVATION AND INFORMATION ECOMON	Y								
INNOVATION AND INFORMATION ECOMONY	8	23	2	3	26	19	7	0	0.0
TOTAL	8	23	2	3	26	19	7	0	0.0
	0	23	_	3	20	13		0	0.0

		•	with hill returns have						
PORTFOLIO/AGENCY	On Hand	Received	Dispatched	Withdrawn	Total	Finalised	On Hand	Interna	al Reviews
	1st July		On Trnfr			30th June	30th June		
	B/Fwd						C/Fwd	Received	% of Applics
JUSTICE AND ATTORNEY GENERAL									
DEPT OF JUSTICE AND ATTORNEY GENERAL	74	322	8	42	346	296	50	6	2.0
PUBLIC TRUSTEE OF QUEENSLAND	1	22	0	1	22	21	1	2	9.5
LEGAL AID QUEENSLAND	8	93	0	6	95	89	6	4	4.5
ANTI-DISCRIMINATION COMMISSION QLD	0	1	0	0	1	1	0	0	0.0
ELECTORAL COMMISSION QUEENSLAND	0	1	0	0	1	1	0	0	0.0
TOTAL	83	439	8	49	465	408	57	12	2.9
LOCAL GOVT & PLANNING SPORTS AND I	RECREA	ΓΙΟΝ							
LOCAL GOVT & PLANNING, SPORTS & REC	2	18	2	0	18	15	3	0	0.0
TOTAL	2	18	2	0	18	15	3	0	0.0
NATURAL RESOURCES, MINES AND ENER	GY								
MIN. NATURAL RESOURCES, MINES & ENERGY	0	2	0	0	2	2	0	1	50.0
DEPT NATURAL RESOURCES, MINES & ENERGY	30	257	1	40	246	217	29	15	6.9
DARLINGS DOWNS-MORETON RABBIT BOARD	0	1	0	0	1	1	0	0	0.0
VALUERS REGISTRATION BOARD OF QLD	0	2	0	0	2	0	2	0	0.0
ENERGEX LIMITED	4	175	0	0	179	175	4	3	1.7
QLD ELECTRICITY TRANSMISSION CORP	0	1	0	1	0	0	0	0	0.0
ERGON ENERGY CORPORATION LIMITED	1	19	0	0	20	17	3	2	11.8
TOTAL	35	457	1	41	450	412	38	21	5.1
POLICE									
QUEENSLAND POLICE SERVICE	162	0.007	4	204	0 4 5 4	0.040	4.4.4	F 4	2.5
TOTAL	162 162	2,387	1	394	2,154	2,013	141 141	51 51	2.5 2.5
IOTAL	162	2,387	1	394	2,154	2,013	141	51	2.0
PREMIER AND CABINET									
OFFICE OF THE PREMIER	0	20	0	2	18	16	2	5	31.3
DEPT OF THE PREMIER & CABINET	7	52	0	6	53	49	4	5	10.2
COMMISSION FOR CHILDREN & YOUNG PEOPLE	0	8	0	1	7	5	2	1	20.0
QUEENSLAND OMBUDSMAN	4	33	0	1	, 36	22	14	1	4.5
	г	00	Ŭ	•	00		IТ		

PORTFOLIO/AGENCY	On Hand 1st July	Received	ed Dispatched On Trnfr	l Withdrawn	Total	Finalised 30th June	On Hand 30th June	Internal Reviews		
	B/Fwd						C/Fwd	Received	% of Applics	
QUEENSLAND AUDIT OFFICE	0	1	0	0	1	1	0	1	100.0	
OFFICE OF PUBLIC SERVICE, MERIT & EQUITY	0	2	0	0	2	2	0	1	50.0	
TOTAL	11	116	0	10	117	95	22	14	14.7	
PRIMARY INDUSTRIES & FISHERIES										
DEPT OF PRIMARY INDUSTRIES & FISHERIES	6	94	4	9	87	70	17	1	1.4	
TOTAL	6	94	4	9	87	70	17	1	1.4	
PUBLIC WORKS										
DEPT OF PUBLIC WORKS	6	31	0	3	34	25	9	3	12.0	
DEPT OF HOUSING AND RACING	12	64	0	3	34 73	23 73	9	13	17.8	
BOARD OF PROFESSIONAL ENGINEERS	1	3	0	0	4	4	0	1	25.0	
BUILDING SERVICES AUTHORITY	13	141	0	18	136	107	29	3	2.8	
TOTAL	32	239	0	24	247	209	38	20	9.6	
	52	233	•	27	271	203	50	20	5.0	
STATE DEVELOPMENT										
DEPT OF STATE DEVELOPMENT	3	31	1	7	26	20	6	4	20.0	
TOTAL	3	31	1	7	26	20	6	4	20.0	
TOURISM FAIR TRADE AND WINE INDUST		OPMENT								
DTFTWID	15	116	4	14	113	109	4	10	9.2	
TOURISM QUEENSLAND	0	1	0	0	1	1	0	0	0.0	
TOTAL	15	117	4	14	114	110	4	10	9.1	
							-		-	
QUEENSLAND TRANSPORT										
OFFICE OF THE MINISTER	0	4	0	1	3	3	0	0	0.0	
QUEENSLAND TRANSPORT	43	369	7	82	323	300	23	7	2.3	
TOWNSVILLE PORT AUTHORITY	0	3	0	0	3	3	0	0	0.0	
MAIN ROADS	10	95	1	24	80	74	6	4	5.4	
PORT OF BRISBANE CORPORATION	1	0	0	0	1	1	0	1	100.0	
QUEENSLAND RAIL	9	132	0	13	128	114	14	5	4.4	
TOTAL	63	603	8	120	538	495	43	17	3.4	

Those agencies with nil returns have not been included

PORTFOLIO/AGENCY	On Hand	Received	Dispatched	Withdrawn	Total	Finalised 30th June	On Hand 30th June	Internal Reviews	
	1st July B/Fwd		On Trnfr			30th June	C/Fwd	Received	% of Applics
TREASURY									
TREASURER	2	6	0	0	8	7	1	1	14.3
TREASURY DEPARTMENT	9	55	0	6	58	46	12	8	17.4
BD TRUSTEES GOVT OFFICERS SUPER	0	3	0	0	3	3	0	1	33.3
BD TRUSTEES STATE PUBLIC SECTOR SUPER	0	2	0	0	2	2	0	0	0.0
INSURANCE COMMISSIONER	0	3	0	0	3	3	0	2	66.7
GOLDEN CASKET LOTTERY CORPORATION	1	2	0	0	3	3	0	1	33.3
THE REGISTRAR - CO-OP HOUSING SOCIETIES	0	1	0	0	1	1	0	0	0.0
TOTAL	12	72	0	6	78	65	13	13	20.0
GRAND TOTAL	1,204	11,029	97	1,300	10,836	9,483	1,353	320	3.4

** ROYAL BRISBANE AND ROYAL WOMEN'S HOSPITAL HSD FIGURES ARE COMBINED FROM LAST YEAR

Appendix 1.2 Number of Access Applications (Local Government) Those agencies with nil returns have not been included

PORTFOLIO/AGENCY	On Hand	Received	Dispatched	Withdrawn	Total	Finalised	On Hand	Internal	Reviews
	1 July B/Fwd		On Trnfr			30 June	30 June C/Fwd	Received	% of Applics
ATHERTON SHIRE COUNCIL	0	7	0	1	6	6	0	0	0.0
BALONNE SHIRE COUNCIL	0	3	0	0	3	3	0	0	0.0
BANANA SHIRE COUNCIL	1	1	0	0	2	2	0	0	0.0
BEAUDESERT SHIRE COUNCIL	3	19	0	2	20	2	18	2	100.0
BOONAH SHIRE COUNCIL	0	1	0	1	0	0	0	0	0.0
BOORINGA SHIRE COUNCIL	0	1	0	0	1	1	0	0	0.0
BOWEN SHIRE COUNCIL	0	2	0	0	2	2	0	0	0.0
BRISBANE CITY COUNCIL	36	363	0	55	344	319	25	9	2.8
BROADSOUND SHIRE COUNCIL	0	1	0	0	1	0	1	0	0.0
BUNDABERG SHIRE COUNCIL	0	1	0	0	1	1	0	0	0.0
BURDEKIN SHIRE COUNCIL	1	2	0	0	3	3	0	1	33.3
CABOOLTURE SHIRE COUNCIL	2	19	0	3	18	16	2	1	6.3
CAIRNS CITY COUNCIL	0	41	0	6	35	34	1	3	8.8
CALOUNDRA CITY COUNCIL	3	25	0	2	26	24	2	0	0.0
CAMBOOYA SHIRE COUNCIL	1	4	0	0	5	5	0	0	0.0
CARPENTARIA SHIRE COUNCIL	0	1	0	0	1	1	0	0	0.0
CHINCHILLA SHIRE COUNCIL	0	2	0	0	2	2	0	0	0.0
CLIFTON SHIRE COUNCIL	0	3	0	0	3	3	0	0	0.0
CLONCURRY SHIRE COUNCIL	0	1	0	0	1	1	0	0	0.0
COOK SHIRE COUNCIL	0	2	0	0	2	2	0	0	0.0
COOLOOLA SHIRE COUNCIL	0	6	0	1	5	4	1	1	25.0
CROWNS NEST SHIRE COUNCIL	1	1	0	0	2	2	0	0	0.0
DALBY TOWN COUNCIL	0	2	0	1	1	1	0	0	0.0
DOUGLAS SHIRE COUNCIL	0	14	0	1	13	12	1	0	0.0
EACHAM SHIRE COUNCIL	0	1	0	0	1	1	0	0	0.0
ESK SHIRE COUNCIL	0	2	0	0	2	2	0	1	50.0
ETHERIDGE SHIRE COUNCIL	0	1	0	1	0	0	0	0	0.0
FITZROY SHIRE COUNCIL	0	2	0	0	2	2	0	1	50.0
GATTON SHIRE COUNCIL	2	4	0	0	6	3	3	0	0.0
GLADSTONE SHIRE COUNCIL	2	5	0	0	7	7	0	0	0.0
GOLD COAST CITY COUNCIL	37	289	0	10	316	283	33	15	5.3
GOONDIWINDI TOWN COUNCIL	0	1	0	0	1	1	0	0	0.0
HERBERTON SHIRE COUNCIL	0	1	0	0	1	0	1	0	0.0

Appendix 1.2 Number of Access Applications (Local Government) Those agencies with nil returns have not been included

PORTFOLIO/AGENCY	On Hand	Received	Dispatched	Withdrawn	Total	Finalised	On Hand	Internal	Reviews
	1st July		On Trnfr			30th June	30th June		
	B/Fwd						C/Fwd	Received	% of Applics
HERVEY BAY SHIRE COUNCIL	3	25	0	3	25	23	2	2	8.7
INGLEWOOD SHIRE COUNCIL	0	1	0	0	1	1	0	0	0.0
IPSWICH CITY COUNCIL	2	47	1	18	30	27	3	0	0.0
ISIS SHIRE COUNCIL	0	2	0	0	2	2	0	0	0.0
JONDARYAN SHIRE COUNCIL	0	1	0	0	1	1	0	0	0.0
KILKIVAN SHIRE COUNCIL	0	2	0	0	2	2	0	0	0.0
KINGAROY SHIRE COUNCIL	0	1	0	0	1	1	0	0	0.0
LAIDLEY SHIRE COUNCIL	0	5	0	0	5	4	1	0	0.0
LIVINGSTONE SHIRE COUNCIL	2	6	0	0	8	8	0	0	0.0
LOGAN CITY COUNCIL	3	67	0	15	55	51	4	1	2.0
LONGREACH SHIRE COUNCIL	0	2	0	0	2	1	1	0	0.0
MACKAY CITY COUNCIL	1	12	0	3	10	9	1	0	0.0
MAREEBA SHIRE COUNCIL	0	5	0	0	5	5	0	0	0.0
MAROOCHY SHIRE COUNCIL	3	45	0	5	43	39	4	0	0.0
MARYBOROUGH CITY COUNCIL	2	7	0	1	8	8	0	0	0.0
MIRANI SHIRE COUNCIL	1	1	0	0	2	2	0	0	0.0
MIRIAM VALE SHIRE COUNCIL	0	1	0	0	1	1	0	0	0.0
MOUNT ISA CITY COUNCIL	1	7	0	0	8	8	0	1	12.5
MURWEH SHIRE COUNCIL	0	2	0	0	2	1	1	1	100.0
NOOSA SHIRE COUNCIL	7	13	0	4	16	9	7	1	11.1
PAROO SHIRE COUNCIL	0	3	0	0	3	3	0	0	0.0
PINE RIVERS SHIRE COUNCIL	3	47	0	3	47	44	3	2	4.5
PITTSWORTH SHIRE COUNCIL	1	0	0	0	1	1	0	0	0.0
REDCLIFFE CITY COUNCIL	2	8	0	1	9	8	1	0	0.0
REDLAND SHIRE COUNCIL	27	33	0	7	53	35	18	5	14.3
ROCKHAMPTON CITY COUNCIL	0	10	0	1	9	4	5	0	0.0
ROSALIE SHIRE COUNCIL	0	1	0	0	1	0	1	0	0.0
TIARA SHIRE COUNCIL	0	1	0	0	1	1	0	0	0.0
THURINGOWA CITY COUNCIL	1	6	0	1	6	6	0	0	0.0
TOOWOOMBA CITY COUNCIL	1	33	0	5	29	26	3	0	0.0
TOWNSVILLE CITY COUNCIL	1	21	0	0	22	22	0	0	0.0
WARWICK SHIRE COUNCIL	0	5	0	0	5	4	1	0	0.0
WHITSUNDAY SHIRE COUNCIL	2	11	0	3	10	10	0	1	10.0
GRAND TOTAL	152	1,259	1	154	1,256	1,112	144	48	4.32

Appendix 1.3 Number of Amendment Applications (State Government)

PORTFOLIO/AGENCY	On Hand 1 July B/Fwd	Received	Total	Finalised 30 June	On Hand 30 June C/Fwd	Documents Altered	Documents Notated	Documents Alt/Noted	Amendment Refused
COMMUNITIES									
DEPARTMENT OF COMMUNITIES	1	2	3	2	1	2	0	0	0
TOTAL	1	2	3	2	1	2	0	0	0
CORRECTIVE SERVICES									
DEPARTMENT OF CORRECTIVE SERVICES	5	5	10	4	6	2	0	0	2
TOTAL	5	5	10	4	6	2	0	0	2
EDUCATION AND THE ARTS									
DEPARTMENT OF EDUCATION	0	2	2	2	0	0	2	0	0
TOTAL	0	2	2	2	0	0	2	0	0
HEALTH							_	_	
CORPORATE OFFICE	0	21	21	20	1	1	0	0	20
GLADSTONE HSD	0	1	1	1	0	0	0	0	0
PRINCESS ALEXANDRA HSD	0	2	2	2	0	0	0	0	2
TOOWOOMBA HSD	0	1	1	0	1	0	0	0	0
ROCKHAMPTON HSD	0	1	1	1	0	0	0	0	1
SUNSHINE COAST HSD	0	1	1	1	0	0	0	0	1
SOUTH BURNETT HSD	0	3	3	3	0	0	0	0	6
HEALTH PRACTITIONER REGISTRATION BOARDS	0	1	1	1	0	0	0	0	0
TOTAL	0	31	31	29	2	1	0	0	30
HOUSING									
DEPARTMENT OF HOUSING AND RACING	1	0	1	1	0	0	20	0	0
BUILDING SERVICES AUTHORITY	0	0	0	0	0	0	0	0	0
TOTAL	1	0	1	1	0	0	20	0	0
INDUSTRIAL RELATIONS									
WORKCOVER QUEENSLAND	0	2	2	2	0	0	0	0	0
TOTAL	0	2	2	2	0	0	0	0	0

Appendix 1.3 Number of Amendment Applications (State Government)

PORTFOLIO/AGENCY	On Hand 1 July B/Fwd	Received	Total	Finalised 30 June C/Fwd	On Hand	Documents Altered	Documents Notated	Documents Alt/Noted	Amendment Refused
JUSTICE AND ATTORNEY GENERAL									
PUBLIC TRUST OFFICE	1	22	23	22	1	0	0	0	0
TOTAL	1	22	23	22	1	0	0	0	0
NATURAL RESOURCES MINES & ENERGY									
DEPARTMENT OF NATURAL RESOURCES, MINES AND ENERGY	1	0	1	1	0	0	0	0	1
TOTAL	1	0	1	1	0	0	0	0	1
POLICE QUEENSLAND POLICE SERVICE	0	1	1	1	0	0	0	0	2
TOTAL	0	1	1	1	0	0	0	0	2
PREMIER AND CABINET QUEENSLAND OMBUDSMAN TOTAL	0	1	1	1	0	1	0	0 0	0
TOTAL	U				U	•	0	U	U
PRIMARY INDUSTRIES & FISHERIES DEPARTMENT OF PRIMARY INDUSTRIES & FISHERIES	0	1	1	1	0	0	0	0	1
TOTAL	0	1	1	1	0	0	0	0	1
	-		-	-	-	•	-		
GRAND TOTAL	9	67	76	66	10	6	22	0	36

Appendix 1.4 Number of Amendment Applications (Local Government) Those agencies with nil returns have not been included

PORTFOLIO/AGENCY	On Hand 1 July B/Fwd	Received	Total	Finalised 30 June	On Hand 30 June C/Fwd	Documents Altered	Documents Notated	Documents Alt/Noted	Amendment Refused
LOCAL GOVERNMENT AGENCIES									
LOGAN CITY COUNCIL	1	0	1	1	0	0	1	0	0
MIRIAM VALE SHIRE COUNCIL	0	1	1	1	0	0	0	0	0
ROCKHAMPTON CITY COUNCIL	0	1	1	1	0	0	1	1	0
GRAND TOTAL	1	2	3	3	0	0	2	1	0

Portfolio/Agency	Perso	onal	Non-Pe	rsonal	Total
	Number	%	Number	%	Number
COMMUNITIES					
DEPARTMENT OF COMMUNITIES	478	91.0	47	9.0	525
TOTAL	478	91.0 91.0	47	9.0	525 525
TOTAL	10	51.0		0.0	020
CORRECTIVE SERVICES					
DEPARTMENT OF CORRECTIVE SERVICES	1,045	92.7	82	7.3	1,127
TOTAL	1,045	92.7	82	7.3	1,127
	,				
CRIME AND MISCONDUCT COMMISSION					
CRIME AND MISCONDUCT COMMISSION	38	67.9	18	32.1	56
TOTAL	38	67.9	18	32.1	56
DATSIP & DISABILITY SERVICES					
DEPT OF ABORIGINAL & TORRES STRAIT ISLANDER POLICY	2	33.3	4	66.7	6
DISABILITY SERVICES	12	52.2	11	47.8	23
TOTAL	14	48.3	15	51.7	29
EDUCATION AND THE ARTS					
DEPARTMENT OF EDUCATION	142	64.8	77	35.2	219
ARTS QUEENSLAND	1	8.3	11	91.7	12
BOARD OF TEACHER REGISTRATION	3	100.0	0	0.0	3
QUEENSLAND STUDIES AUTHORITY	11	91.7	1	8.3	12
	28	93.3	2	6.7	30
CENTRAL QUEENSLAND UNIVERSITY	6	85.7	1	14.3	7
	9	90.0	1	10.0	10
	0	0.0	1	100.0	1
QUEENSLAND UNIVERSITY OF TECHNOLOGY	4	57.1	3	42.9	7
UNIVERSITY OF THE SUNSHINE COAST UNIVERSITY OF SOUTHERN QUEENSLAND	2 6	33.3 66.7	4 3	66.7 33.3	6
NON-STATE SCHOOL ACCREDITATION BOARD	0	100.0	3	33.3 0.0	9
TOTAL	213	67.2	104	32.8	317
IVIAL	213	07.2	104	52.0	317

Portfolio/Agency	Perso	onal	Non-Pe	Total	
	Number	%	Number	%	Number
EMERGENCY SERVICES					
DEPARTMENT OF EMERGENCY SERVICES	184	44.3	231	55.7	415
TOTAL	184	44.3	231	55.7	415
EMPLOYMENT AND TRAINING					
DEPARTMENT OF EMPLOYMENT AND TRAINING	38	64.4	21	35.6	59
TOTAL	38	64.4	21	35.6	59
ENVIRONMENT					
ENVIRONMENTAL PROTECTION AGENCY	5	4.3	111	95.7	116
TOTAL	5	4.3	111	95.7	116
	-				
HEALTH					
MINISTER FOR HEALTH	0	0.0	1	100.0	1
CORPORATE OFFICE	38	34.9	71	65.1	109
BAYSIDE HSD	2	28.6	5	71.4	7
BOWEN HSD	0	0.0	1	100.0	1
BUNDABERG HSD	24	64.9	13	35.1	37
CAIRNS HSD	6	37.5	10	62.5	16
CENTRAL HIGHLANDS HSD	0	0.0	2	100.0	2
CENTRAL WEST HSD	3	50.0	3	50.0	6
CHARLEVILLE HSD	0	0.0	2	100.0	2
CHARTERS TOWERS HSD	0	0.0	1	100.0	1
FRASER COAST HSD	32	68.1	15	31.9	47
GLADSTONE HSD	10	90.9	1	9.1	11
GOLD COAST HSD	64	66.0	33	34.0	97
GYMPIE HSD	2	100.0	0	0.0	2
INNISFAIL HSD	1	33.3	2	66.7	3
LOGAN-BEAUDESERT HSD	26	66.7	13	33.3	39
MACKAY HSD	10	55.6	8	44.4	18
MOUNT ISA HSD	3	12.0	22	88.0	25
NORTHERN DOWNS HSD	2	22.2	7	77.8	9
PRINCE CHARLES HOSPITAL HSD	199	93.4	14	6.6	213

Portfolio/Agency	Perso		Non-Pe	rsonal	Total	
	Number	%	Number	%	Number	
PRINCESS ALEXANDRA HOSPITAL HSD	130	51.4	123	48.6	253	
QE11 HOSPITAL HSD	19	70.4	8	29.6	27	
REDCLIFFE-CABOOLTURE HSD	13	22.8	44	77.2	57	
ROCKHAMPTON HSD	68	80.0	17	20.0	85	
ROYAL BRISBANE & WOMENS HSD	237	65.3	126	34.7	363	
ROYAL CHILDRENS HOSPITAL HSD	25	32.9	51	67.1	76	
SOUTH BURNETT HSD	5	31.3	11	68.8	16	
SOUTHERN DOWNS HSD	3	50.0	3	50.0	6	
SUNSHINE COAST HSD	18	62.1	11	37.9	29	
TABLELANDS HSD	1	25.0	3	75.0	4	
TOOWOOMBA HSD	77	69.4	34	30.6	111	
TORRES STRAIT & NORTHERN PENINSULA HSD	0	0.0	1	100.0	1	
TOWNSVILLE HSD	27	37.0	46	63.0	73	
WEST MORETON HSD	159	67.9	75	32.1	234	
HEALTH PRACTITIONER REGISTRATION BOARDS	27	60.0	18	40.0	45	
HEALTH RIGHTS COMMISSION	30	83.3	6	16.7	36	
QUEENSLAND NURSING COUNCIL	0	0.0	3	100.0	3	
TOTAL	1,261	61.1	804	38.9	2,065	
INDUSTRIAL RELATIONS						
OFFICE FOR THE MINISTER OF INDUSTRIAL RELATIONS	0	0.0	3	100.0	3	
DEPARTMENT OF INDUSTRIAL RELATIONS	314	31.9	669	68.1	983	
WORKCOVER QUEENSLAND	6	0.9	665	99.1	671	
INDUSTRIAL REGISTRY	0	0.0	1	100.0	1	
QCOMP	0	0.0	66	100.0	66	
TOTAL	320	18.6	1,404	81.4	1,724	
INNOVATION AND INFORMATION ECONOMY						
INNOVATION AND INFORMATION ECONOMY	4	17.4	19	82.6	23	
TOTAL	4	17.4	19	82.6	23	
JUSTICE AND ATTORNEY-GENERAL						
DEPARTMENT OF JUSTICE AND ATTORNEY-GENERAL	145	45.0	177	55.0	322	

Portfolio/Agency	Perso		Non-Pe	rsonal	Total	
	Number	%	Number	%	Number	
PUBLIC TRUST OFFICE	1	4.5	21	95.5	22	
LEGAL AID QUEENSLAND	90	96.8	3	3.2	93	
ANTI-DISCRIMINATION COMMISSION QUEENSLAND	1	100.0	0	0.0	1	
ELECTORAL COMMISSION QUEENSLAND	0	0.0	1	100.0	1	
TOTAL	237	54.0	202	46.0	439	
LOCAL GOVERNMENT AND PLANNING, SPORTS AND RE	CREATION					
LOCAL GOVE & PLAN, SPORTS & RECREATION	2	11.1	16	88.9	18	
TOTAL	2	11.1	16	88.9	18	
NATURAL RESOURCSE, MINES AND ENERGY						
MINISTER OF NATURAL RESOURCES, MINES AND ENERGY	0	0.0	2	100.0	2	
DEPARTMENT OF NATURAL RESOURCES, MINES AND ENERGY	23	8.9	234	91.1	257	
DARLING DOWNS-MORETON RABBIT BOARD	0	0.0	1	100.0	1	
VALUERS REGISTRATION BOARD OF QLD	0	0.0	2	100.0	2	
ENERGEX LIMITED	5	2.9	170	97.1	175	
QLD ELECTRICITY TRANSMISSION CORP	0	0.0	1	100.0	1	
ERGON ENERGY CORPORATION LIMITED	5	26.3	14	73.7	19	
TOTAL	33	7.2	424	92.8	457	
POLICE						
QUEENSLAND POLICE SERVICE	829	34.7	1,558	65.3	2,387	
TOTAL	829	34.7	1,558	65.3	2,387	
PREMIER AND CABINET						
OFFICE OF THE PREMIER	2	10.0	18	90.0	20	
DEPARTMENT OF THE PREMIER	4	7.7	48	92.3	52	
COMMISSION FOR CHILDREN & YOUNG PEOPLE	7	87.5	1	12.5	8	
QUEENSLAND OMBUDSMAN	18	54.5	15	45.5	33	
QUEENSLAND AUDIT OFFICE	0	0.0	1	100.0	1	
OFFICE OF PUBLIC SERVICE, MERIT AND EQUITY	0	0.0	2	100.0	2	
TOTAL	31	26.7	85	73.3	116	

Portfolio/Agency	Perso	onal	Non-Pe	Total	
	Number	%	Number	%	Numbe
PRIMARY INDUSTRIES & FISHERIES					
DEPARTMENT OF PRIMARY INDUSTRIES & FISHERIES	6	6.4	88	93.6	94
OTAL	6	6.4	88	93.6	94
PUBLIC WORKS					
DEPARTMENT OF PUBLIC WORKS	4	12.9	27	87.1	31
BOARD OF PROFESSIONAL ENGINEERS	0	0.0	3	100.0	3
DEPARTMENT OF HOUSING AND RACING	56	87.5	8	12.5	64
BUILDING SERVICES AUTHORITY	99	70.2	42	29.8	141
OTAL	159	66.5	80	33.5	239
	_				
DEPARTMENT OF STATE DEVELOPMENT	7 7	22.6	24	77.4	31
OTAL	1	22.6	24	77.4	31
OURISM FAIR TRADE AND WINE INDUSTRY DEVELO	PMENT				
OURISM FAIR TRADE AND WINE INDUSTRY DEVELO		10.3	104	89.7	116
DTFTWID	12	10.3 0.0	104 1	89.7 100 0	116 1
		10.3 0.0 10.3	104 1 105	89.7 100.0 89.7	116 1 117
DTFTWID TOURISM QUEENSLAND TOTAL	12 0	0.0	1	100.0	1
DTFTWID TOURISM QUEENSLAND TOTAL	12 0 12	0.0 10.3	1 105	100.0 89.7	1 117
DTFTWID TOURISM QUEENSLAND TOTAL QUEENSLAND TRANSPORT OFFICE OF THE MINISTER	12 0 12 0	0.0 10.3 0.0	1 105 4	100.0 89.7 100.0	1 117 4
DTFTWID TOURISM QUEENSLAND TOTAL QUEENSLAND TRANSPORT OFFICE OF THE MINISTER QUEENSLAND TRANSPORT	12 0 12 0 21	0.0 10.3 0.0 5.7	1 105 4 348	100.0 89.7 100.0 94.3	1 117 4 369
DTFTWID TOURISM QUEENSLAND TOTAL QUEENSLAND TRANSPORT OFFICE OF THE MINISTER QUEENSLAND TRANSPORT TOWNSVILLE PORT AUTHORITY	12 0 12 0 21 2	0.0 10.3 0.0 5.7 66.7	1 105 4 348 1	100.0 89.7 100.0 94.3 33.3	1 117 4 369 3
DTFTWID TOURISM QUEENSLAND TOTAL OFFICE OF THE MINISTER QUEENSLAND TRANSPORT TOWNSVILLE PORT AUTHORITY MAIN ROADS	12 0 12 0 21 2 22	0.0 10.3 0.0 5.7 66.7 23.2	1 105 4 348 1 73	100.0 89.7 100.0 94.3 33.3 76.8	1 117 4 369 3 95
DTFTWID TOURISM QUEENSLAND TOTAL COTAL OFFICE OF THE MINISTER QUEENSLAND TRANSPORT TOWNSVILLE PORT AUTHORITY MAIN ROADS QUEENSLAND RAIL	12 0 12 0 21 2 22 67	0.0 10.3 0.0 5.7 66.7 23.2 50.8	1 105 4 348 1 73 65	100.0 89.7 100.0 94.3 33.3 76.8 49.2	1 117 4 369 3 95 132
DTFTWID TOURISM QUEENSLAND TOTAL COTAL OFFICE OF THE MINISTER QUEENSLAND TRANSPORT TOWNSVILLE PORT AUTHORITY MAIN ROADS QUEENSLAND RAIL TOTAL	12 0 12 0 21 2 22	0.0 10.3 0.0 5.7 66.7 23.2	1 105 4 348 1 73	100.0 89.7 100.0 94.3 33.3 76.8	1 117 4 369 3 95
DTFTWID TOURISM QUEENSLAND TOTAL COTAL OFFICE OF THE MINISTER QUEENSLAND TRANSPORT TOWNSVILLE PORT AUTHORITY MAIN ROADS QUEENSLAND RAIL	12 0 12 0 21 2 22 67	0.0 10.3 0.0 5.7 66.7 23.2 50.8	1 105 4 348 1 73 65	100.0 89.7 100.0 94.3 33.3 76.8 49.2	1 117 4 369 3 95 132
DTFTWID TOURISM QUEENSLAND TOTAL COTAL OFFICE OF THE MINISTER QUEENSLAND TRANSPORT TOWNSVILLE PORT AUTHORITY MAIN ROADS QUEENSLAND RAIL TOTAL	12 0 12 0 21 2 22 67	0.0 10.3 0.0 5.7 66.7 23.2 50.8	1 105 4 348 1 73 65	100.0 89.7 100.0 94.3 33.3 76.8 49.2	1 117 4 369 3 95 132
DTFTWID TOURISM QUEENSLAND TOTAL COTAL OFFICE OF THE MINISTER QUEENSLAND TRANSPORT TOWNSVILLE PORT AUTHORITY MAIN ROADS QUEENSLAND RAIL TOTAL TREASURY	12 0 12 0 21 2 22 67 112	0.0 10.3 0.0 5.7 66.7 23.2 50.8 18.6	1 105 4 348 1 73 65 491	100.0 89.7 100.0 94.3 33.3 76.8 49.2 81.4	1 117 4 369 3 95 132 603
DTFTWID TOURISM QUEENSLAND TOTAL COTAL OFFICE OF THE MINISTER QUEENSLAND TRANSPORT TOWNSVILLE PORT AUTHORITY MAIN ROADS QUEENSLAND RAIL TOTAL TREASURY TREASURER	12 0 12 0 21 2 22 67 112 0	0.0 10.3 0.0 5.7 66.7 23.2 50.8 18.6 0.0	1 105 4 348 1 73 65 491 6	100.0 89.7 100.0 94.3 33.3 76.8 49.2 81.4 100.0	1 117 4 369 3 95 132 603

Portfolio/Agency	Perso	onal	Non-Pe	Non-Personal		
	Number	%	Number	%	Number	
INSURANCE COMMISSIONER	1	33.3	2	66.7	3	
GOLDEN CASKET LOTTERY CORPORATION	1	50.0	1	50.0	2	
THE REGISTRAR OF CO-OPERATIVE HOUSING SOCIETIES	0	0.0	1	100.0	1	
TOTAL	18	25.0	54	75.0	72	
GRAND TOTAL	5,046	45.8	5,983	54.2	11,029	

Appendix 1.6 Types of FOI Applications (Local Government)

PORTFOLIO/AGENCY	Pers	onal	Non-Pe	rsonal	Total
	Number	%	Number	%	Number
ATHERTON SHIRE COUNCIL	1	14.3	6	85.7	7
BANANA SHIRE COUNCIL	0	0.0	2	100.0	2
BEAUDESERT SHIRE COUNCIL	0	0.0	21	100.0	21
BOONAH SHIRE COUNCIL	0	0.0	1	100.0	1
BOORINGA SHIRE COUNCIL	0	0.0	1	100.0	1
BOWEN SHIRE COUNCIL	2	100.0	0	0.0	2
BRISBANE CITY COUNCIL	61	16.8	302	83.2	363
BROADSOUND SHIRE COUNCIL	0	0.0	1	100.0	1
BUNDABERG SHIRE COUNCIL	0	0.0	1	100.0	1
BURDEKIN SHIRE COUNCIL	0	0.0	2	100.0	2
CABOOLTURE SHIRE COUNCIL	0	0.0	19	100.0	19
CAIRNS CITY COUNCIL	9	22.0	32	78.0	41
CALOUNDRA CITY COUNCIL	1	4.0	24	96.0	25
CAMBOOYA SHIRE COUNCIL	0	0.0	4	100.0	4
CARPENTARIA SHIRE COUNCIL	1	100.0	0	0.0	1
CHINCHILLA SHIRE COUNCIL	0	0.0	2	100.0	2
CLIFTON SHIRE COUNCIL	0	0.0	3	100.0	3
CLONCURRY SHIRE COUNCIL	0	0.0	1	100.0	1
COOK SHIRE COUNCIL	0	0.0	2	100.0	2
COOLOOLA SHIRE COUNCIL	0	0.0	6	100.0	6
CROWNS NEST SHIRE COUNCIL	0	0.0	1	100.0	1
DALBY TOWN COUNCIL	0	0.0	2	100.0	2
DOUGLAS SHIRE COUNCIL	0	0.0	14	100.0	14
EACHAM SHIRE COUNCIL	0	0.0	1	100.0	1
ESK SHIRE COUNCIL	1	50.0	1	50.0	2
ETHERIDGE SHIRE COUNCIL	0	0.0	1	100.0	1
FITZROY SHIRE COUNCIL	0	0.0	2	100.0	2
GATTON SHIRE COUNCIL	0	0.0	4	100.0	4
GLADSTONECITY COUNCIL	0	0.0	5	100.0	5
GOLD COAST CITY COUNCIL	86	29.8	203	70.2	289
GOONDIWINDI TOWN COUNCIL	0	0.0	1	100.0	1
HERBERTON SHIRE COUNCIL	0	0.0	1	100.0	1
HERVEY BAY SHIRE COUNCIL	5	20.0	20	80.0	25
INGLEWOOD SHIRE COUNCIL	0	0.0	1	100.0	1

Appendix 1.6 Types of FOI Applications (Local Government)

PORTFOLIO/AGENCY	Pers	onal	Non-Pe	ersonal	Total
	Number	%	Number	%	Number
IPSWICH CITY COUNCIL	0	0.0	47	100.0	47
ISIS SHIRE COUNCIL	0	0.0	2	100.0	2
JONDARYAN SHIRE COUNCIL	0	0.0	1	100.0	1
KILKIVAN SHIRE COUNCIL	0	0.0	2	100.0	2
KINGAROY SHIRE COUNCIL	0	0.0	1	100.0	1
LAIDLEY SHIRE COUNCIL	1	20.0	4	80.0	5
LIVINGSTONE SHIRE COUNCIL	0	0.0	6	100.0	6
LOGAN CITY COUNCIL	9	13.4	58	86.6	67
MACKAY CITY COUNCIL	0	0.0	13	100.0	13
MAREEBA SHIRE COUNCIL	0	0.0	5	100.0	5
MAROOCHY SHIRE COUNCIL	0	0.0	45	100.0	45
MARYBOROUGH CITY COUNCIL	0	0.0	7	100.0	7
MIRANI SHIRE COUNCIL	0	0.0	1	100.0	1
MIRIAM VALE SHIRE COUNCIL	0	0.0	1	100.0	1
MOUNT ISA CITY COUNCIL	1	12.5	7	87.5	8
MURWEH SHIRE COUNCIL	0	0.0	2	100.0	2
NOOSA SHIRE COUNCIL	1	7.7	12	92.3	13
PAROO SHIRE COUNCIL	0	0.0	3	100.0	3
PINE RIVERS SHIRE COUNCIL	5	10.6	42	89.4	47
REDCLIFFE CITY COUNCIL	0	0.0	8	100.0	8
REDLAND SHIRE COUNCIL	0	0.0	33	100.0	33
ROCKHAMPTON CITY COUNCIL	0	0.0	10	100.0	10
ROSALIE SHIRE COUNCIL	0	0.0	1	100.0	1
TARA SHIRE COUNCIL	1	100.0	0	0.0	1
THURINGOWA CITY COUNCIL	2	33.3	4	66.7	6
TOOWOOMBA CITY COUNCIL	5	15.2	28	84.8	33
TOWNSVILLE CITY COUNCIL	0	0.0	22	100.0	22
WARWICK SHIRE COUNCIL	0	0.0	5	100.0	5
WHITSUNDAY SHIRE COUNCIL	0	0.0	10	100.0	10
GRAND TOTAL	192	15.3	1,067	84.7	1,259

PORTFOLIO/AGENCY Officer/Designation	Applic. Type Personal / Non Personal	No. of Docs considered	Access in Full	Access in Part	Access Refused	% of Docs held Released in Full or Part	Pro Invoked	visions No. of Times
COMMUNITIES DEPARTMENT OF COMMUNITIES								
CAZZULINO A, SENIOR FOI OFFICER	Ρ	17,819	15,847	1,649	323	98.2	22(b) 42(1)(a) 42(1)(b) 43(1) 44(1) 46(1)(b) 50(a)	6 10 180 6 1,733 55 21
	Ν	155	140	15	0	100.0	42(1)(b) 44(1)	2 13
CLARKE L, SENIOR FOI OFFICER	Ρ	27,857	16,853	5,766	5,238	81.2	22(a) 42(1)(a) 42(1)(b) 42(1)(e) 43(1) 44(1) 46(1)(a) 46(1)(b) 48(1) 50(a)	92 1 595 3 21 10,264 5 13 3 7
	Ν	7,405	6,183	429	793	89.3	42(1)(b) 43(1) 44(1) 45(1)(c) 50(c)(1)	18 32 1,021 131 20
DONOVAN H, PRINCIPAL FOI OFFICER	Ρ	33,593	26,955	5,567	1,071	96.8	21(a) 22(b) 42(1)(a)	3 113 21

PORTFOLIO/AGENCY Officer/Designation	Applic. Type Personal / Non Personal	No. of Docs considered	Access in Full	Access in Part	Access Refused	% of Docs held Released in Full or Part	Pro Invoked	visions No. of Times
		- 40	20	-		25.0	42(1)(b) 42(1)(e) 42(1)(h) 43(1) 44(1) 46(1)(b) 50(a)	735 27 1 272 5,533 27 140
	Ν	512	80	51	381	25.6	36(1)(a) 42(1)(b) 44(1) 46(1)(b) 48(1)	380 2 46 3 1
KHAN S, SENIOR FOI OFFICER	Ρ	16,286	10,922	3,464	1,900	88.3	22(b) 35(1) 42(1)(b) 42(1)(g) 43(1) 44(1)	26 2 354 4 17 5,155
SPREADBOROUGH J, SNR FOI OFFICER	Ρ	10,158	5,841	3,677	640	93.7	22(b) 35(1) 42(1)(a) 42(1)(b) 42(1)(e) 42(1)(h) 43(1) 44(1) 46(1)(b) 50(a)	3 7 4 406 11 1 19 3,823 21 22
TURNER D, SENIOR FOI OFFICER	Ρ	10,224	6,891	3,113	220	97.8	42(1)(b) 43(1) 44(1)	114 6 3,270

PORTFOLIO/AGENCY Officer/Designation	Applic. Type Personal / Non Personal	No. of Docs considered	Access in Full	Access in Part	Access Refused	% of Docs held Released in Full or Part	Pro Invoked	visions No. of Times
MCVEIGH J, PRINCIPAL FOI OFFICER	Ρ	25,019	18,246	5,808	965	96.1	21(a) 35(1) 42(1)(a) 42(1)(b) 42(1)(e) 42(1)(h) 43(1) 44(1) 46(1)(b) 50(a)	3 7 4 177 11 1 19 2,560 21 22
	Ν	1,842	1,644	75	123	93.3	44(1) 48(1)	98 100
STOREY T, MANAGER FOI	Р	1,543	1,271	233	39	97.5	21(a) 42(1)(a) 42(1)(b) 44(1)	1 13 42 224
	Ν	762	292	415	55	92.8	44(1) 48(1) 50(b)(ii)	415 52 3
THORNTON P, SNR FOI OFFICER	Ρ	17,721	13,751	2,969	1,001	94.4	$\begin{array}{c} 36(1)(n) \\ 22(b) \\ 36(1)(a) \\ 42(1)(a) \\ 42(1)(b) \\ 42(1)(e) \\ 43(1) \\ 44(1) \\ 46(1)(b) \\ 50(a) \end{array}$	19 1 185 287 16 15 3,204 225 95
	N	230	230	0	0	100.0		
AGENCY TOTAL		171,126	125,146	33,231	12,749	92.5		
PORTFOLIO TOTAL		171,126	125,146	33,231	12,749	92.5		

PORTFOLIO/AGENCY Officer/Designation	Applic. Type Personal / Non Personal	No. of Docs considered	Access in Full	Access in Part	Access Refused	% of Docs held Released in Full or Part	Pro Invoked	visions No. of Times
CORRECTIVE SERVICES DEPARTMENT OF CORRECTIVE SERVICES								
DRUMMOND J, A/FOI OFFICER	N P	414 5,106	408 4,761	6 259	0 86	100.0 98.3	44(1) 21 22(a) 22(b) 41(1) 42(1)(a) 42(1)(c) 42(1)(e) 42(1)(h) 44(1)	6 7 89 6 2 1 2 6 33 205
JONES M, FOI OFFICER	Ν	6,450	6,155	225	70	98.9	21 29(2) 42(1)(h) 43(1) 44(1)	1 219 54 3 202
	Ρ	53,588	50,230	2,427	931	98.3	11(1)(e) 21 $22(a)$ $22(b)$ $28(2)$ $29(2)$ $40(a)$ $41(1)$ $42(1)(b)$ $42(1)(c)$ $42(1)(e)$ $42(1)(e)$ $42(1)(g)$ $42(1)(h)$ $43(1)$	8 5 348 196 1 70 6 1 16 4 143 2 315 4

PORTFOLIO/AGENCY Officer/Designation	Applic. Type Personal / Non Personal	No. of Docs considered	Access in Full	Access in Part	Access Refused	% of Docs held Released in Full or Part	Pro Invoked	visions No. of Times
							44(1) 46(1)(a)	2,349 3
LLOYD J, PROJECT MANAGER PRIVACY	Р	33	25	8	0	100.0	44(1)	8
THOMAS C, MANAGER, FOI AND PRIVACY	Ν	2,987	2,959	0	28	99.1	22(a) 36(1)(a) 44(1)	4 1 23
	Ρ	3,270	3,172	84	14	99.6	36(1)(a) 42(1)(b) 42(1)(h) 43(1) 44(1)	1 7 11 2 94
YOULE C, A/FOI OFFICER	Р	641	579	62	0	100.0	44(1)	12
YOUNG V, FOI OFFICER	Ν	3,786	3,047	165	574	84.8	22(a) 22(b) 28(5) 42(1)(h) 43(1) 44(1)	11 14 56 58 2 113
	Ρ	64,871	61,839	2,003	1,029	98.4	22(a) 22(b) 28(5) 40(b) 42(1)(b) 42(1)(c) 42(1)(e) 42(1)(e) 42(1)(g) 42(1)(h) 43(1) 44(1)	391 293 2 2 3 14 26 1 221 15 1,987

PORTFOLIO/AGENCY Officer/Designation	Applic. Type Personal / Non Personal	No. of Docs considered	Access in Full	Access in Part	Access Refused	% of Docs held Released in Full or Part	Pro Invoked	visions No. of Times
							44(3) 45(1)(c) 46(1)(a)	53 2 18
AGENCY TOTAL		141,146	133,175	5,239	2,732	98.1		
PORTFOLIO TOTAL		141,146	133,175	5,239	2,732	98.1		
CRIME AND MISCONDUCT COMMISS CRIME AND MISCONDUCT COMMISSION	SION							
KENZLER R, FOI COORDINATOR	Ν	890	701	57	132	85.2	42(1)(b) 43(1) 44(1) 50(c)(i)	77 34 57 21
	Р	3,834	3,607	101	126	96.7	43(1) 44(1) 50(c)(i)	3 97 126
AGENCY TOTAL		4,724	4,308	158	258	94.5		
PORTFOLIO TOTAL		4,724	4,308	158	258	94.5		
DATSIP & DISABILITY SERVICES DEPARTMENT OF ABORIGINAL & TORRES	STRAIT ISLANDE	R POLICY						
RYAN N, FOI COORDINATOR	P N	1,190 117	1,139 85	0 27	51 5	95.7 95.7	43(1) 41(1)(a)(i) 44(1)	51 21 11
ABBOTTS J, A/FOI COORDINATOR	Ν	1,567	779	69	719	54.1	43(1) 44(1)	626 72

PORTFOLIO/AGENCY Officer/Designation	Applic. Type Personal / Non Personal	No. of Docs considered	Access in Full	Access in Part	Access Refused	% of Docs held Released in Full or Part	Invoked 45(1)(c) 46(1)(a)	visions No. of Times 4 3 58
AGENCY TOTAL		2,874	2,003	96	775	73.0	50(c)	50
		2,074	2,003	30	115	75.0		
DISABILITY SERVICES								
RYAN N, FOI COORDINATOR	Ν	184	56	37	91	50.5	43(1) 44(1) 45(1)(c) 46(1)(a) 46(1)(b)	5 58 7 23 42
	Ρ	1,740	1,463	192	85	95.1	40(a) 42(1)(b) 42(1)(h) 43(1) 44(1) 45(1)(c) 45(1)(d) 50(c)(i)	6 9 4 10 157 49 3 41
ABBOTTS J, A/FOI COORDINATOR	Ν	8	0	8	0	100.0	44(1)	8
	Р	2	2	0	0	100.0		
AGENCY TOTAL		1,934	1,521	237	176	90.9		
PORTFOLIO TOTAL		4,808	3,524	333	951	80.2		
EDUCATION DEPARTMENT OF EDUCATION								
KALAS, S - PRINCIPAL LEGAL OFFICER	Ν	5,464	3,344	1,347	773	85.9	11(1)(q)	30

PORTFOLIO/AGENCY Officer/Designation	Applic. Type Personal / Non Personal	No. of Docs considered	Access in Full	Access in Part	Access Refused	% of Docs held Released in Full or Part	Pro Invoked	visions No. of Times
	Ρ	12,651	8,668	1,797	2,186	82.7	$\begin{array}{c} 36(1)(a)\\ 36(1)(b)\\ 40(b)\\ 42(1)(a)\\ 42(1)(b)\\ 43(1)\\ 44(1)\\ 50(c)\\ 11(1)(q)\\ 22(a)\\ 40(a)\\ 40(b)\\ 42(1)(b)\\ 43(1)\\ 44(1)\\ 46(1)(a) \end{array}$	99 36 37 24 10 1,367 24 287 1 150 62 24 14 1,905 2
KALAS, S - SNR POLICY OFFICER	N P	1,587 824	1,422 792	163 27	2 5	99.9 99.4	44(1) 44(1)	163 27
LAW, P - SNR POLICY OFFICER	Ν	36	24	9	3	91.7	44(1)	9
MILL, A - PRINCIPAL POLICY OFFICER	N P	268 1,530	115 964	36 309	117 257	56.3 83.2	44(1) 40(a) 42(1)(h) 44(1)	124 38 5 475
O'MEARA, L SNR POLICY OFFICER	Ν	1,238	671	101	466	62.4	40(a) 44(1) 46(1)(a) 45(1)(b)	51 222 111 4
	Р	1,586	959	261	366	76.9	11(1)(q) 40(a)	151 11

PORTFOLIO/AGENCY Officer/Designation	Applic. Type Personal / Non Personal	No. of Docs considered	Access in Full	Access in Part	Access Refused	% of Docs held Released in Full or Part	Pro Invoked	visions No. of Times
							44(1)	266
TURNER, D - SNR POLICY OFFICER	Ν	1,804	1,234	210	360	80.0	43(1)	13
	Ρ	3,104	2,269	575	260	91.6	44(1) 11(1)(q) 40(a) 44(1)	309 23 88 609
WHITTAKER, N - ASSISTANT DIRECTOR	Ν	0	0	0	0	0.0	35(1)	0
AGENCY TOTAL		30,092	20,462	4,835	4,795	84.1		
ARTS QUEENSLAND								
MANNISON, B - EXECUTIVE MANAGER	Ν	259	253	6	0	100.0	44(1)	2
PLUMB, B - EXECUTIVE MANAGER	Ν	121	110	11	0	100.0	44(1)	5
	Р	16	16	0	0	100.0	46(1)(a)	6
AGENCY TOTAL		396	379	17	0	100.0		
BOARD OF TEACHER REGISTRATION								
CUNNINGHAM D - ASSISTANT DIRECTOR (PROFESSIONAL SERVICES)	Ρ	45	45	0	0	100.0		
AGENCY TOTAL		45	45	0	0	100.0		
QUEENSLAND STUDIES AUTHORITY								
BANCROFT, J - MGR, COMMUNICATIONS	N P	1 18	0 18	0 0	1 0	0.0 100.0	11(1)(q)	1

PORTFOLIO/AGENCY Officer/Designation	Applic. Type Personal / Non Personal	No. of Docs considered	Access in Full	Access in Part	Access Refused	% of Docs held Released in Full or Part	Pro Invoked	visions No. of Times
TASKER, S - SNR INFORMATION OFFICER	Р	2	2	0	0	100.0		
ROBERTS, B - ASSISTANT DIRECTOR, INFORMATION SERVICES	Ρ	4	0	0	4	0.0	11(1)(q)	4
AGENCY TOTAL		25	20	0	5	80.0		
UNIVERSITY OF QUEENSLAND								
DOBBIE J, FOI OFFICER	N P	598 4,180	534 3,746	12 36	52 398	91.3 90.5	44(1) 28(2) 40 44(1) 44(3) 46(1)	12 1 307 19 56 29
AGENCY TOTAL		4,778	4,280	48	450	90.6		
CENTRAL QUEENSLAND UNIVERSITY								
JONES, W - LEGAL OFFICER	N P	4 45	0 40	0 0	4 5	0.0 88.9	44(1) 44(1)	4 5
AGENCY TOTAL		49	40	0	9	81.6		
GRIFFITH UNIVERSITY								
MCANDREW, A - PRO-VICE CHANCELLOR	Ρ	524	389	62	73	86.1	40(c) 41(1) 41(1)(a)(i) 41(1)(a)(ii)	53 9 48 17

PORTFOLIO/AGENCY Officer/Designation	Applic. Type Personal / Non Personal	No. of Docs considered	Access in Full	Access in Part	Access Refused	% of Docs held Released in Full or Part	Pro Invoked	visions No. of Times
							43(1)44(1)45(1)(c)(i)46(1)46(1)(a)46(1)(a)(i)46(1)(b)	18 41 1 8 24 1 4
AGENCY TOTAL		524	389	62	73	86.1	- ()(-)	
QUEENSLAND UNIVERSITY TECHNOLOGY								
MEGGITT, T - CORPORATE INFORMATION COORDINATOR	Ν	9	0	9	0	100.0	46(1)(b) 40(c)	5 1
	Р	780	429	310	41	94.7	43(1) 20 44(3) 44(1)	1 1 4 5
SYKES, J - CORPORATE INFORMATION	Ν	12	12	0	0	100.0		
COORDINATOR	Р	1,027	893	134	0	100.0	40(a) 44(1) 46(1)(b)	1 49 27
AGENCY TOTAL		1,828	1,334	453	41	97.8		
UNIVERSITY OF THE SUNSHINE COAST								
GORDON, H - EXECUTIVE DIRECTOR	N P	51 85	51 85	0 0	0 0	100.0 100.0		
AGENCY TOTAL		136	136	0	0	100.0		

PORTFOLIO/AGENCY Officer/Designation	Applic. Type Personal / Non Personal	No. of Docs considered	Access in Full	Access in Part	Access Refused	% of Docs held Released in Full or Part	Pro Invoked	visions No. of Times
UNIVERSITY OF SOUTHERN QUEENSLAND								
TURNER, D - FOI INFO COORDINATOR	N P	21 1,413	4 1,389	14 22	3 2	85.7 99.9	44(1) 44(1)	17 24
AGENCY TOTAL		1,434	1,393	36	5	99.7		
PORTFOLIO TOTAL		39,307	28,478	5,451	5,378	86.3		
EMERGENCY SERVICES DEPARTMENT OF EMERGENCY SERVICES								
REED D, DIR LEGAL & LEGISLATIVE SERV	Ν	27	0	0	27	0.0	41(1)	27
PATAMISE L, A/EXEC SUPPORT OFFICER	Ν	1,908	1,691	124	93	95.1	43(1) 44(1) 45(1)(c)	14 32 2
	Р	388	366	21	1	99.7	22(a) 22(b) 44(1)	15 0 8
HIGGINS L, EXEC SUPPORT OFFICER, FOI	Ν	1,148	835	206	107	90.7	42(1)(d) 44(1)	88 19
	Р	1,899	1,705	28	166	91.3	21 22(a) 22(b) 44(1)	0 1 0 1
AGENCY TOTAL		5,370	4,597	379	394	92.7		
PORTFOLIO TOTAL		5,370	4,597	379	394	92.7		

PORTFOLIO/AGENCY Officer/Designation	Applic. Type Personal / Non Personal	No. of Docs considered	Access in Full	Access in Part	Access Refused	% of Docs held Released in Full or Part	Pro Invoked	visions No. of Times
EMPLOYMENT AND TRAINING DEPARTMENT OF EMPLOYMENT AND TRAI	NING							
LAW P, A/MANAGER FOI	Ν	1,868	1,430	136	302	83.8	43(1) 44(1) 45(1)(c) 46(1)	12 415 10 1
	Ρ	1,335	970	362	3	99.8	40(1) 42(1)(b) 44(1)	2 363
REED D, DIRECTOR	N P	302 19	288 19	14 0	0 0	100.0 100.0	44(1)	14
AGENCY TOTAL		3,524	2,707	512	305	91.3		
PORTFOLIO TOTAL		3,524	2,707	512	305	91.3		
ENVIRONMENT ENVIRONMENTAL PROTECTION AGENCY								
OUGLITCHININ G, SENIOR FOI OFFICER	Ν	15,356	9,955	1,605	3,796	75.3	$\begin{array}{c} 22(b)\\ 36(1)(a)\\ 36(1)(b)\\ 36(1)(c)\\ 36(1)(e)\\ 36(1)(f)\\ 36(1)(g)\\ 37(1)(b)\\ 42(1)(b)\\ 43(1)\\ 44(1)\\ 45(1)(a) \end{array}$	6 3 1,686 34 52 14 33 338 91 1,631 1,489 9

PORTFOLIO/AGENCY Officer/Designation	Applic. Type Personal / Non Personal	No. of Docs considered	Access in Full	Access in Part	Access Refused	% of Docs held Released in Full or Part	Pro Invoked	visions No. of Times
							45(1)(b) 45(1)(c) 46(1)(a) 50(c)	61 30 1 5
	Р	185	170	15	0	100.0	40(c) 43(1)	13 4
ABBOTTS J, FOI & PARLIAMENT OFFICER	Ν	11,857	10,042	938	877	92.6	$\begin{array}{c} 36(1)(a)\\ 36(1)(b)\\ 36(1)(c)\\ 36(1)(e)\\ 36(1)(g)\\ 37(1)(e)\\ 37(1)(e)\\ 37(1)(g)\\ 40(c)\\ 42(1)(b)\\ 43(1)\\ 45(1)(c)\\ 46(1)(a)\\ 50(c)\\ \end{array}$	110 23 5 115 133 1 27 10 91 184 4 90 45
	Р	16	15	1	0	100.0	44(1)	1
AGENCY TOTAL		27,414	20,182	2,559	4,673	83.0		
PORTFOLIO TOTAL		27,414	20,182	2,559	4,673	83.0		
HEALTH MINISTER FOR HEALTH								
PICARD B, POLICY ADVISOR	Ν	3	3	0	0	100.0		
AGENCY TOTAL		3	3	0	0	100.0		

PORTFOLIO/AGENCY Officer/Designation	Applic. Type Personal / Non Personal	No. of Docs considered	Access in Full	Access in Part	Access Refused	% of Docs held Released in Full or Part	Pro Invoked	visions No. of Times
CORPORATE OFFICE								
BOEL B, A/SENIOR POLICY OFFICER	Ν	347	311	26	10	97.1	40(c) 44(1) 46(1)(a)	4 9 1
BRUINSMA C , POLICY OFFICER	Р	1	1	0	0	100.0	10(1)(4)	
BRUINSMAC, FOLICT OFFICER	Ν	699	671	13	15	97.9	36(1)(a) 44(1) 50(c)	4 20 4
	Ρ	208	63	21	124	40.4	36(1)(a) 36(1)(c) 36(1)(c) 36(1)(e) 36(1)(f) 31(1)(g) 42(1)(h) 43(1) 44(1)	24 40 46 17 21 10 1 3 25
HEAL S, PRINCIPAL POLICY OFFICER	N P	233 22	233 22	0 0	0 0	100.0 100.0		
O'CONNOR M, A/TEAM LEADER	Ν	1,368	42	199	1,127	17.6	36(1)(a) 36(1)(c) 50(c) 44(1)	1,081 40 9 28
	Р	271	244	27	0	100.0		
WATERSON N, A/SNR POLICY OFFICER	Ν	478	356	50	72	84.9	40(a) 40(c) 41(1) 44(1)	113 13 1 2

PORTFOLIO/AGENCY Officer/Designation	Applic. Type Personal / Non Personal	No. of Docs considered	Access in Full	Access in Part	Access Refused	% of Docs held Released in Full or Part	Pro Invoked	ovisions No. of Times
	Р	435	435	0	0	100.0		
AGENCY TOTAL		4,062	2,378	336	1,348	66.8		
BAYSIDE HSD								
GARSIDE G, HEALTH INFORMATION MGR	N P	787 2,165	133 2,126	0 3	654 36	16.9 98.3	44(1) 44(1) 44(3) 46(1)(b)	654 14 14 14
AGENCY TOTAL		2,952	2,259	3	690	76.6		
BUNDABERG HSD								
CHANDLER G. HEALTH INFO MANAGER	Ν	64	62	2	0	100.0	40(c) 40(d) 44(1) 46(1)(b)	2 2 1 2
	Ρ	2,463	2,351	98	14	99.4	44(1) 46(1)(b)	8 111
ELMES J, A/HEALTH INFO MANAGER	N P	246 1,635	246 1,471	0 154	0 10	100.0 99.4	42(1)(c) 44(1) 46(1)(b)	149 7 13
AGENCY TOTAL		4,408	4,130	254	24	99.5		
CAIRNS HSD								
WILSON L, SNR HIM/FOI/MEDICO LEGAL	N P	899 694	500 694	0 0	399 0	55.6 100.0	44(1)	300
AGENCY TOTAL		1,593	1,194	0	399	75.0		

PORTFOLIO/AGENCY Officer/Designation	Applic. Type Personal / Non Personal	No. of Docs considered	Access in Full	Access in Part	Access Refused	% of Docs held Released in Full or Part	Pro Invoked	visions No. of Times
CENTRAL HIGHLANDS HSD								
JOHNSTON T, DIR OF CORP SERVICES	Р	67	0	0	67	0.0	44(1)	67
WINSOR K, A/CORPORATE SERVICES DIR	Р	44	44	0	0	100.0		
AGENCY TOTAL		111	44	0	67	39.6		
CENTRAL WEST HSD								
ABBOTT R, SENIOR ADMIN OFFICER	N P	10 18	10 14	0 4	0 0	100.0 100.0	44(1) 46(1)(b)	2 2
AGENCY TOTAL		28	24	4	0	100.0		
CHARLESVILLE HSD								
LOGAN K, FOI DECISION MAKER	Ν	28	0	0	28	0.0	44(1)	28
AGENCY TOTAL		28	0	0	28	0.0		
FRASER COAST								
LONG P, ADMIN OFFICER (EXEC SERV)	N P	1,103 3,130	1,089 3,096	6 27	8 7	99.3 99.8	44(1) 44(1) 45(1)(c)	14 32 4
AGENCY TOTAL		4,233	4,185	33	15	99.6		
GLADSTONE HSD								
DUFFELL G, A/HEALTH INFO MANAGER	Ρ	163	163	0	0	100.0		

KELLY A, HEALTH INFORMATION MGR P 44 181 0 180 0 0 44 1 0.0 99,4 44(1) 46(1)(b) 44 1 LOVE A, HEALTH INFORMATION MGR P 199 199 0 0 100.0 100.0 AGENCY TOTAL 587 542 0 45 92.3 100.0 100.0 GOLD COAST HSD 587 542 0 45 92.3 120 122 120 99.3 44(1) 122 120	PORTFOLIO/AGENCY Officer/Designation	Applic. Type Personal / Non Personal	No. of Docs considered	Access in Full	Access in Part	Access Refused	% of Docs held Released in Full or Part	Pro Invoked	visions No. of Times
AGENCY TOTAL 587 542 0 45 92.3 GOLD COAST HSD GRAHAM N, FOI DECISION MAKER N 2,879 2,757 102 20 99.3 44(1) 13 AGENCY TOTAL P 16,013 15,966 25 22 99.9 44(1) 13 AGENCY TOTAL 18,892 18,723 127 42 99.8 44(1) 5 GYMPIE HSD WINNETT R, FOI DECISION MAKER P 534 509 21 4 99.3 42(1)(c) 5 AGENCY TOTAL 534 509 21 4 99.3 42(1)(c) 5 GYMPIE HSD Stat 509 21 4 99.3 42(1)(c) 5 AGENCY TOTAL 534 509 21 4 99.3 42(1)(c) 5 LOGAN-BEAUDESERT HSD T FRRERIS N, FOI DECISION MAKER N 168 164 4 0 100.0 44(1) 46(1)(b) 1 P <	KELLY A, HEALTH INFORMATION MGR							· · /	
GOLD COAST HSD GRAHAM N, FOI DECISION MAKER N 2,879 2,757 102 20 99.3 44(1) 122 MARKER P 16,013 15,966 25 22 99.9 44(1) 13 AGENCY TOTAL 18,892 18,723 127 42 99.8 44(1) 34 GYMPIE HSD 34 509 21 4 99.3 42(1)(c) 5 WINNETT R , FOI DECISION MAKER P 534 509 21 4 99.3 42(1)(c) 5 Ade(1)(b) 8 64(1)(b) 78 44(1) 5 44(1) 5 MORANBEAUDESERT HSD 534 509 21 4 99.3 42(1)(b) 8 LOGAN-BEAUDESERT HSD TERRERIS N, FOI DECISION MAKER N 168 164 4 0 100.0 44(1) 46(1)(b) 1 P 4,377 4,282 78 17 99.6 42(1)(h) 16 46(1)	LOVE A, HEALTH INFORMATION MGR	Р	199	199	0	0	100.0		
GRAHAM N, FOI DECISION MAKER N 2,879 2,757 102 20 99.9 44(1) 13 AGENCY TOTAL 18,892 18,723 127 42 99.8 44(1) 13 GYMPIE HSD WINNETT R, FOI DECISION MAKER P 534 509 21 4 99.3 42(1)(c) 5 AGENCY TOTAL 18,892 18,723 127 42 99.8 44(1) 55 GYMPIE HSD WINNETT R, FOI DECISION MAKER P 534 509 21 4 99.3 42(1)(c) 5 AGENCY TOTAL 534 509 21 4 99.3 44(1) 5 LOGAN-BEAUDESERT HSD 168 164 4 0 100.0 44(1) 4 P 4,377 4,282 78 17 99.6 42(1)(h) 16 46(1)(b) 76 46(1)(b) 76 78 17 99.6 42(1)(h) 16	AGENCY TOTAL		587	542	0	45	92.3		
P 16,013 15,966 25 22 99.9 44(1) 13 AGENCY TOTAL 18,892 18,723 127 42 99.8 GYMPIE HSD WINNETT R , FOI DECISION MAKER P 534 509 21 4 99.3 42(1)(c) 5 AGENCY TOTAL 534 509 21 4 99.3 42(1)(c) 5 Ad(1)(a) 7 46(1)(b) 8 8 8 99.3 42(1)(c) 5 AGENCY TOTAL 534 509 21 4 99.3 42(1)(c) 5 IOGAN-BEAUDESERT HSD 534 509 21 4 99.3 42(1)(b) 8 P 4,377 4,282 78 17 99.6 42(1)(h) 16 44(1) 14 46(1)(a) 34 34 34 34 34	GOLD COAST HSD								
GYMPIE HSD WINNETT R, FOI DECISION MAKER P 534 509 21 4 99.3 42(1)(c) 5 Adency Total 534 509 21 4 99.3 42(1)(c) 5 AGENCY TOTAL 534 509 21 4 99.3 46(1)(a) 7 LOGAN-BEAUDESERT HSD 534 509 21 4 99.3 42(1)(c) 5 TERRERIS N, FOI DECISION MAKER N 168 164 4 0 100.0 44(1) 4 P 4,377 4,282 78 17 99.6 42(1)(h) 16 46(1)(a) 3 46(1)(a) 3 46(1)(b) 78	GRAHAM N, FOI DECISION MAKER							44(1)	13
WINNETT R, FOI DECISION MAKER P 534 509 21 4 99.3 42(1)(c) 44(1) 5 46(1)(a) 5 7 46(1)(b) AGENCY TOTAL 534 509 21 4 99.3 42(1)(c) 46(1)(b) 5 LOGAN-BEAUDESERT HSD 534 509 21 4 99.3 42(1)(c) 46(1)(b) 5 TERRERIS N, FOI DECISION MAKER N 168 164 4 0 100.0 44(1) 4 P 4,377 4,282 78 17 99.6 42(1)(b) 16 P 4,377 4,282 78 17 99.6 42(1)(h) 16 U 46(1)(a) 3 46(1)(b) 78 78 78 77 99.6 42(1)(h) 16	AGENCY TOTAL		18,892	18,723	127	42	99.8		
AGENCY TOTAL 534 509 21 4 99.3 AGENCY TOTAL 534 509 21 4 99.3 LOGAN-BEAUDESERT HSD TERRERIS N, FOI DECISION MAKER N 168 164 4 0 100.0 44(1) 4 P 4,377 4,282 78 17 99.6 42(1)(h) 16 46(1)(a) 3 46(1)(b) 7 46(1)(a) 3 46(1)(b) 78 78 17 99.6 42(1)(h) 16	GYMPIE HSD								
LOGAN-BEAUDESERT HSD TERRERIS N, FOI DECISION MAKER N 168 164 4 0 100.0 44(1) 4 46(1)(b) 1 P 4,377 4,282 78 17 99.6 42(1)(h) 16 44(1) 14 46(1)(a) 3 46(1)(b) 78	WINNETT R, FOI DECISION MAKER	Ρ	534	509	21	4	99.3	44(1) 46(1)(a)	
TERRERIS N, FOI DECISION MAKER N 168 164 4 0 100.0 44(1) 4 P 4,377 4,282 78 17 99.6 42(1)(h) 16 46(1)(a) 3 46(1)(a) 3 46(1)(b) 78	AGENCY TOTAL		534	509	21	4	99.3		
P 4,377 4,282 78 17 99.6 42(1)(b) 1 46(1)(b) 1 44(1) 14 46(1)(a) 3 46(1)(b) 78	LOGAN-BEAUDESERT HSD								
P 4,377 4,282 78 17 99.6 42(1)(h) 16 44(1) 14 46(1)(a) 3 46(1)(b) 78	TERRERIS N, FOI DECISION MAKER	Ν	168	164	4	0	100.0	· · /	
		Р	4,377	4,282	78	17	99.6	42(1)(h) 44(1) 46(1)(a)	16 14 3
	AGENCY TOTAL		4,545	4,446	82	17	99.6	- \ /\-	

PORTFOLIO/AGENCY Officer/Designation	Applic. Type Personal / Non Personal	No. of Docs considered	Access in Full	Access in Part	Access Refused	% of Docs held Released in Full or Part	Pro Invoked	visions No. of Times
MACKAY HSD								
HAUKE N, BACK UP FOI DECISION MAKER	N P	216 372	213 363	0 0	3 9	98.6 97.6	44(1) 44(3) 46(1)(a)	13 9 1
RYAN T, HEALTH INFORMATION MGR	N P	82 2,858	82 2,858	0 0	0 0	100.0 100.0		·
AGENCY TOTAL		3,528	3,516	0	12	99.7		
MOUNT ISA HSD								
DAVIS B, FOI DECISION MAKER	N P	274 240	184 0	3 240	87 0	68.2 100.0	44(1) 44(1)	90 240
AGENCY TOTAL		514	184	243	87	83.1		
NORTHERN DOWNS HSD								
ROBERTS P, FOI DECISION MAKER	Ν	115	79	36	0	100.0	44(1) 46(1)(b)	2 34
AGENCY TOTAL		115	79	36	0	100.0		
PRINCE CHARLES HOSPITAL HSD								
COUSAR A, FOI DECISION MAKER	N P	513 22,951	469 22,663	0 288	44 0	91.4 100.0	44(1) 42(1)(h) 44(1) 42(1)(b)	44 7 106 145
AGENCY TOTAL		23,464	23,132	288	44	99.8		

PORTFOLIO/AGENCY Officer/Designation	Applic. Type Personal / Non Personal	No. of Docs considered	Access in Full	Access in Part	Access Refused	% of Docs held Released in Full or Part	Pro Invoked	visions No. of Times
PRINCESS ALEXANDRA HOSPITAL HSD								
BOEL B, MANAGER MEDICO LEGAL UNIT	N P	3,175 6,880	1,447 6,703	124 58	1,604 119	49.5 98.3	44(1) 42(1)(b) 44(1) 44(3) 46(1)(a) 46(1)(b)	1,717 14 38 108 22 22
POTTINGER D, A/MGR MEDICO LEGAL	Ν	5,769	2,371	105	3,293	42.9	44(1) 45(1)(a) 46(1)(a) 46(1)(b)	3,319 103 57 47
	Р	15,314	15,067	144	103	99.3	44(1) 44(3)	124 20
AGENCY TOTAL		31,138	25,588	431	5,119	83.6		
QEII HOSPITAL HSD								
BROWN C, CLIENT LIAISON OFFICER	Ν	116	3	0	113	2.6	22(a) 44(1)	3 110
	Р	320	292	0	28	91.3	22(a)	28
POULS E, A/CLIENT LIAISON OFFICER	Ν	14	14	0	0	100.0		
BAZLEY P, CLIENT LIAISON OFFICER	N P	56 316	6 316	0 0	50 0	10.7 100.0	44(1)	50
AGENCY TOTAL		822	631	0	191	76.8		

PORTFOLIO/AGENCY Officer/Designation	Applic. Type Personal / Non Personal	No. of Docs considered	Access in Full	Access in Part	Access Refused	% of Docs held Released in Full or Part	Pro Invoked	ovisions No. of Times
REDCLIFFE-CABOOLTURE HSD								
BAIN R, FOI DECISION MAKER	N P	515 585	504 520	11 0	0 65	100.0 88.9	42(1)(h) 44(1) 46(1)(b)	11 25 40
MARSHALL S, FOI DECISION MAKER	Ν	1,777	1,772	5	0	100.0	44(1) 48(1)	2 3
	Ρ	1,447	1,332	88	27	98.1	43(1) 42(1)(h) 43(1) 44(1) 46(1)(b)	37 8 56 45
AGENCY TOTAL		4,324	4,128	104	92	97.9		
ROCKHAMPTON HSD								
ATKINSON P, FOI COORDINATOR	N P	439 9,882	439 8,647	0 294	0 941	100.0 90.5	42(1)(b) 42(1)(e) 42(1)(h) 44(1) 44(3) 46(1)(b)	11 48 11 226 918 89
AGENCY TOTAL		10,321	9,086	294	941	90.9		
ROYAL BRISBANE/WOMEN'S HOSPITAL								
EVANS W, FOI DECISION MAKER	N P	4,296 28,734	4,005 28,005	247 727	44 2	99.0 100.0	44(1) 42(1)(a) 42(1)(b) 42(1)(h)	291 2 4 2

PORTFOLIO/AGENCY Officer/Designation	Applic. Type Personal / Non Personal	No. of Docs considered	Access in Full	Access in Part	Access Refused	% of Docs held Released in Full or Part	Invoked	visions No. of Times
							44(1) 44(3)	125 498
AGENCY TOTAL		33,030	32,010	974	46	99.9		
ROYAL CHILDREN'S HOSPITAL HSD								
EVANS W, FOI DECISION MAKER	N P	1,710 2,979	1,668 2,413	29 566	13 0	99.2 100.0	44(1) 44(1) 44(3)	54 104 548
AGENCY TOTAL		4,689	4,081	595	13	99.7		
SOUTH BURNETT HSD								
CHAMPNEY T, FOI DECISION MAKER	N P	616 80	115 56	13 5	488 19	20.8 76.3	44(1) 43(1) 44(1)	501 19 5
WONG V, HEALTH INFORMATION MGR	Ν	29	26	1	2	93.1	43(1) 46(1)(a)	2 1
AGENCY TOTAL		725	197	19	509	29.8		
SOUTHERN DOWNS HSD								
HATWARD M, FOI DECISION MAKER	N P	21 214	1 202	20 12	0 0	100.0 100.0	44(1) 42(1)(a)	20 12
AGENCY TOTAL		235	203	32	0	100.0		
SUNSHINE COAST HSD								
JOHNSON C, EXECUTIVE OFFICER	Ν	1,906	766	19	1,121	41.2	44(1)	1,140

PORTFOLIO/AGENCY	Applic. Type	No. of Docs	Access	Access	Access	% of Docs held	Pro	visions
Officer/Designation	Personal / Non Personal	considered	in Full	in Part	Refused	Released in Full or Part	Invoked	No. of Times
	Р	4,596	4,395	154	47	99.0	46(1)(a) 46(1)(b)	201 201
AGENCY TOTAL		6,502	5,161	173	1,168	82.0		
TABLELANDS HSD								
BARKER M, FOI DECISION MAKER	Ρ	141	141	0	0	100.0		
AGENCY TOTAL		141	141	0	0	100.0		
TOOWOOMBA HSD								
WHITWORTH D, A/FOI DECISION MAKER	N P	530 1,190	280 1,166	0 24	250 0	52.8 100.0	44(1) 44(1)	250 24
BAINES J, FOI DECISION MAKER	Ν	4,288	1,026	17	3,245	24.3	44(1) 46(1)(b)	3,261 1
	Ρ	12,354	12,065	235	54	99.6	42(1)(b) 44(1) 46(1)(a) 46(1)(b)	13 247 16 12
AGENCY TOTAL		18,362	14,537	276	3,549	80.7		
TORRES HSD								
COWELL P, HEALTH INFORMATION MGR	Ν	9	9	0	0	100.0		
AGENCY TOTAL		9	9	0	0	100.0		

PORTFOLIO/AGENCY Officer/Designation	Applic. Type Personal / Non Personal	No. of Docs considered	Access in Full	Access in Part	Access Refused	% of Docs held Released in Full or Part	Pro Invoked	ovisions No. of Times
TOWNSVILLE HSD								
WEBSTER M, DIR, CLINICAL INFORMATION	N P	513 1,133	512 1,120	1 13	0 0	100.0 100.0	44(1) 44(1)	1 13
LANYON M, BACK UP DECISION MAKER	Ν	151	141	6	4	97.4	42(1)(b) 42(1)(c) 42(1)(h) 44(1) 46(1)(a)	6 6 4 6
AGENCY TOTAL		1,797	1,773	20	4	99.8		
WEST MORETON HSD								
PRIEST J, HEALTH INFORMATION MGR	Ν	1,916	1,894	14	8	99.6	44(1) 46(1)(b)	20 2
	Ρ	15,830	13,180	2,028	622	96.1	22(b) 41(1) 42(1)(c) 42(1)(h) 44(1) 46(1)(b)	42 6 1,792 11 571 226
AGENCY TOTAL		17,746	15,074	2,042	630	96.4		
OFFICE OF HEALTH PRACTITIONERS REGIS	STRATION BOAR	RDS						
POSNER J, FOI DECISION MAKER	Ρ	4,053	3,360	255	438	89.2	42(1)(a) 42(1)(b) 43(1) 44(1) 44(3)	156 4 70 358 46

PORTFOLIO/AGENCY Officer/Designation	Applic. Type Personal / Non Personal	No. of Docs considered	Access in Full	Access in Part	Access Refused	% of Docs held Released in Full or Part	Pro Invoked	visions No. of Times
	Ν	3,525	2,942	66	517	85.3	45(1)(c) 22 41(1) 42(1)(a) 42(1)(b) 42(1)(c) 43(1) 44(1)	60 144 9 367 4 15 3 201
AGENCY TOTAL		7,578	6,302	321	955	87.4		
HEALTH RIGHTS COMMISSION								
ADHOCK H, DECISION MAKER	Р	2,101	2,026	35	40	98.1	41(1) 45(1)(c) 46(1)(a) 46(1)(b)	6 2 44 104
KERSLAKE D, HLTH RIGHT COMMISSIONER	Ν	471	282	120	69	85.4	44(1) 46(1)(b)	87 141
	Р	3,372	3,142	122	108	96.8	42(1)(b) 42(1)(c) 44(1) 46(1)(a) 46(1)(b)	71 98 2 73
AGENCY TOTAL		5,944	5,450	277	217	96.3		
QUEENSLAND NURSING HOME								
FOX-YOUNG S, DIR, NURSING PROGRAM	Ν	26	11	11	4	84.6	46(1)(b)	15
AGENCY TOTAL		26	11	11	4	84.6		
PORTFOLIO TOTAL		212,986	189,730	6,996	16,260	92.4		

PORTFOLIO/AGENCY Officer/Designation	Applic. Type Personal / Non Personal	No. of Docs considered	Access in Full	Access in Part	Access Refused	% of Docs held Released in Full or Part	Pro Invoked	visions No. of Times
INDUSTRIAL RELATIONS DEPARTMENT OF INDUSTRIAL RELATIONS								
BUTTON S, ACTING MANAGER	N P	422 96	335 90	46 6	41 0	90.3 100.0	44(1) 44(1)	87 6
CROFT P, PRINCIPAL ADMIN LAW OFFICE	Ν	7,809	5,998	485	1,326	83.0	42(1)(a) 43(1) 44(1) 45(1)(a)	284 358 646 75
	Ρ	562	478	66	18	96.8	43(1) 44(1) 45(1)(b)	19 65 2
DUCKWORTH M, ACTING MANAGER	Ν	76,716	65,627	5,843	5,246	93.2	11A 36(1)(e) 43(1) 44(1) 42(1)(a) 42(1)(b) 45(1)(a) 45(1)(b)	58 9 2,486 8,556 5 129 2 69
	Ρ	2,866	2,539	219	108	96.2	42(1)(b) 43(1) 44(1) 45(1)(b)	2 118 170 1
MERKOURIOU E, A/SNR ADMIN LAW OFF	Ν	2,224	1,839	133	252	88.7	43(1) 44(1)	63 322
	Ρ	2,655	2,263	105	287	89.2	43(1) 44(1) 45(1)(b)	56 106 221

PORTFOLIO/AGENCY	Applic. Type	No. of Docs	Access	Access	Access	% of Docs held		visions
Officer/Designation	Personal / Non Personal	considered	in Full	in Part	Refused	Released in Full or Part	Invoked	No. of Times
WILLIAMS M, MANAGER	Ν	5,039	3,903	592	544	89.2	42(1)(a) 42(1)(b) 43(1) 44(1) 45(1)(b)	2 1 128 906 25
	Р	590	558	32	0	100.0	44(1)	32
AGENCY TOTAL		98,979	83,630	7,527	7,822	92.1		
WORKCOVER QUEENSLAND								
CORLEY K, A/INFO RELEASE OFFICER	Ν	2,127	1,670	194	263	87.6	44(1)	387
HILLHOUSE A, TEAM LEADER INFO RELEASE UNIT	Ν	17,297	16,487	543	267	98.5	44(1)	489
SCHULTZ K, INFO RELEASE OFFICER	Ν	32,944	28,325	2,934	1,685	94.9	44(I)	4,597
AGENCY TOTAL		52,368	46,482	3,671	2,215	95.8		
INDUSTRIAL REGISTRY								
OVERELL A, RESEARCH OFFICER	Ν	312	286	20	6	98.1	44(I)	26
SAVILL G, INDUSTRIAL REGISTRAR	Ν	194	168	4	22	88.7	36(1)(e) 40(c) 44(1)	1 7 2
AGENCY TOTAL		506	454	24	28	94.5		
QCOMP FERGUSSON S, GOVT LIAISON OFFICER	N	1,879	1,861	18	0	100.0	44(1)	18
AGENCY TOTAL		1,879	1,861	18	Ő	100.0	· T(I)	

PORTFOLIO/AGENCY Officer/Designation	Applic. Type Personal / Non Personal	No. of Docs considered	Access in Full	Access in Part	Access Refused	% of Docs held Released in Full or Part	Pro Invoked	visions No. of Times
OFFICE OF THE MINISTER OF INDUSTRIA	L RELATIONS							
SHULTZ S, SENIOR MEDIA ADVISER	Ν	72	71	1	0	100.0	44(1)	1
AGENCY TOTAL		72	71	1	0	100.0		
PORTFOLIO TOTAL		153,804	132,498	11,241	10,065	93.5		
INNOVATION AND INFORMATION EC	CONOMY, SPOF	RT AND RECF	REATION QU	EENSLAN	D*			
BARNS T, A/MANAGER LARS	Ν	681	439	78	164	75.9	11A 36(1)(b) 36(1)(c) 36(1)(e) 36(1)(f) 36(1)(g) 45(1)(b) 45(1)(c)	4 35 2 1 35 1 36 37
	Р	64	64	0	0	100.0	. , . ,	
AGENCY TOTAL		745	503	78	164	78.0		
PORTFOLIO TOTAL		745	503	78	164	78.0		
JUSTICE AND ATTORNEY GENERAL DEPARTMENT OF JUSTICE AND ATTORN JOHNSON K, MANAGER FOI		12,044	11,131	498	415	96.6	21(1) 40(c) 43(1)	1 20 175
							44(1)	692

PORTFOLIO/AGENCY Officer/Designation	Applic. Type Personal / Non Personal	No. of Docs considered	Access in Full	Access in Part	Access Refused	% of Docs held Released in Full or Part	Pro Invoked	visions No. of Times
	Ρ	6,824	5,688	141	995	85.4	44(3) 48(1) 11(1) 11(1)(f) 22(a) 22(c) 36(1)(a) 43(1) 44(1)	35 1 1 53 706 99 3 79 196
RANGIAH R, A/MANAGER	Ν	1,510	1,025	7	478	68.3	21 36(1)(b) 36(1)(c) 37(1)(b) 43(1) 44(1)	1 4 28 36 414
	Ρ	3,124	1,047	35	2,042	34.6	44(1) 11(1)(f) 21 22(a) 22(b) 35/(s36) 43(1) 44(1)	2 4 3 1 4 2,006 57
BLECK S, PROJECT OFFICER	N P	522 197	494 191	0 0	28 6	94.6 97.0	44(1) 11(1)(f) 43(1) 44(1)	28 3 1 2
ZELLER U, OFFICIAL SOLICITOR	Ν	1	0	0	1	0.0	41(1)	1
AGENCY TOTAL		24,222	19,576	681	3,965	83.6		

PORTFOLIO/AGENCY Officer/Designation	Applic. Type Personal / Non Personal	No. of Docs considered	Access in Full	Access in Part	Access Refused	% of Docs held Released in Full or Part	Pro Invoked	visions No. of Times
PUBLIC TRUST OFFICE								
DICKSON, G - CHIEF INFO OFFICER	N P	806 59	612 59	0 0	194 0	75.9 100.0	44(1)	194
AGENCY TOTAL		865	671	0	194	77.6		
LEGAL AID QUEENSLAND								
MOSS M, FOI COORDINATOR	N P	2 5,269	2 4,971	0 204	0 94	100.0 98.2	40(c) 43(1) 44(1) 46(1)(b)	20 6 293 11
AGENCY TOTAL		5,271	4,973	204	94	98.2		
ANTI-DISCRIMINATION COMMISSION QUE	ENSLAND							
VENABLES R, FOI OFFICER	Ρ	159	158	0	1	99.4	46	1
AGENCY TOTAL		159	158	0	1	99.4		
ELECTORAL COMMISSION QUEENSLAND								
WOOD RL, ASSIST/MANGER (ELECTIONS)	Ν	1	0	1	0	100.0	44(1)	1
AGENCY TOTAL		1	0	1	0	100.0		
PORTFOLIO TOTAL		30,518	25,378	886	4,254	86.1		

PORTFOLIO/AGENCY Officer/Designation	Applic. Type Personal / Non Personal	No. of Docs considered	Access in Full	Access in Part	Access Refused	% of Docs held Released in Full or Part	Pro Invoked	visions No. of Times
LOCAL GOVERNMENT AND PLANNING, SPO	,		ION					
TUMATH V, MANAGER ADMIN REVIEW	Ν	5,059	4,658	401	0	100.0	36(1)(a) 36(1)(c) 36(1)(e) 43(1)	175 46 54 126
AGENCY TOTAL		5,059	4,658	401	0	100.0		
PORTFOLIO TOTAL		5,059	4,658	401	0	100.0		
NATURAL RESOURCES MINES & ENI MINISTER FOR NATURAL RESOURCES, MII		Y						
PEARSE K, SENIOR POLICY ADVISOR	Ν	206	199	0	7	96.6	45(1)(c)	7
AGENCY TOTAL		206	199	0	7	96.6		
DEPT OF NATURAL RESOURCES , MINES &	ENERGY							
HEATHER M A/MGR ADMIN REVIEW UNIT	Ν	30,310	28,165	612	1,533	94.9	22(a) 22(b) 36(1)(a) 36(1)(b) 36(1)(d) 36(1)(e) 36(1)(g) 37(1)(a) 37(1)(b) 37(1)(d)	191 46 18 42 9 9 12 19 3 5 5

PORTFOLIO/AGENCY Officer/Designation	Applic. Type Personal / Non Personal	No. of Docs considered	Access in Full	Access in Part	Access Refused	% of Docs held Released in Full or Part	Pro Invoked	visions No. of Times
							37(1)(e) 42(1)(a) 43(1) 44(1) 45(1)(c) 46(1)(a) 50(c)	10 1 169 173 3 168 20
	Р	24	24	0	0	100.0	00(0)	20
TURNER P, A/MGR ADMIN REVIEW UNIT	Ν	2,158	2,017	0	141	93.5	22(a) 22(b) 43(1)	130 6 5
ZUBRINICH R, MGR ADMIN REVIEW UNIT	Ν	44,738	37,911	979	5,848	86.9	$\begin{array}{c} 11A\\ 22(a)\\ 22(b)\\ 36(1)(a)\\ 36(1)(b)\\ 36(1)(c)\\ 36(1)(c)\\ 36(1)(e)\\ 37(1)(a)\\ 37(1)(b)\\ 37(1)(c)\\ 42(1)(b)\\ 42(1)(b)\\ 42(1)(b)\\ 42(1)(b)\\ 43(1)\\ 44(1)\\ 45(1)(b)\\ 46(1)(a)\\ 50(c)\\ \end{array}$	$ \begin{array}{c} 118\\ 1,391\\ 15\\ 147\\ 586\\ 71\\ 41\\ 39\\ 28\\ 7\\ 16\\ 2\\ 21\\ 2\\ 3,935\\ 582\\ 4\\ 99\\ 150\\ \end{array} $
	Р	96	96	0	0	100.0	00(0)	150

PORTFOLIO/AGENCY Officer/Designation	Applic. Type Personal / Non Personal	No. of Docs considered	Access in Full	Access in Part	Access Refused	% of Docs held Released in Full or Part	Pro Invoked	visions No. of Times
AGENCY TOTAL		77,326	68,213	1,591	7,522	90.3		
DARLING DOWNS-MORETON RABBIT BOA	RD							
MACKENZIE R, ADMIN MANAGER FOI	Ν	3	3	0	0	100.0		
AGENCY TOTAL		3	3	0	0	100.0		
ENERGEX LIMITED								
METCALF K, FOI CO-ORDINATOR	Р	270	262	0	8	97.0	45(1)(c) 40(c)	4 4
	Ν	470	244	2	224	52.3	40(c) 43(1) 45(1)(c) 11A	4 12 2 210
AGENCY TOTAL		740	506	2	232	68.6		
ERGON ENERGY CORPORATION LIMITED								
BULLOCK T, FOI OFFICER	Ν	153	125	3	25	83.7	45(1)(b) 44(1)	25 3
BARNES S, A/FOI OFFICER	Р	64	48	16	0	100.0	44(1)	16
AGENCY TOTAL		217	173	19	25	88.5		
PORTFOLIO TOTAL		78,492	69,094	1,612	7,786	90.1		

PORTFOLIO/AGENCY Officer/Designation	Applic. Type Personal / Non Personal	No. of Docs considered	Access in Full	Access in Part	Access Refused	% of Docs held Released in Full or Part	Pro Invoked	visions No. of Times
POLICE QUEENSLAND POLICE SERVICE								
FRASER I P, ACTING SNR ADMIN OFFICER	Ν	291	164	122	5	98.3	42(1)(e) 44(1)	3 117
	Ρ	326	153	124	49	85.0	42(1)(d) 44(1)	19 148
GOULD T R, SENIOR SERGEANT	N P	6 8	5 6	1 2	0 0	100.0 100.0	44(1) 44(1)	2 2
MARMO A, SENIOR ADMIN OFFICER	Ν	13,534	7,607	3,668	2,259	83.3	$\begin{array}{c} 22(a)\\ 22(b)\\ 28(2)\\ 36(1)(c)\\ 40(c)\\ 41(1)\\ 42(1)(a)\\ 42(1)(b)\\ 42(1)(b)\\ 42(1)(c)\\ 43(1)\\ 44(1)\\ 45(1)(c)\\ 46(1)(a)\\ 46(1)(b) \end{array}$	230 32 9 6 8 34 931 2 73 67 70 4,337 6 353 1
	Ρ	5,990	3,648	2,005	337	94.4	22(a) 41(1) 42(1)(a) 42(1)(b)	5 6 154 3

PORTFOLIO/AGENCY Officer/Designation	Applic. Type Personal / Non Personal	No. of Docs considered	Access in Full	Access in Part	Access Refused	% of Docs held Released in Full or Part	Pro Invoked	visions No. of Times
							42(1)(d) 42(1)(e) 42(1)(h) 43(1) 44(1) 46(1)(a) 46(1)(b)	16 18 3 6 2,095 10 2
OWEN J L, SENIOR SERGEANT	Ν	6,104	2,793	1,075	2,236	63.4	41(1) 42(1)(a) 42(1)(d) 42(1)(e) 44(1) 44(3) 46(1)(a)	43 150 47 5 3,154 2 1
	Ρ	3,971	2,776	673	522	86.9	$\begin{array}{c} 40(1)(d) \\ 27(3) \\ 41(1) \\ 42(1)(a) \\ 42(1)(b) \\ 42(1)(d) \\ 42(1)(e) \\ 42(1)(h) \\ 44(1) \\ 46(1)(b) \end{array}$	15 218 331 1 4 3 1 635 1
REYNOLDS, ACTING INSPECTOR	N P	373 61	335 24	38 37	0 0	100.0 100.0	44(1) 44(1)	38 37
SHILLINGTON R J, A/SNR ADMIN OFFICER	N P	4 11	2 9	2 0	0 2	100.0 81.8	42(1)(a)	2
SMITH B F, SNR ADMIN OFFICER	Ν	254	171	83	0	100.0	44(1)	83

PORTFOLIO/AGENCY Officer/Designation	Applic. Type Personal / Non Personal	No. of Docs considered	Access in Full	Access in Part	Access Refused	% of Docs held Released in Full or Part	Pro Invoked	visions No. of Times
	Р	197	76	119	2	99.0	44(1)	215
TRAPPETT S A, INSPECTOR	N	3,012 1,118	1,845	667	500	83.4 82.1	$\begin{array}{c} 22(b)\\ 28(3)\\ 36(1)(a)\\ 41(1)\\ 42(1)(a)\\ 42(1)(c)\\ 42(1)(c)\\ 42(1)(e)\\ 42(1)(e)\\ 42(1)(e)\\ 42(1)(a)\\ 45(1)(a)\\ 45(1)(b)\\ 50(c)\\ 22(b)\\ 40(c)\\ 41(1)\\ 42(1)(a)\\ 42(1)(e)\\ 43(1)\\ 44(1)\\ 46(1)(a)\\ \end{array}$	26 5 60 7 78 1 173 43 23 659 1 2 2 11 2 2 11 23 26 139 12 8 378 2
AGENCY TOTAL		35,260	20,164	8,984	6,112	82.7		
PORTFOLIO TOTAL		35,260	20,164	8,984	6,112	82.7		

PORTFOLIO/AGENCY Officer/Designation	Applic. Type Personal / Non Personal	No. of Docs considered	Access in Full	Access in Part	Access Refused	% of Docs held Released in Full or Part	Prov Invoked	visions No. of Times
PREMIER AND CABINET OFFICE OF THE PREMIER								
MCGREEVY D, DEPUTY CHIEF OF STAFF	N P	16 1	0 1	0 0	16 0	0.0 100.0	36(1)(a)(e)	16
LYE J, POLICY ADVISOR	Ν	211	191	12	8	96.2	44(1) 21	20 5
AGENCY TOTAL		228	192	12	24	89.5		
DEPT OF THE PREMIER & CABINET								
NORBURY D, A/COORDINATOR	Ν	0	0	0	0	0.0	21	1
CONWAY C, FOI COORDINATOR	Ν	20,814	2,247	104	18,463	11.3	$\begin{array}{c} 43(1)\\ 44(1)\\ 36(1)(a)\\ 36(1)(b)\\ 36(1)(c)\\ 36(1)(c)\\ 36(1)(e)\\ 36(1)(g)\\ 36(1)(g)\\ 37(1)(a)\\ 37(1)(c)\\ 37(1)(c)\\ 37(1)(f)\\ 37(1)(g)\\ 21\\ 46(1)(a)\\ 50\\ 30(3)(c)\\ \end{array}$	263 84 17,347 14 243 390 1,754 112 415 37 2 64 10 35 9 5 11 23

PORTFOLIO/AGENCY Officer/Designation	Applic. Type Personal / Non Personal	No. of Docs considered	Access in Full	Access in Part	Access Refused	% of Docs held Released in Full or Part	Pro Invoked	visions No. of Times
	Ρ	590	240	9	341	42.2	48(1) 41(1) 39(1)(b) 36(1)(a) 36(1)(e) 44(1) 43(1)	16 81 226 316 316 2 33
AGENCY TOTAL		21,404	2,487	113	18,804	12.1		
COMMISSION FOR CHILDREN & YOUNG P								
TAIT A, PRINCIPAL POLICY ADVISOR	Р	441	144	297	0	100.0	40(c) 42(1)(b) 42(1)(h) 44(1) 46(1)(a)	3 1 2 8 3
AGNCY TOTAL		441	144	297	0	100.0		
QUEENSLAND OMBUDSMAN								
BARAKIN D, SENIOR INVESTIGATOR	N P	726 278	677 278	49 0	0 0	100.0 100.0	44(1)	49
KING F, DEPUTY OMBUDSMAN	Ν	299	299	0	0	100.0		
WOODBURY G, A/ASSIST OMBUDSMAN	Ν	785	299	8	478	39.1	44(1) 22(a)	19 188
	Р	145	117	12	16	89.0	43(1)	308
JOHNSON T, INVESTIGATOR	Р	7	0	0	7	0.0	39(1)(a)	7

PORTFOLIO/AGENCY Officer/Designation	Applic. Type Personal / Non Personal	No. of Docs considered	Access in Full	Access in Part	Access Refused	% of Docs held Released in Full or Part	Pro Invoked	visions No. of Times
MCANALAN R, SENIOR INVESTIGATOR	Ν	9	9	0	0	100.0		
JOHNSON T, MANAGER	Ν	31	31	0	0	100.0		
MILL A, INVESTIGATOR	Р	399	371	12	16	96.0	44(1) 43(1)	20 8
TROTTER L, INVESTIGATOR	Р	1	1	0	0	100.0	43(1)	0
AGENCY TOTAL		2,680	2,082	81	517	80.7		
QUEENSLAND AUDIT OFFICE								
MANERA V, DEPUTY AUDITOR-GENERAL	Ν	38	11	25	2	94.7	39(2)	27
AGENCY TOTAL		38	11	25	2	94.7		
OFFICE OF PUBLIC SERVICE, MERIT AND E	QUITY							
POPE S, A/MANAGER	Ν	457	436	8	13	97.2	43(1)	19
AGENCY TOTAL		457	436	8	13	97.2		
PORTFOLIO TOTAL		25,248	5,352	536	19,360	23.3		
PRIMARY INDUSTRIES & FISHERIES DEPARTMENT OF PRIMARY INDUSTRIES &	FISHERIES							
MAYNE B, PROJECT OFFICER	Ν	197	2	4	191	3.0	43(1)	191
MERKOURIOU E, SENIOR REVIEW OFFICE	R N	8,989	7,133	722	1,134	87.4	21 27(3) 36(1)(a)	22 172 4

PORTFOLIO/AGENCY Officer/Designation	Applic. Type Personal / Non Personal	No. of Docs considered	Access in Full	Access in Part	Access Refused	% of Docs held Released in Full or Part	Pro Invoked	visions No. of Times
							41(1) 42(1)(a) 43(1) 44(1) 45(1)(b) 50(c)	5 40 415 428 326 4
	Р	80	80	0	0	100.0		
HOLZ K, PRINCIPAL LEGAL OFFICER	Ν	33	32	1	0	100.0	44(1)	1
CASSON N, A/SENIOR REVIEW OFFICER	Ν	214	194	20	0	100.0	44(1)	20
AGENCY TOTAL		9,513	7,441	747	1,325	86.1		
PORTFOLIO TOTAL		9,513	7,441	747	1,325	86.1		
PUBLIC WORKS DEPARTMENT OF PUBLIC WORKS								
MCKEMMISH K, FOI COORDINATOR	Ν	1,814	1,039	31	744	59.0	42(1)(a) 36(1)(a) 36(1)(c) 36(1)(e) 43(1) 45(1)(c) 44(1)	1 550 83 550 4 9 56
	Р	1,130	1,074	50	6	99.5	• • • • • • •	
AGENCY TOTAL		2,944	2,113	81	750	74.5		

PORTFOLIO/AGENCY Officer/Designation	Applic. Type Personal / Non Personal	No. of Docs considered	Access in Full	Access in Part	Access Refused	% of Docs held Released in Full or Part	Pro Invoked	visions No. of Times
DEPARTMENT OF HOUSING AND RACING								
MCKEMMISH K, FOI CO-ORDINATOR	N P	293 5,066	273 4,559	3 205	17 302	94.2 94.0	43(1) 44(1) 46(1)(a) 46(1)(b)	8 478 19 245
AGENCY TOTAL		5,359	4,832	208	319	94.0		
BUILDING SERVICES AUTHORITY								
HAYES L, EXEC MGR CORP SERVICES	N P	4,904 31,407	3,970 29,585	698 722	236 1,100	95.2 96.5	22(b) 41(1) 42(1)(e) 43(1) 44(1) 45(1)(b) 45(1)(c) 46(1)(a) 46(1)(b)	189 10 385 577 1,246 157 14 112 8
AGENCY TOTAL		36,311	33,555	1,420	1,336	96.3		
PORTFOLIO TOTAL		44,614	40,500	1,709	2,405	94.6		
STATE DEVELOPMENT DEPT OF STATE DEVELOPMENT								
FELSMAN K, ADMIN LAW COORDINATOR	Ν	2,910	1,426	148	1,336	54.1	36(1)(a) 36(1)(b) 36(1)(c)	705 95 91

PORTFOLIO/AGENCY Officer/Designation	Applic. Type Personal / Non Personal	No. of Docs considered	Access in Full	Access in Part	Access Refused	% of Docs held Released in Full or Part	Pro Invoked	visions No. of Times
	Ρ	404	333	71	0	100.0	$\begin{array}{c} 36(1)(e)\\ 36(1)(f)\\ 38(a)\\ 41(1)\\ 43(1)\\ 44(1)\\ 45(1)(b)\\ 45(1)(c)\\ 46(1)(a)\\ 46(1)(b)\\ 50(c)\\ 21 \end{array}$	32 115 21 151 380 3 27 54 31 146 54 1
LEMM EX, ADMIN LAW COORDINATOR	N P	174 80	154 14	0 11	20 55	88.5 31.3	36(1)(a) 36(1)(c) 36(1)(e) 41(1) 43(1) 44(1) 50(c)	2 52 60 11 138 8 2
AGENCY TOTAL		3,568	1,927	230	1,411	60.5		
PORTFOLIO TOTAL		3,568	1,927	230	1,411	60.5		
TOURISM, FAIR TRADE AND WINE IN DTFTWID	IDUSTRY DEVI	ELOPMENT						
MOAR P, ADMIN LAW OFFICER	Ν	2,544	2,031	160	353	86.1	36(1)(a) 36(1)(f) 42(1)(a)	17 23 443

PORTFOLIO/AGENCY Officer/Designation	Applic. Type Personal / Non Personal	No. of Docs considered	Access in Full	Access in Part	Access Refused	% of Docs held Released in Full or Part	Provisions Invoked	No. of Times
	Ρ	405	330	9	66	83.7	42(1)(b) 43(1) 44(1) 45(1)(c) 46(1)(a) 22(a) 43(1) 44(1)	108 10 133 26 96 5 63 7
TOOHEY S, A/ADMIN LAW OFFICER	Ν	5,850	3,977	1,335	538	90.8	$\begin{array}{c} 22(a)\\ 36(1)(e)\\ 38(a)\\ 42(1)(a)\\ 45(1)(b)\\ 42(1)(d)\\ 42(1)(e)\\ 43(1)\\ 44(1)\\ 45(1)(a)\\ 45(1)(b)\\ 45(1)(c)\\ 46(1)(a)\\ 46(1)(b)\\ 50(c)\\ \end{array}$	42 1 3 200 171 26 41 140 1,251 3 23 274 141 103 1
	Р	291	215	4	72	75.3	43(1) 44(1) 46(1)(a)	69 1 3
MISKINIS R, ADMIN LAW OFFICER	Ν	2,351	1,643	520	188	92.0	42(1)(a) 42(1)(d) 42(1)(e) 43(1) 44(1)	33 11 6 69 598

PORTFOLIO/AGENCY Officer/Designation	Applic. Type Personal / Non Personal	No. of Docs considered	Access in Full	Access in Part	Access Refused	% of Docs held Released in Full or Part	Pro Invoked	visions No. of Times
	Р	76	76	0	0	100.0		
AGENCY TOTAL		11,517	8,272	2,028	1,217	89.4		
TOURISM QUEENSLAND								
TRAFFORD-WALKER L, FOI OFFICER	Ν	1	1	0	0	100.0		
AGENCY TOTAL		1	1	0	0	100.0		
PORTFOLIO TOTAL		11,518	8,273	2,028	1,217	89.4		
QUEENSLAND TRANSPORT OFFICE OF THE MINISTER								
CAMERON JM, ADMIN LAW COORDINATOR	Ν	0	0	0	0	0.0	21	0
BERMINGHAM L, S/ADVISOR ADMIN LAW	Ν	3	3	0	0	100.0		
HALL N, SNR ADMIN LAW COORDINATOR	Ν	77	77	0	0	100.0		
AGENCY TOTAL		80	80	0	0	100.0		
DEPARTMENT OF MAIN ROADS								
BURNS B, ADMIN LAW COORDINATOR	Ν	450	424	26	0	100.0	44(1) 45(1)(c)	10 16
HEALEY GJ, MANAGER FOI AND PRIVACY	Ν	45	1	0	44	2.2	21 36(1)(a) 43(1) 50(c)	0 40 2 2

PORTFOLIO/AGENCY Officer/Designation	Applic. Type Personal / Non Personal	No. of Docs considered	Access in Full	Access in Part	Access Refused	% of Docs held Released in Full or Part	Pro Invoked	visions No. of Times
CAMERON JM, ADMIN LAW COORDINATOR	Ν	4,843	1,802	77	2,964	38.8	21 38(a) 38(b) 41(1) 44(1) 45(1)(b) 45(1)(c)	0 10 217 2,924 29 6 56
	Р	85	85	0	0	100.0	45(1)(0)	50
CAMERON JM, ADMIN LAW COORDINATOR	Р	9	9	0	0	100.0	21	0
MCCUSKER J, ADMIN LAW COORDINATOR	Ν	132	132	0	0	100.0		
BERMINGHAM L, SNR ADV ADMIN LAW	Ν	5,688	5,092	126	470	91.7	22(a) 36(1)(e) 36(1)(g) 37(1)(b) 37(1)(g) 43(1) 44(1) 45(1)(c) 50(c)	1 17 45 7 25 388 59 52 2
HALL N, SNR ADMIN LAW COORDINATOR	Ν	1,137	1,076	32	29	97.4	21 36(1)(c) 36(1)(e) 36(1)(f) 36(1)(g) 38(b) 43(1) 44(1)	0 2 10 4 5 5 6 15

PORTFOLIO/AGENCY Officer/Designation	Applic. Type Personal / Non Personal	No. of Docs considered	Access in Full	Access in Part	Access Refused	% of Docs held Released in Full or Part	Pro Invoked	visions No. of Times
							45(1)(c) 50(c)	4 10
DANDO RC, PRIVACY CONTACT OFFICER	Ν	785	497	15	273	65.2	43(1) 45(1)(c)	273 15
AGENCY TOTAL		13,174	9,118	276	3,780	71.3		
QUEENSLAND TRANSPORT								
BURNS B, ADMIN LAW COORDINATOR	Ν	577	531	46	0	100.0	21 44(1)	0 46
BURNS B, ADMIN LAW COORDINATOR	Ρ	175	156	15	4	97.7	22(a) 44(1)	2 17
HEALEY GJ, MANAGER FOI AND PRIVACY	Ν	2,069	1,869	48	152	92.7	21 40(c) 43(1) 44(1) 48(1)	0 109 6 4 83
	Р	7	7	0	0	100.0	40(1)	00
CAMERON JM,ADMIN LAW COORDINATOR	Ν	2,935	2,439	220	276	90.6	11A 21 22(a) 41(1) 43(1) 44(1) 44(3) 45(1)(c)	6 0 30 3 203 1 243
	Р	52	52	0	0	100.0	21	0

PORTFOLIO/AGENCY Officer/Designation	Applic. Type Personal / Non Personal	No. of Docs considered	Access in Full	Access in Part	Access Refused	% of Docs held Released in Full or Part	Pro Invoked	visions No. of Times
MCCUSKER J, ADMIN LAW COORDINATOR	Ν	43	41	2	0	100.0	21	0
BERMINGHAM L, S/ADVISOR ADMIN LAW	Ν	3,365	2,584	141	640	81.0	$\begin{array}{c} 44(1) \\ 11A \\ 21 \\ 22(a) \\ 22(b) \\ 22(c) \\ 36(1)(c) \\ 36(1)(g) \\ 37(1)(g) \\ 37(1)(g) \\ 38(b) \\ 41(1) \\ 44(1) \\ 44(1) \\ 45(1)(b) \\ 45(1)(c) \\ 46(1)(a) \\ 50(c) \end{array}$	2 6 0 4 1 198 4 6 5 4 4 15 84 2 377 70 1
	Р	7	5	0	2	71.4	22(a)	2
HALL N, SNR ADMIN LAW COORDINATOR	N	2,567	1,738	112	717	72.1	11A 21 22(a) 22(b) 36(1)(a) 36(1)(g) 38(b) 41(1) 42(1)(e) 43(1) 44(1) 45(1)(c) 50(c)	34 0 0 113 323 117 1 113 1 6 114 74 46
	Ч	40	40	U	U	100.0		

PORTFOLIO/AGENCY Officer/Designation	Applic. Type Personal / Non Personal	No. of Docs considered	Access in Full	Access in Part	Access Refused	% of Docs held Released in Full or Part	Pro Invoked	visions No. of Times
DANDO RC, PRIVACY OFFICER	Ν	488	432	52	4	99.2	21 42(1)(b) 44(1) 46(1)(a)	5 52 5
	Р	10	10	0	0	100.0	21	0
AGENCY TOTAL		12,335	9,904	636	1,795	85.4		
TOWNSVILLE PORT AUTHORITY								
KING R, CORP SERV OFFICER - FOI	Р	63	63	0	0	100.0		
YOUNG D, CORP SERV OFFICER - FOI	Ν	26	26	0	0	100.0		
AGENCY TOTAL		89	89	0	0	100.0		
QUEENSLAND RAIL								
ROWE C, LAWYER	Р	3	0	2	1	66.7	11(1)(q) 44(1)	1 2
MAKEDONA F, LAWYER	Ν	255	213	28	14	94.5	44(1) 46(1)(a)	32 14
	Р	121	66	17	38	68.6	46(1)(a) 44(1) 46(1)(a)	29 38
MCCARTHY T, FOI COORDINATOR	Ν	8,908	5,587	227	3,094	65.3	11(1)(q) 27(3) 43(1) 44(1) 45(1)(b) 46(1)(a)	3,041 51 11 201 2 5
	Р	4,020	3,827	114	79	98.0	11(1)(q)	4

PORTFOLIO/AGENCY Officer/Designation	Applic. Type Personal / Non Personal	No. of Docs considered	Access in Full	Access in Part	Access Refused	% of Docs held Released in Full or Part	Pro Invoked	ovisions No. of Times
							21 43(1) 44(1) 46(1)(a) 46(1)(b)	1 3 149 13 24
AGENCY TOTAL		13,307	9,693	388	3,226	75.8		
PORTFOLIO TOTALS		38,985	28,884	1,300	8,801	77.4		
TREASURY TREASURER								
NOON A, MINISTERIAL ADVISOR	Ν	88	25	7	56	36.4	28(5) 36(1)(c) 44(1) 48	0 4 59 32
AGENCY TOTAL		88	25	7	56	36.4		
TREASURY DEPARTMENT								
POWER V, SENIOR POLICY OFFICER	P N	2 24	0 0	2 0	0 24	100.0 0.0	48 48	2 24
SPARKES R, SENIOR POLICY OFFICER	Ν	3	3	0	0	100.0		
TUNNEY R, FOI OFFICER	P N	207 2,868	207 1,071	0 1,364	0 433	100.0 84.9	36(1)(a) 36(1)(f) 36(1)(g) 37(1)(e) 40(d)	155 13 1 2 45

PORTFOLIO/AGENCY Officer/Designation	Applic. Type Personal / Non Personal	No. of Docs considered	Access in Full	Access in Part	Access Refused	% of Docs held Released in Full or Part	Pro Invoked	visions No. of Times
							42(1)(e) 42(1)(f) 42(1)(g) 42(1)(h) 43 44(1) 45(1)(b) 45(1)(c)	20 20 20 14 796 5 1,210
CRANITCH M, PRINCIPAL INFORMATION MANAGEMENT OFFICER	Ν	79	79	0	0	100.0	28(5)	0
BYRNE K, A/SENIOR POLICY OFFICER	P N	46 8	22 8	15 0	9 0	80.4 100.0	44(1)	24
SCHWEDE K, SENIOR POLICY OFFICER	Ρ	69	31	22	16	76.8	42(1)(b) 46(1)(b) 48	3 7 22
	Ν	498	155	19	324	34.9	38(a) 41 42(1)(b) 43 44(1) 45(1)(b) 45(1)(c) 46(1)(b) 48	33 31 140 122 29 1 93 1 2
COTTLE G, FOI COORDINATOR	P N	14 605	0 40	10 6	4 559	71.4 7.6	40(c) 22(a) 28(5) 36(1)(c)	14 0 0 539

PORTFOLIO/AGENCY Officer/Designation	Applic. Type Personal / Non Personal	No. of Docs considered	Access in Full	Access in Part	Access Refused	% of Docs held Released in Full or Part	Pro Invoked	visions No. of Times
							36(1)(e) 38(b) 43 45(1)(b) 45(1)(c) 45(3)	536 1 8 9 7 12
AGENCY TOTAL		4,423	1,616	1,438	1,369	69.0	- (-)	
BOARD OF TRUSTEES OF GOVERNMENT	OFFICERS SUPER	RFUND						
TUNNEY R, FOI OFFICER	Р	153	150	3	0	100.0	44(1)	3
AGENCY TOTAL		153	150	3	0	100.0		
BOARD OF TRUSTEES OF STATE PUBLIC	SECTOR SUPER F	UND						
COTTLE G, FOI COORDINATOR	Р	263	200	48	15	94.3	43 44(1)	63 48
TUNNEY R, FOI OFFICER	Р	10	10	0	0	100.0		
AGENCY TOTAL		273	210	48	15	94.5		
INSURANCE COMMISSIONER								
BOTT G, MGR SYSTEMS AND FINANCE	Р	37	31	1	5	86.5	43 44(1) 45(1)(c)	4 2 1
	Ν	30	27	1	2	93.3	43 44(1) 45(1)(c)	1 2 2
AGENCY TOTAL		67	58	2	7	89.6		

PORTFOLIO/AGENCY Officer/Designation	Applic. Type Personal / Non Personal	No. of Docs considered	Access in Full	Access in Part	Access Refused	% of Docs held Released in Full or Part	Pro Invoked	visions No. of Times
GOLDEN CASKET LOTTERY CORPORATION	٨							
THORBURN B, CHIEF EXECUTIVE	Р	21	7	12	2	90.5	43 44	2 1
ROBINSON D, HEAD OF RETAIL	Ν	36	28	1	7	80.6	45(1)(a) 45(1)(b) 45(1)(c) 45(3) 41	1 8 3 3
AGENCY TOTAL		57	35	13	9	84.2		
THE REGISTRAR OF CO-OPERATIVE HOUS	ING SOCIETIES							
ANGUS S, FOI OFFICER	Ν	28	25	0	3	89.3	43	3
AGENCY TOTAL		28	25	0	3	89.3		
PORTFOLIO TOTAL		5,089	2,119	1,511	1,459	71.3		
GRAND TOTAL		1,052,818	858,638	86,121	108,059	89.7		

PORTFOLIO/AGENCY Officer/Designation	Applic. Type Personal / Non Personal	No. of Docs considered	Access in Full	Access in Part	Access Refused	% of Docs held Released in Full or Part	Pro Invoked	ovisions No. of Times
ATHERTON SHIRE COUNCIL STARK, P, CEO DECISION MAKER	P N	55 356	53 341	0 0	2 15	96.4 95.8	43(1) 43(1) 44(1) 22	2 11 3 1
BANANA SHIRE COUNCIL GARRETT V, RECORDS MGMT COORDINATOF	Ν	8	8	0	0	100.0		
SLEEMAN T, FOI DECISION MAKER	Ν	4	4	0	0	100.0		
BEAUDESERT SHIRE COUNCIL HEAD Z, FOI DECISION MAKER	Ν	5,506	5,197	304	5	99.9	42(1)(b) 43(1) 44(1) 46(1)(b)	67 45 190 9
BOONAH SHIRE COUNCIL PENNELL D, FOI DECISION MAKER	Ν	1	0	1	0	100.0	44	1
BOORINGA SHIRE COUNCIL MANSFIELD T, FOI DECISION MAKER	Ν	150	150	0	0	100.0	21	1
BOWEN SHIRE COUNCIL FINDLAY J, FOI DECISION MAKER	Р	57	52	5	0	100.0	42(1)(b)	5
BRISBANE CITY COUNCIL FILIA P, A/FOI MANAGER	Ν	1,865	1,850	2	13	99.3	42(1)(b) 43(1) 44(1)	2 13 2
	Р	76	52	23	1	98.7	44(1) 22(a) 42(1)(b) 44(1)	1 23 23

PORTFOLIO/AGENCY Officer/Designation	Applic. Type Personal / Non Personal	No. of Docs considered	Access in Full	Access in Part	Access Refused	% of Docs held Released in Full or Part	Pro Invoked	visions No. of Times
WESENER P, FOI MANAGER	Ν	50,578	47,664	1,122	1,792	96.5	$\begin{array}{c} 21\\ 35/(s42)\\ 40(c)\\ 41(1)\\ 42(1)(a)\\ 42(1)(b)\\ 43(1)\\ 43(1)\\ 44(1)\\ 45(1)(b)\\ 45(1)(c)\\ 45(3)\\ 46(1)(a)\\ 46(1)(b) \end{array}$	25 2 30 516 125 720 695 948 581 833 68 587 21
	Ρ	2,926	2,487	380	59	98.0	21 35/(s42) 42(1)(b) 42(1)(d) 42(1)(e) 43(1) 44(1) 46(1)(a) 46(1)(b)	4 2 371 24 24 12 406 42 37
BROADSOUND SHIRE COUNCIL LYONS M, FOI DECISION MAKER	Ν	57	57	0	0	100.0		
BUNDABERG CITY COUNCIL CLERKE J, FOI DECISION MAKER	Ν	3,170	0	0	3,170	0.0	22(b) 27 51 30(3)(c) 45(1) 45(1)(c)(ii)	112 3,170 3,170 1,280 2,823 3,170

PORTFOLIO/AGENCY Officer/Designation	Applic. Type Personal / Non Personal	No. of Docs considered	Access in Full	Access in Part	Access Refused	% of Docs held Released in Full or Part	Prc Invoked	ovisions No. of Times
							49	3,170
BURDEKIN SHIRE COUNCIL MULCAHY D, FOI DECISION MAKER	Ν	117	117	0	0	100.0		
CABOOLTURE SHIRE COUNCIL GARNETT A , FOI DECISION MAKER	Ν	39,530	39,456	65	9	100.0	27(3) 39(a) 42(1)(b) 43(1) 44(1)	7 1 51 5 14
CAIRNS CITY COUNCIL BONATO S, FOI DECISION MAKER	Р	128	74	47	7	94.5	44(1) 42(1) 42(1)(b)	54 54 54
	Ν	2,852	2,558	181	113	96.0	44(1) 431) 42(1)(b) 42(1) 42(1)(g)	294 294 294 294 294
CALOUNDRA CITY COUNCIL WOODLEY R, FOI COORDINATOR/ DECISION MAKER	P N	5 1,057	2 916	3 136	0 5	100.0 99.5	42(1)(b) 49 43(1) 42(1)(b) 34(1)(b)	3 9 5 127 1
CAMBOOYA SHIRE COUNCIL SLADER I, FOI DECISION MAKER	Ν	639	18	621	0	100.0		
CARPENTARIA SHIRE COUNCIL APPLEBY, ALISON ,CEO	Р	1	0	0	1	0.0	44(1)	1

PORTFOLIO/AGENCY Officer/Designation	Applic. Type Personal / Non Personal	No. of Docs considered	Access in Full	Access in Part	Access Refused	% of Docs held Released in Full or Part	Pro Invoked	visions No. of Times
CHINCHILLA SHIRE COUNCIL THORNTON T, FOI OFFICER	N	2	2	0	0	100.0		
CLIFTON SHIRE COUNCIL GURNEY R, DEPUTY CEO	N	55	55	0	0	100.0		
COOK SHIRE COUNCIL LOOSER HJ, DECISION MAKER	N	144	133	0	11	92.4	43(1)	11
COOLOOLA SHIRE COUNCIL MANSON C, FOI COORDINATOR	Ν	808	718	18	72	91.1	43(1) 41(1)(a)(i) 41(1)(a)(i) 41(a)(b) 22(b)	60 12 16 12 8
CROWNS NEST SHIRE COUNCIL YOUNG A, FOI COORDINATOR	P N	1 8	1 8	0 0	0 0	100.0 100.0		
DALBY TOWN COUNCIL TUPPACK IJ, FOI COORDINATOR	N	346	346	0	0	100.0		
DOUGLAS SHIRE COUNCIL GUTHRIE J , FOI COORDINATOR	N	1,418	1,315	63	40	97.2	22(c) 43(1) 44(1) 46(1)(b) 22(a)	10 23 7 14 49
EACHAM SHIRE COUNCIL FAIGNEIZ N, FOI DECISION MAKER	Ν	12	4	8	0	100.0	42(1)(f)	8

PORTFOLIO/AGENCY Officer/Designation	Applic. Type Personal / Non Personal	No. of Docs considered	Access in Full	Access in Part	Access Refused	% of Docs held Released in Full or Part	Prc Invoked	ovisions No. of Times
ESK SHIRE COUNCIL MCLEOD P, RECORDS TEAM LEADER	P N	150 24	105 15	0 9	45 0	70.0 100.0	41(1)(a) 42(1)(b)	45 9
FITZROY SHIRE COUNCIL WOOD C, FOI OFFICER	Ν	4	0	4	0	100.0	44(1)	4
GATTON SHIRE COUNCIL HARRISON T, COORDINATOR	Ν	205	205	0	0	100.0		
GLADSTONE CITY COUNCIL WORMALD K, CEO	Ν	124	107	17	0	100.0	42(1)(b)	17
GOLD COAST CITY COUNCIL WEBBER B, FOI DECISION MAKER	Ν	30,498	29,587	206	705	97.7	42(1)(b) 42(1)(g) 43(1) 44(1) 45(1)(b) 45(1)(c) 49	154 3 642 21 36 39 43
	Р	1,461	1,268	143	50	96.58	49 42(1)(a) 42(1)(b) 43(1)	43 1 181 54
JOHNSON K, A/FOI DECISION MAKER	Ν	16,780	15,704	112	964	94.3	42(1)(b) 42(1)(g) 43(1) 44(1) 46(1)(a)	414 116 360 1,016 8
	Р	97	91	6	0	100.0	40(1)(a) 42(1)(b)	6

PORTFOLIO/AGENCY Officer/Designation	Applic. Type Personal / Non Personal	No. of Docs considered	Access in Full	Access in Part	Access Refused	% of Docs held Released in Full or Part	Pro Invoked	ovisions No. of Times
GOONDIWINDI TOWN COUNCIL CLEARY P, CEO DECISION MAKER	Ν	10	10	0	0	100.0		
HERVEY BAY SHIRE COUNCIL SHANG S, FOI OFFICER	P N	4 216	4 200	0 16	0 0	100.0 100.0	44(1) 43(1)	15 1
MEHNET J, A/FOI OFFICER	Ν	259	255	0	4	98.5	44(1)	4
INGLEWOOD SHIRE COUNCIL HAYWARD M, CEO	Ν	5	2	2	1	80.0	42(1)	1
IPSWICH CITY COUNCIL MILLER E, FOI COORDINATOR	Ν	2,449	1,312	1,131	6	99.8	44(1) 46(1)(a) 45(1)(c)(i) 43(1) 44 42(1)(a)	1,084 3 9 3 31 2
ISIS SHIRE COUNCIL JOOSEN C, FOI DECISION MAKER	Ν	367	351	0	16	95.6	43(1)	16
JONDARYAN SHIRE COUNCIL CASS N, CEO	Ν	31	31	0	0	100.0		
KILKIVAN SHIRE COUNCIL CURRIE RC, CEO	Ν	2	2	0	0	100.0		
KINGAROY SHIRE COUNCIL WALL D, DIRECTOR OF ADMIN & FINANCE	Ν	1	1	0	0	100.0		

PORTFOLIO/AGENCY Officer/Designation	Applic. Type Personal / Non Personal	No. of Docs considered	Access in Full	Access in Part	Access Refused	% of Docs held Released in Full or Part	Prc Invoked	ovisions No. of Times
LAIDLEY SHIRE COUNCIL MILTON A, FOI DECISION MAKER	Ν	148	119	13	16	89.2	43(1) 42(1)(c)	16 13
LIVINGSTONE SHIRE COUNCIL HINE L, FOI DECISION MAKER	N	33	27	0	6	81.8	44	6
MURPHY G, FOI DECISION MAKER	Ν	60	47	0	13	78.3	44	13
FRANKS P, FOI DECISION MAKER	Ν	4	4	0	0	100.0		
LOGAN CITY COUNCIL LAWSON C, SNR GOVERNANCE OFFICER	Ν	585	571	14	0	100.0	42(1)(b) 44(1) 46(1)(a) 46(1)(b)	11 14 4 7
OBERHARDT J, FOI DECISION MAKER	Ν	4,536	3,763	319	454	90.0	22(a) 41(1) 42(1)(a) 42(1)(b) 43(1) 44(1) 46(1)(a) 46(1)(b)	1 28 9 331 399 339 2 343
	Р	419	418	1	0	100.0	42(1)(b)	1
MACKAY CITY COUNCIL MCKENDRY D, ADMIN MANAGER	Ν	932	77	4	851	8.7	42(1)(b) 39(1) 22	4 9 842

PORTFOLIO/AGENCY Officer/Designation	Applic. Type Personal / Non Personal	No. of Docs considered	Access in Full	Access in Part	Access Refused	% of Docs held Released in Full or Part	Pro Invoked	ovisions No. of Times
MAREEBA SHIRE COUNCIL ADAMS K, RECORDS MANAGER OFFICER	Ν	485	451	34	0	100.0	43(1)	50
MAROOCHY SHIRE COUNCIL EGGINS S, FOI DECISION MAKER	Ν	2,054	1,890	22	142	93.1	42(1)(a) 43(1) 44(1) 45(1)(c) 46(1)(a) 46(1)(b)	4 155 1 1 4
MARYBOROUGH CITY COUNCIL COCHRANE P, FOI DECISION MAKER	Ν	604	494	110	0	100.0	42(1)(b)	110
MIRANI SHIRE COUNCIL WARE F, FOI OFFICER	Ν	33	12	14	7	78.8	46(1)(a) 44(1)	15 22
MIRIAM VALE SHIRE COUNCIL THOMAS L, CEO	Ν	29	29	0	0	100.0		
MOUNT ISA CITY COUNCIL DAISY D, FOI DECISION MAKER	P N	2 57	2 48	0 1	0 8	100.0 86.0	32	1
MURWEH SHIRE COUNCIL POLGLASE N, FOI DECISION MAKER	Ν	1	1	0	0	100.0		
NOOSA SHIRE COUNCIL HARRIS B, RECORDS MANAGER	Ν	418	324	2	92	78.0	36(1)(b) 41(1) 42(1)(a) 46(1)(a)	76 11 2 5

PORTFOLIO/AGENCY Officer/Designation	Applic. Type Personal / Non Personal	No. of Docs considered	Access in Full	Access in Part	Access Refused	% of Docs held Released in Full or Part	Pro Invoked	ovisions No. of Times
PAROO SHIRE COUNCIL WHITE AS, CEO	N	86	86	0	0	100.0		
PINE RIVERS SHIRE COUNCIL GARSKE R, FOI DECISION MAKER	P N	97 47,570	97 47,124	0 39	0 407	100.0 99.1	41 42(1)(b) 42(1)(c) 42(1)(e) 42(1)(d) 43 44(1)	130 22 22 14 14 277 3
PITTSWORTH SHIRE COUNCIL ASHTON R FOI DECISION MAKER	Ν	119	119	0	0	100.0		
REDCLIFFE CITY COUNCIL FITZGERALD S, FOI DECISION MAKER	Ν	21	10	3	8	61.9	42(1)(b)	11
REDLAND SHIRE COUNCIL MEYERS G, FOI COORDINATOR	Ν	505	358	105	42	91.7	41(1) 43(1) 44(1) 46(1)(b)	4 13 108 22
ROCKHAMPTON CITY COUNCIL WILLIAMS J, TEAM LEADER RECORDS	Ν	62	12	48	2	96.8	42(1)(b)	48
ROSALIE SHIRE COUNCIL ENGLER R, FOI DECISION MAKER	Ν	16	16	0	0	100.0		

PORTFOLIO/AGENCY Officer/Designation	Applic. Type Personal / Non Personal	No. of Docs considered	Access in Full	Access in Part	Access Refused	% of Docs held Released in Full or Part	Pro Invoked	ovisions No. of Times
TARA SHIRE COUNCIL GREET P, DEPUTY CEO	Ρ	1	0	1	0	100.0	41(1)	1
THURINGOWA CITY COUNCIL HASANDEDIC K, FOI DECISION MAKER	N P	24 87	13 47	5 29	6 11	75.0 87.4	44(1) 42(1)(b) 43(1) 44(1)	5 29 11 1
TOOWOOMBA CITY COUNCIL BERGHOFER S, CORP INFO OFFICER	Р	57	47	4	6	89.5	40(c) 41(1) 44(1)	10 6 1 1
	Ν	234	183	44	7	97.0	46(1)(b) 44(1) 46(1)(a) 46(1)(b)	38 7 6
TOWNSVILLE CITY COUNCIL ANDERSON G, FOI COORDINATOR	Ν	2,942	2,529	1	412	86.0	45(1)(b) 41(1) 43(1) 42(1)(b)	5 49 58 1
GREENWOOD T, A/FOI COORDINATOR	Ν	19	19	0	0	100.0	12(1)(0)	
WARWICK SHIRE COUNCIL FLURI L, FOI DECISION MAKER	N	362	362	0	0	100.0		
WHITSUNDAY SHIRE COUNCIL ROYDEN J, FOI DECISION MAKER	Ν	400	98	0	302	24.5	28(2)(a) 46(1)(b) 41(1)	302 302 302
PORTFOLIO TOTAL		227,621	212,285	5,438	9,898	95.7		
GRAND TOTAL		227,621	212,285	5,438	9,898	95.7		

PORTFOLIO/AGENCY Application Number	Decision Officer	Review Officer	Decision	Act Provision
COMMUNITIES				
DEPARTMENT OF COMMUNITIES				
	MCVEIGH J	STOREY T	DECISION UPHELD ON REVIEW	44(1)
REFUSED ACCESS 5503	DONOVAN H	MANAGER FOI STOREY T	DECISION UPHELD ON REVIEW	42(1)(b)
REFUSED ACCESS	DONOVANIT	MANAGER FOI	DECISION OFFICE ON REVIEW	44(1)
5518	CAZZULINO A	STOREY T	DECISION UPHELD ON REVIEW	44(1)
REFUSED ACCESS		MANAGER FOI		
5519	DONOVAN H	STOREY T	DECISION UPHELD ON REVIEW	44(1)
REFUSED ACCESS		MANAGER FOI		
5657	DONOVAN H	STOREY T	DECISION UPHELD ON REVIEW	44(1)
REFUSED ACCESS		MANAGER FOI		42(1)(b)
5686	CAZZULINO A	CETKOWSKIT	DECISION UPHELD ON REVIEW	44(1)
THIRD PARTY		POLICY OFFICER		46(1)(b)
TOTAL	6			
TOTAL	6			
TOTAL CORRECTIVE SERIVCES	6			
	6			
CORRECTIVE SERIVCES	6 JONES M	THOMAS C	DECISION VARIED ON REVIEW	42(1)(h)
CORRECTIVE SERIVCES DEPARTMENT OF CORRECTIVE SERVICES 50.03.13.68 REFUSED ACCESS	JONES M	MGR FOI & PRIVACY		44(1)
CORRECTIVE SERIVCES DEPARTMENT OF CORRECTIVE SERVICES 50.03.13.68 REFUSED ACCESS 50.03.14.27		MGR FOI & PRIVACY THOMAS C	DECISION VARIED ON REVIEW DECISION UPHELD ON REVIEW	
CORRECTIVE SERIVCES DEPARTMENT OF CORRECTIVE SERVICES 50.03.13.68 REFUSED ACCESS 50.03.14.27 REFUSED ACCESS	JONES M YOUNG V	MGR FOI & PRIVACY THOMAS C MGR FOI & PRIVACY	DECISION UPHELD ON REVIEW	44(1) 44(1)
CORRECTIVE SERIVCES DEPARTMENT OF CORRECTIVE SERVICES 50.03.13.68 REFUSED ACCESS 50.03.14.27 REFUSED ACCESS 50.03.19.16	JONES M	MGR FOI & PRIVACY THOMAS C MGR FOI & PRIVACY LLOYD J		44(1)
CORRECTIVE SERIVCES DEPARTMENT OF CORRECTIVE SERVICES 50.03.13.68 REFUSED ACCESS 50.03.14.27 REFUSED ACCESS 50.03.19.16 REFUSED ACCESS	JONES M YOUNG V YOUNG V	MGR FOI & PRIVACY THOMAS C MGR FOI & PRIVACY LLOYD J PROJECT MGR PRIVACY	DECISION UPHELD ON REVIEW DECISION VARIED ON REVIEW	44(1) 44(1)
CORRECTIVE SERIVCES DEPARTMENT OF CORRECTIVE SERVICES 50.03.13.68 REFUSED ACCESS 50.03.14.27 REFUSED ACCESS 50.03.19.16 REFUSED ACCESS 50.03.2.102	JONES M YOUNG V	MGR FOI & PRIVACY THOMAS C MGR FOI & PRIVACY LLOYD J PROJECT MGR PRIVACY LLOYD J	DECISION UPHELD ON REVIEW	44(1) 44(1)
CORRECTIVE SERIVCES DEPARTMENT OF CORRECTIVE SERVICES 50.03.13.68 REFUSED ACCESS 50.03.14.27 REFUSED ACCESS 50.03.19.16 REFUSED ACCESS 50.03.2.102 THIRD PARTY	JONES M YOUNG V YOUNG V DRUMMOND J	MGR FOI & PRIVACY THOMAS C MGR FOI & PRIVACY LLOYD J PROJECT MGR PRIVACY LLOYD J PROJECT MGR PRIVACY	DECISION UPHELD ON REVIEW DECISION VARIED ON REVIEW DECISION VARIED ON REVIEW	44(1) 44(1) 42(1)(h)
CORRECTIVE SERIVCES DEPARTMENT OF CORRECTIVE SERVICES 50.03.13.68 REFUSED ACCESS 50.03.14.27 REFUSED ACCESS 50.03.19.16 REFUSED ACCESS 50.03.2.102 THIRD PARTY 50.03.23.17	JONES M YOUNG V YOUNG V	MGR FOI & PRIVACY THOMAS C MGR FOI & PRIVACY LLOYD J PROJECT MGR PRIVACY LLOYD J PROJECT MGR PRIVACY THOMAS C	DECISION UPHELD ON REVIEW DECISION VARIED ON REVIEW	44(1) 44(1) 42(1)(h) 44(1)
CORRECTIVE SERIVCES DEPARTMENT OF CORRECTIVE SERVICES 50.03.13.68 REFUSED ACCESS 50.03.14.27 REFUSED ACCESS 50.03.19.16 REFUSED ACCESS 50.03.2.102 THIRD PARTY 50.03.23.17 REFUSED ACCESS	JONES M YOUNG V YOUNG V DRUMMOND J YOUNG V	MGR FOI & PRIVACY THOMAS C MGR FOI & PRIVACY LLOYD J PROJECT MGR PRIVACY LLOYD J PROJECT MGR PRIVACY THOMAS C MGR FOI & PRIVACY	DECISION UPHELD ON REVIEW DECISION VARIED ON REVIEW DECISION VARIED ON REVIEW DECISION UPHELD ON REVIEW	44(1) 44(1) 42(1)(h)
CORRECTIVE SERIVCES DEPARTMENT OF CORRECTIVE SERVICES 50.03.13.68 REFUSED ACCESS 50.03.14.27 REFUSED ACCESS 50.03.19.16 REFUSED ACCESS 50.03.2.102 THIRD PARTY 50.03.23.17	JONES M YOUNG V YOUNG V DRUMMOND J	MGR FOI & PRIVACY THOMAS C MGR FOI & PRIVACY LLOYD J PROJECT MGR PRIVACY LLOYD J PROJECT MGR PRIVACY THOMAS C MGR FOI & PRIVACY THOMAS C	DECISION UPHELD ON REVIEW DECISION VARIED ON REVIEW DECISION VARIED ON REVIEW	44(1) 44(1) 42(1)(h) 44(1)
CORRECTIVE SERIVCES DEPARTMENT OF CORRECTIVE SERVICES 50.03.13.68 REFUSED ACCESS 50.03.14.27 REFUSED ACCESS 50.03.19.16 REFUSED ACCESS 50.03.2.102 THIRD PARTY 50.03.23.17 REFUSED ACCESS 50.03.4.29	JONES M YOUNG V YOUNG V DRUMMOND J YOUNG V	MGR FOI & PRIVACY THOMAS C MGR FOI & PRIVACY LLOYD J PROJECT MGR PRIVACY LLOYD J PROJECT MGR PRIVACY THOMAS C MGR FOI & PRIVACY	DECISION UPHELD ON REVIEW DECISION VARIED ON REVIEW DECISION VARIED ON REVIEW DECISION UPHELD ON REVIEW	44(1) 44(1) 42(1)(h) 44(1)

PORTFOLIO/AGENCY Application Number	Decision Officer	Review Officer	Decision	Act Provision
50.04.19.2	YOUNG V	LLOYD J	DECISION VARIED ON REVIEW	44(1)
REFUSED ACCESS 50.04.4.12 REFUSED ACCESS	YOUNG V	PROJECT MGR PRIVACY THOMAS C MGR FOI & PRIVACY	DEEMED CONFIRMED	
50.04.7.13 REFUSED ACCESS	YOUNG V	THOMAS C MGR FOI & PRIVACY	DEEMED CONFIRMED	
TOTAL	10			
CRIME AND MISCONDUCT COMMISSION				
CRIME AND MISCONDUCT COMMISSION				
676	KENZLER R	STEWART C	DEEMED CONFIRMED	
THIRD PARTY 707	KENZLER R	A/OFFICIAL SOLICITOR STEWART C	DEEMED CONFIRMED	
REFUSED ACCESS		A/OFFICIAL SOLICITOR	DEEMED CONTINUED	
708	KENZLER R	STEWART C	DECISION VARIED	
REFUSED ACCESS 716	KENZLER R	A/OFFICIAL SOLICITOR STEWART C	DECISION UPHELD	
THIRD PARTY		A/OFFICIAL SOLICITOR	DECISION OF HELD	
731	KENZLER R	STEWART C	DECISION UPHELD	
REFUSED ACCESS		A/OFFICIAL SOLICITOR		
TOTAL	5			
DATSIP & DISABILITY SERVICES				
DEPARTMENT OF ABORIGINAL & TORRES STRAIT 00054 FEES	ISLANDER POLICY ABBOTTS J	TONES P DIRECTOR & CLLO	DECISION UPHELD ON REVIEW	29A(1) 7(1) Regs
DISABILITY SERVICES				
00049 REFUSED ACCESS	RYAN N	TONES P DIRECTOR & CLLO	DECISION UPHELD AND REVIEW	43(1) 44(1) 45(1)(c)

PORTFOLIO/AGENCY Application Number	Decision Officer	Review Officer	Decision	Act Provision
				46(1)(a) 46(1)(b)
TOTAL	2			
EDUCATION AND THE ARTS DEPARTMENT OF EDUCATION				
2329 REFUSED ACCESS	KALAS S	EX L SENIOR POLICY OFFICER	DECISION UPHELD ON REVIEW	
2333 REFUSED ACCESS	KALAS S	EX L SENIOR POLICY OFFICER	DECISION UPHELD ON REVIEW	
2365 REFUSED ACCESS	KALAS S	EX L SENIOR POLICY OFFICER	DECISION UPHELD ON REVIEW	
2373 FEES AND CHARGES	KALAS S	EX L SENIOR POLICY OFFICER	DECISION UPHELD ON REVIEW	
2349 REFUSED ACCESS	KALAS S	EX L SENIOR POLICY OFFICER	DECISION UPHELD ON REVIEW	
2429 REFUSED ACCESS	KALAS S	EX L SENIOR POLICY OFFICER	DECISION UPHELD ON REVIEW	
2454 REFUSED ACCESS 2421	KALAS S KALAS S	EX L SENIOR POLICY OFFICER EX L	DECISION UPHELD ON REVIEW	44(4)
REFUSED ACCESS 2482	KALAS S	SENIOR POLICY OFFICER	DECISION VARIED ON REVIEW	44(1)
REFUSED ACCESS 2425	KALAS S	SENIOR POLICY OFFICER	DECISION UPHELD ON REVIEW	
THIRD PARTY 2425	KALAS S	SENIOR POLICY OFFICER	DECISION UPHELD ON REVIEW	
THIRD PARTY 2425	KALAS S	SENIOR POLICY OFFICER	DECISION UPHELD ON REVIEW	
THIRD PARTY		SENIOR POLICY OFFICER		
2425 THIRD PARTY	KALAS S	EX L SENIOR POLICY OFFICER	DECISION UPHELD ON REVIEW	

PORTFOLIO/AGENCY Application Number	Decision Officer	Review Officer	Decision	Act Provision
2398 REFUSED ACCESS	KALAS S	EX L SENIOR POLICY OFFICER	DECISION UPHELD ON REVIEW	
2235 REFUSED ACCESS	LAW P	FELSMAN K PRINCIPAL POLICY OFFICER	DECISION UPHELD ON REVIEW	
2223 REFUSED ACCESS	LAW P	FELSMAN K PRINCIPAL POLICY OFFICER	DECISION VARIED ON REVIEW	11(1)(a) 46(1)(a) 44(1)
2238 REFUSED ACCESS	MILL A	EX L SENIOR POLICY OFFICER	DECISION UPHELD ON REVIEW	
2310 REFUSED ACCESS	MILL A	EX L SENIOR POLICY OFFICER	DECISION UPHELD ON REVIEW	
2265 REFUSED ACCESS	MILL A	FELSMAN K PRINCIPAL POLICY OFFICER	DECISION VARIED ON REVIEW	44(1)
2232 REFUSED ACCESS	MILL A	FELSMAN K PRINCIPAL POLICY OFFICER		
2180 REFUSED ACCESS	MILL A	FELSMAN K PRINCIPAL POLICY OFFICER		44(1) 46(1)(a)
2150 THIRD PARTY	MILL A	WINDSOR C SENIOR POLICY OFFICER	DECISION UPHELD ON REVIEW	
2247 REFUSED ACCESS	MILL A	WINDSOR C SENIOR POLICY OFFICER	DECISION UPHELD ON REVIEW	
2411 REFUSED ACCESS	O'MEARA L	EX L SENIOR POLICY OFFICER	DECISION UPHELD ON REVIEW	
2372 REFUSED ACCESS	O'MEARA L	EX L SENIOR POLICY OFFICER	DECISION UPHELD ON REVIEW	
2352 REFUSED ACCESS	TURNER D	EX L SENIOR POLICY OFFICER	DECISION UPHELD ON REVIEW	
2107 REFUSED ACCESS	WINDSOR C	FELSMAN K PRINCIPAL POLICY OFFICER	DECISION VARIED ON REVIEW	25(2)(b)
QUEENSLAND STUDIES AUTHORITY REFUSED ACCESS	BANCROFT J	ROBERTS B AST DIR, INFO SERVICES	DECISION UPHELD ON REVIEW	

PORTFOLIO/AGENCY Application Number	Decision Officer	Review Officer	Decision	Act Provision
UNIVERSITY OF QUEENSLAND 2003/23 REFUSED ACCESS 2004/03 REFUSED ACCESS	DOBBIE J DOBBIE J	PORTER D SECRETARY AND REGISTRA PORTER D SECRETARY AND REGISTRA	DECISION UPHELD ON REVIEW	46(1) 41(1) 28(2)
CENTRAL QUEENSLAND UNIVERSITY 12/03/2004 REFUSED ACCESS	JONES W	WINDOW K REGISTRAR	DECISION UPHELD ON REVIEW	44(1)
GRIFFITH UNIVERSITY 03/1304 REFUSED ACCESS 01/1378 REFUSED ACCESS	MCANDREW A MCANDREW A	O'CONNOR I DEPUTY VICE CHANCELLOF O'CONNOR I DEPUTY VICE CHANCELLOF	DECISION VARIED ON REVIEW	40(c) 41(1)(a)(i) 41(1)(a)(ii) 44(1) 46(1)(a)
QUEENSLAND UNIVERSITY OF TECHNOLOGY 2003-03 THIRD PARTY 2003-04 REFUSED ACCESS	MEGGITT T MEGGITT T	DICKENSON C REGISTRAR DICKENSON C REGISTRAR	DECISION UPHELD ON REVIEW DECISION UPHELD ON REVIEW	46(1)(b) 43(1)
UNIVERSITY OF SOUTHERN QUEENSLAND 03/62 REFUSED ACCESS 04/67 FEES AND CHARGES	TURNER D TURNER D	TANZER S GENERAL MANAGER TANZER S GENERAL MANAGER	DECISION VARIED ON REVIEW DECISION UPHELD ON REVIEW	21 29(1)
TOTAL	37			

PORTFOLIO/AGENCY Application Number	Decision Officer	Review Officer	Decision	Act Provision
EMERGENCY SERVICES				
DEPARTMENT OF EMERGENCY SERVICES				
7904-INT1	HIGGINS L	CAULFIELD I	DECISION UPHELD ON REVIEW	
FEES		A/SENIOR LEGAL OFFICER		
7996-INT1	PATAMISE L	CAULFIELD I	DECISION UPHELD ON REVIEW	
FEES		A/SENIOR LEGAL OFFICER		
8121-INT1	HIGGINS L	REED D	DECISION UPHELD ON REVIEW	44(1)
REFUSED ACCESS		DIRECTOR, LEGAL AND LEG	SISLATIVE SERVICE	
8145-INT1	HIGGINS L	REED D	DECISION VARIED ON REVIEW	50(c)
THIRD PARTY		DIRECTOR, LEGAL AND LEG	SISLATIVE SERVICE	
8145-INT2	HIGGINS L	REED D	DECISION VARIED ON REVIEW	44(1)
THIRD PARTY		DIRECTOR, LEGAL AND LEG	SISLATIVE SERVICE	
8183-INT1	PATAMISE L	OUGLITCHININ G	DECISION VARIED ON REVIEW	44(1)
REFUSED ACCESS		MANAGER, FOI		
8229-INT1	HIGGINS L	CAULFIELD I	DECISION UPHELD ON REVIEW	
FEES		A/SENIOR LEGAL OFFICER		
TOTAL	7			
EMPLOYMENT AND TRAINING				
DEPARTMENT OF EMPLOYMENT AND TRAINING				
03-04/23/004	LAW P	REED D	DECISION VARIED ON REVIEW	46(1)
REFUSED ACCESS		DIRECTOR		
03-04/23/041	LAW P	TURNER W	DECISION UPHELD ON REVIEW	
REFUSED ACCESS		DIRECTOR		
TOTAL	2			
	_			
ENVIRONMENT				
ENVIRONMENTAL PROTECTION AGENCY				
03/0046	ABBOTTS J	SKIPPINGTON C	DECISION UPHELD ON REVIEW	40(c)
REFUSED ACCESS	,,,,,,,,,,,,,,,,,,,,,,,,,,,,,,,,,,,,,,,	A/ DIRECTOR GENERAL		10(0)

PORTFOLIO/AGENCY Application Number	Decision Officer	Review Officer	Decision	Act Provision
03/0050 THIRD PARTY	ABBOTTS J	SKIPPINGTON C A/ DIRECTOR GENERAL	DECISION VARIED ON REVIEW	
03/0071 REFUSED ACCESS	OUGLITCHININ G	SKIPPINGTON C A/ DIRECTOR GENERAL	DECISION UPHELD ON REVIEW	43(1)
03/0075 THIRD PARTY	ABBOTTS J	SKIPPINGTON C A/ DIRECTOR GENERAL	DECISION UPHELD ON REVIEW	
04/0022 REFUSED ACCESS	OUGLITCHININ G	SKIPPINGTON C A/ DIRECTOR GENERAL	DECISION UPHELD ON REVIEW	
04/0026 REFUSED ACCESS	ABBOTTS J	SKIPPINGTON C A/ DIRECTOR GENERAL	DECISION UPHELD ON REVIEW	
04/0037 REFUSED ACCESS	OUGLITCHININ G	SKIPPINGTON C A/ DIRECTOR GENERAL	DECISION UPHELD ON REVIEW	43(1)
04/0041 REFUSED ACCESS	OUGLITCHININ G	SKIPPINGTON C A/ DIRECTOR GENERAL	DECISION UPHELD ON REVIEW	
04/0049 REFUSED ACCESS	ABBOTTS J	SKIPPINGTON C A/ DIRECTOR GENERAL	DECISION UPHELD ON REVIEW	
TOTAL	9			
HEALTH CORPORATE OFFICES 1485	BOEL B	FITZGERALD DR G	DECISION UPHELD ON REVIEW	21(1)
REFUSED ACCESS 1457 REFUSED ACCESS	BRUINSMA C	CHIEF HLTH OFFICER DEETH N DEPUTY DIRECTOR-GENER	DECISION VARIED ON REVIEW	36(1)(a) 36(1)(c) 36(1)(e) 36(1)(f) 36(1)(g) 43(1)
1494 FEES	BRUINSMA C	FITZGERALD DR G CHIEF HLTH OFFICER	DECISION UPHELD ON REVIEW	44(1)
1494 REFUSED ACCESS	BRUINSMA C	SCOTT DR J A/GENERAL MANAGER, HLTH	DECISION VARIED ON REVIEW	44(1)

PORTFOLIO/AGENCY Application Number	Decision Officer	Review Officer	Decision	Act Provision
1516 FEES	BRUINSMA C	FITZGERALD DR G CHIEF HLTH OFFICER	DECISION UPHELD ON REVIEW	
1460 REFUSED AMENDMENT	HEAL S	FITZGERALD DR G CHIEF HLTH OFFICER	DECISION UPHELD ON REVIEW	
1480 NO 1 AMENDMENT	HEAL S	SCOTT DR J A/GENERAL MANAGER, HLTH	DECISION UPHELD ON REVIEW I SERVICES	
1480 NO 2 AMENDMENT	HEAL S	SCOTT DR J A/GENERAL MANAGER, HLTH	DECISION UPHELD ON REVIEW	
1480 NO 3 AMENDMENT	HEAL S	SCOTT DR J A/GENERAL MANAGER, HLT⊢	DECISION UPHELD ON REVIEW	
1480 NO 4 AMENDMENT	HEAL S	SCOTT DR J A/GENERAL MANAGER, HLTH	DECISION UPHELD ON REVIEW	
1481 NO 5 AMENDMENT	HEAL S	SCOTT DR J A/GENERAL MANAGER, HLTH	DECISION UPHELD ON REVIEW	
1480 NO 6 AMENDMENT	HEAL S	SCOTT DR J A/GENERAL MANAGER, HLTH	DECISION UPHELD ON REVIEW	
1481 NO 7 AMENDMENT	HEAL S	SCOTT DR J A/GENERAL MANAGER, HLTH	DECISION UPHELD ON REVIEW	
1481 NO 8 AMENDMENT	HEAL S	SCOTT DR J A∕GENERAL MANAGER, HLT⊢	DECISION UPHELD ON REVIEW	
1481 NO 9 AMENDMENT	HEAL S	SCOTT DR J A/GENERAL MANAGER, HLTH	DECISION UPHELD ON REVIEW I SERVICES	
1481 NO 10 AMENDMENT	HEAL S	SCOTT DR J A/GENERAL MANAGER, HLTH	DECISION UPHELD ON REVIEW I SERVICES	
1481 NO 11 AMENDMENT	HEAL S	SCOTT DR J A/GENERAL MANAGER, HLTH	DECISION UPHELD ON REVIEW I SERVICES	
1481 NO 12 AMENDMENT	HEAL S	SCOTT DR J A/GENERAL MANAGER, HLTH	DECISION UPHELD ON REVIEW	
1481 NO 13 AMENDMENT	HEAL S	SCOTT DR J A/GENERAL MANAGER, HLTH	DECISION UPHELD ON REVIEW I SERVICES	
1481 NO 14 AMENDMENT	HEAL S	SCOTT DR J A/GENERAL MANAGER, HLTH	DECISION UPHELD ON REVIEW	
1481 NO 15 AMENDMENT	HEAL S	SCOTT DR J A/GENERAL MANAGER, HLTH	DECISION UPHELD ON REVIEW	

PORTFOLIO/AGENCY Application Number	Decision Officer	Review Officer	Decision	Act Provision
1495 REFUSED ACCESS	O'CONNOR M	SCOTT DR J A/GENERAL MANAGER, HLTI	DECISION UPHELD ON REVIEW H SERVICES	21(1)
1474 REFUSED ACCESS	O'CONNOR M	SCOTT DR J A/GENERAL MANAGER, HLTI	DECISION UPHELD ON REVIEW	50(c)(i)
1408 PART 1 REFUSED ACCESS	O'CONNOR M	BUCKLAND DR S GENERAL MANAGER, HLTH S	DECISION VARIED ON REVIEW	50(c)
1408 PART 2 REFUSED ACCESS	O'CONNOR M	BUCKLAND DR S GENERAL MANAGER, HLTH S	DECISION VARIED ON REVIEW	50(c)
1408 PART 3 REFUSED ACCESS	O'CONNOR M	BUCKLAND DR S GENERAL MANAGER, HLTH S	DECISION VARIED ON REVIEW	36(1)(g) 40(c) 41(1) 46(1)(a) 50(c)(i)
1492 CHARGES	HEAL S	SCOTT DR J A/GENERAL MANAGER, HLTI		
1492 REFUSED ACCESS	HEAL S	SCOTT DR J A/GENERAL MANAGER, HLTI	DECISION VARIED ON REVIEW	
1523 REFUSED ACCESS	BRUINSMA C	FITZGERALD DR G CHIEF HLTH OFFICER	DECISION UPHELD ON REVIEW	42(1)(h)
BAYSIDE HSD 106/03/006 REFUSED ACCESS	GARSIDE G	HOLLYWOOD J MANAGER, BAYSIDE HSD	DECISION UPHELD ON REVIEW	44(1)
BUNDABERG HSD 136/03/27 REFUSED ACCESS	CHANDLER G	LECK P MANAGER, BUNDABERG HS	DECISION UPHELD ON REVIEW D	
CHARLESVILLE HSD 129/03/01 REFUSED ACCESS	LOGAN K	PULSFORD R MANAGER, CHARLESVILLE F	DECISION UPHELD ON REVIEW	44(1)

PORTFOLIO/AGENCY Application Number	Decision Officer	Review Officer	Decision	Act Provision
FRASER COAST HSD 135/03/042 REFUSED ACCESS	LONG P	ALLSOPP M MANAGER, FRASER ISLAND	DECISION UPHELD ON REVIEW HSD	44(1)
GOLD COAST HSD 655 REFUSED ACCESS	GRAHAM N	ABBOTT R A/MANAGER, GOLD COAST H	DECISION UPHELD ON REVIEW ISD	44(1)
MACKAY HSD 2003/071 REFUSED ACCESS 2004/080 REFUSED ACCESS	RYAN T RYAN T	COUGHLIN-WEST V ACTING DISTRICT MANAGER COUGHLIN-WEST V ACTING DISTRICT MANAGER	DECISION VARIED ON REVIEW	27(3)
PRINCE CHARLES HOSPITAL HSD 03/082 THIRD PARTY 03/086	COUSAR A COUSAR A	CLEARY DR M ACTING DISTRICT MANAGER CLEARY DR M	DECISION VARIED ON REVIEW	
THIRD PARTY 03/036 THIRD PARTY	COUSAR A	ACTING DISTRICT MANAGER PODBURY D DISTRICT MANAGER	DECISION VARIED ON REVIEW	
03/135 REFUSED ACCESS 04/049 REFUSED ACCESS	COUSAR A COUSAR A	WYLIE J ACTING DISTRICT MANAGER WALLACE G DISTRICT MANAGER	DECISION UPHELD ON REVIEW	44(1)
03/139 THIRD PARTY	COUSAR A	CLEARY DR M ACTING DISTRICT MANAGER	DECISION VARIED ON REVIEW	42(1)(h) 46(1)(b)
PRINCESS ALEXANDRA HOSPITAL HSD 589 AMENDMENT	BOEL B	PODBURY D DISTRICT MANAGER	DECISION VARIED ON REVIEW	DOCS NOTATED
482 REFUSED ACCESS	POTTINGER D	PODBURY D DISTRICT MANAGER	DECISION UPHELD ON REVIEW	21

PORTFOLIO/AGENCY Application Number	Decision Officer	Review Officer	Decision	Act Provision
465 REFUSED ACCESS	POTTINGER D	PODBURY D DISTRICT MANAGER	DECISION UPHELD ON REVIEW	
440 AMENDMENT	POTTINGER D	PODBURY D DISTRICT MANAGER	AMENDMENT NOT GRANTED	
416 REFUSED ACCESS	POTTINGER D	PODBURY D DISTRICT MANAGER	DEEMED CONFIRMED	44
QEII HOSPITAL HSD 108/04/665 REFUSED ACCESS	BROWN C	PILKINGTON W MANAGER, QEII HOSPITAL H	DECISION UPHELD ON REVIEW ISD	44(1)
ROCKHAMPTON HSD 109/04/010 REFUSED ACCESS	ATKINSON P	THOMSON S MANAGER, ROCKHAMPTON	DECISION UPHELD ON REVIEW HSD	
109/04/015 AMENDMENT	ATKINSON P	THOMSON S MANAGER, ROCKHAMPTON	AMENDMENT NOT GRANTED HSD	
SOUTH BURNETT HSD 138/02-03/10 REFUSED ACCESS	CHAMPNEY T	HOOD R A/DISTRICT MANAGER	DECISION UPHELD ON REVIEW	44(1)
138/03-04/14 REFUSED ACCESS	CHAMPNEY T	A/DISTRICT MANAGER HOOD R A/DISTRICT MANAGER	WITHDRAWN/DEEMED WITHDRAWI	43(1) N
TOOWOOMBA HSD 114-03-101 REFUSED ACCESS	BAINES J	THORBURN C A/DISTRICT MANAGER	DECISION UPHELD ON REVIEW	42(1)(b) 44(1) 46(1)(a)
114-04-012 REFUSED ACCESS	BAINES J	THORBURN C A/DISTRICT MANAGER	DECISION UPHELD ON REVIEW	21
114-03-060 REFUSED ACCESS	BAINES J	THOMSON S A/DISTRICT MANAGER	DECISION UPHELD ON REVIEW	29(2)
114-03-010 REFUSED ACCESS	BAINES J	THOMSON S A/DISTRICT MANAGER	DECISION VARIED ON REVIEW	44(1)

PORTFOLIO/AGENCY Application Number	Decision Officer	Review Officer	Decision	Act Provision
114-03-080 REFUSED ACCESS	BAINES J	THOMSON S A/DISTRICT MANAGER	DECISION UPHELD ON REVIEW	
114-03-082 REFUSED ACCESS	BAINES J	THOMSON S A/DISTRICT MANAGER	DEEMED CONFIRMED	
TOWNSVILLE HSD				
0205-0307 REFUSED ACCESS	WEBSTER J	WHELKAN K INTERNAL REVIEW OFFICER	DECISION UPHELD ON REVIEW	44(1)
0205-0330 FEES	WEBSTER J	WHELKAN K INTERNAL REVIEW OFFICER	DECISION UPHELD ON REVIEW	
0205-0332 THIRD PARTY	WEBSTER J	WHELKAN K INTERNAL REVIEW OFFICER	DECISION VARIED ON REVIEW	44(1)
WEST MORETON HSD				
134/03/077 REFUSED ACCESS	PRIEST J	LANE P A/DISTRICT MANAGER	DEEMED CONFIRMED	44(1) 42(1)(c) 22(b) 22(c)
134/03/148 REFUSED ACCESS	PRIEST J	LANE P A/DISTRICT MANAGER	DECISION UPHELD ON REVIEW	44(1)
134/03/147 REFUSED ACCESS	PRIEST J	LANE P A/DISTRICT MANAGER	DECISION UPHELD ON REVIEW	44(1)
134/03/214 REFUSED ACCESS	PRIEST J	LANE P A/DISTRICT MANAGER	DECISION UPHELD ON REVIEW	46(1)(b)
134/04/001 REFUSED ACCESS	PRIEST J	LANE P A/DISTRICT MANAGER	DECISION UPHELD ON REVIEW	44(1)
OFFICE OF HEALTH PRACTITIONERS REGISTEREI	DBOARDS			
2003-011 REFUSED ACCESS	POSNER J	O'DEMPSEY J INTERNAL REVIEW OFFICER	DECISION VARIED ON REVIEW	42(1)(a) 41(1) 44(1) 42(1)(c)
2003-011 FEES	POSNER J	O'DEMPSEY J INTERNAL REVIEW OFFICER	NOT ENTITLED OUTSIDE TIMEFRAM	

PORTFOLIO/AGENCY Application Number	Decision Officer	Review Officer	Decision	Act Provision
2003-026 REFUSED ACCESS	POSNER J	O'DEMPSEY J INTERNAL REVIEW OFFICER	DECISION VARIED ON REVIEW	42(1)(a) 44(1)
2003-054 REFUSED ACCESS	POSNER J	O'DEMPSEY J INTERNAL REVIEW OFFICER	DECISION VARIED ON REVIEW	42(1)(b)
2004-003 REFUSED ACCESS	COCHRAN D	O'DEMPSEY J INTERNAL REVIEW OFFICER	DECISION UPHELD ON REVIEW	43(1) 44(1) 45(1)(c)
TOTAL	71			
INDUSTRIAL RELATIONS OFFICE FOR THE MINISTER FOR INDUSTRIAL REL M03-04/24/014 REFUSED ACCESS DEPARTMENT OF INDUSTRIAL RELATIONS	ATIONS SHULTZ L	HEWLETT L INFORMATION OFFICER	DECISION UPHELD	
03-04/24/024 REFUSED ACCESS	DUCKWORTH M	WILLIAMS M MANAGER	WITHDRAWN	s29
03-04/24/025 CHARGES	DUCKWORTH M	WILLIAMS M MANAGER	WITHDRAWN	s29
03-04/27/296 REFUSED ACCESS	WILLIAMS M	POPE R GENERAL MANAGER	WITHDRAWN	
03-04/27/347 REFUSED ACCESS	DUCKWORTH M	WILLIAMS M MANAGER	DECISION UPHELD ON REVIEW	
03-04/24/009 THIRD PARTY	DUCKWORTH M	WILLIAMS M MANAGER	WITHDRAWN	
02-03/27/653 REFUSED ACCESS	DUCKWORTH M	WILLIAMS M MANAGER	DECISION UPHELD ON REVIEW	
03-04/27/108 DEEMED REFUSAL	DUCKWORTH M	WILLIAMS M MANAGER	DECISION UPHELD ON REVIEW	

PORTFOLIO/AGENCY Application Number	Decision Officer	Review Officer	Decision	Act Provision
WORKCOVER QUEENSLAND				
FOI163/03	SCHULTZ K	HILLHOUSE A	DECISION UPHELD	
REFUSED ACCESS		TEAM LEADER, INFORMATI	ON RELEASE UNIT	
FOI434/03	SCHULTZ K	HILLHOUSE A	WITHDRAWN	
REFUSED ACCESS		TEAM LEADER, INFORMATI	ON RELEASE UNIT	
QCOMP				
FOI/04/55440	FERGUSSON S	DUHS J	DECISION UPHELD	s44
REFUSED ACCESS		INFORMATION OFFICER		
TOTAL	11			

JUSTICE AND ATTORNEY GENERAL

DEPARTMENT OF JUSTICE AND ATTO	RNEY GENERAL			
02/0218	JOHNSON K	LOVI B	DECISION VARIED ON REVIEW	46(1)(a)
THIRD PARTY		MANAGER INDUSTRIAL R	ELATIONS	
03/0411	JOHNSON K	ZELLER U	DECISION UPHELD ON REVIEW	
FEES		OFFICIAL SOLICITOR		
03/0415	JOHNSON K	ZELLER U	DECISION UPHELD ON REVIEW	43(1)
REFUSED ACCESS		OFFICIAL SOLICITOR		
03/0464	JOHNSON K	SCHULZ D	DECISION VARIED ON REVIEW	
REFUSED ACCESS		EXECUTIVE DIRECTOR RE	ESEARCH	
03/0488	JOHNSON K	ZELLER U	DECISION UPHELD ON REVIEW	
REFUSED ACCESS		OFFICIAL SOLICITOR		
04/0077	JOHNSON K	AURISCH T	DECISION UPHELD ON REVIEW	
REFUSED ACCESS		A/OFFICIAL SOLICITOR		
PUBLIC TRUST OFFICE				
1/2003-2004	DICKSON G	CLARKSON L	DECISION UPHELD ON REVIEW	44(1)
REFUSED ACCESS		OFFICIAL SOLICITOR		
6/2003-2004	DICKSON G	CLARKSON L	DECISION UPHELD ON REVIEW	44(1)
REFUSED ACCESS		OFFICIAL SOLICITOR		

PORTFOLIO/AGENCY Application Number	Decision Officer	Review Officer	Decision	Act Provision
LEGAL AID QUEENSLAND				
/1054	MOSS M	BEER R	DECISION UPHELD ON REVIEW	46(1)(b)
REFUSED ACCESS		MANAGER, GRANTS		
/1063	MOSS M	BEER R	DECISION VARIED ON REVIEW	44(1)
THIRD PARTY		MANAGER, GRANTS		
/1094	MOSS M	BEER R	DECISION UPHELD ON REVIEW	44(1)
REFUSED ACCESS		MANAGER, GRANTS		
/1115	MOSS M	BEER R	DECISION VARIED ON REVIEW	44(1)
THIRD PARTY		MANAGER, GRANTS		
TOTAL	12			

NATURAL RESOURCES MINES & ENERGY

DEPARTMENT OF NATURAL RESOURCES MINES 8	ENERGY			
/2033 REFUSED ACCESS	HEATHER M	ZUBRINICH R MANAGER ADMIN REVIEW	DECISION VARIED ON REVIEW	36(1)(d) 36(1)(e) 36(1)(g) 43(1) 50(c)
/2037 FEES	HEATHER M	FANNING F D, E&LS	DECISION UPHELD ON REVIEW	
/2045 REFUSED ACCESS	ZUBRINICH R	HEPWORTH L A/D, E&LS	DECISION VARIED ON REVIEW	
/2059 REFUSED ACCESS	HEATHER M	ZUBRINICH R MANAGER ADMIN REVIEW	DECISION UPHELD ON REVIEW	
/2071 REFUSED ACCESS	HEATHER M	HEPWORTH L A/D, E&LS	DECISION VARIED ON REVIEW	36(1)(b) 36(1)(f)
/2082 REFUSED ACCESS	ZUBRINICH R	FANNING F D, E&LS	DECISION UPHELD ON REVIEW	
/2087 REFUSED ACCESS	HEATHER M	FANNING F D, E&LS	DECISION UPHELD ON REVIEW	
/2126 REFUSED ACCESS	ZUBRINICH R	PATTERSON S A/D, E&LS	DECISION UPHELD ON REVIEW	

PORTFOLIO/AGENCY Application Number	Decision Officer	Review Officer	Decision	Act Provision
/2127 REFUSED ACCESS	ZUBRINICH R	PATTERSON S A/D, E&LS	DECISION VARIED ON REVIEW	
/2139 REFUSED ACCESS	ZUBRINICH R	PATTERSON S A/D, E&LS	DECISION UPHELD ON REVIEW	
/2162 REFUSED ACCESS	HEATHER M	FANNING F D, E&LS	DECISION UPHELD ON REVIEW	
/2164 THIRD PARTY	ZUBRINICH R	PATTERSON S A/D, E&LS	DECISION VARIED ON REVIEW	42(1)(h)
/2167 REFUSED ACCESS	HEATHER M	FANNING F D, E&LS	DECISION VARIED ON REVIEW	43(1) 44(1) 46(1)(a)
/2188 REFUSED ACCESS	HEATHER M	FANNING F D, E&LS	DECISION VARIED ON REVIEW	44(1)
1 REFUSED ACCESS	PEARSE K	ROBERTSON S GM, LEGAL & CORP SERV	DECISION UPHELD ON REVIEW	45(1)(c)
ENERGEX LIMITED				
04/310 REFUSED ACCESS	METCALF K	TURNBULL P GM, LEGAL & CORP SERV	DECISION UPHELD ON REVIEW	11A
04/1539 REFUSED ACCESS	METCALF K	TURNBULL P GM, LEGAL & CORP SERV	DECISION UPHELD ON REVIEW	45(1)(c)(i)
04/1060 REFUSED ACCESS	METCALF K	TURNBULL P GM, LEGAL & CORP SERV	DECISION VARIED ON REVIEW	40(c)(d)
ERGON ENERGY CORPORATION LIMITED BN/002/0003/0004/0033 REFUSED ACCESS	BULLOCK T	PEGG D	DECISION UPHELD ON REVIEW	44(1)
TOTAL	19			

PORTFOLIO/AGENCY Application Number	Decision Officer	Review Officer	Decision	Act Provision
POLICE				
QUEENSLAND POLICE SERVICE				
1/15569	GOULD T R	MCCALLUM C M	DECISION VARIED ON REVIEW	44(1)
REFUSED ACCESS		A/COMMISSIONER		
1/17188	MARMO A	BANHAM J C	DECISION UPHELD ON REVIEW	
REFUSED ACCESS		A/COMMISSIONER		
1/15964	MARMO A	CONDOR R P	DECISION UPHELD ON REVIEW	28(2)
REFUSED ACCESS		DEPUTY COMMISSIONER		40(c)
				44(1)
1/17359	MARMO A	DOONAN P J	DECISION UPHELD ON REVIEW	21
REFUSED ACCESS		ASSIST COMMISSIONER		
1/17155	MARMO A	GRONOW G	DECISION UPHELD ON REVIEW	44(1)
REFUSED ACCESS		A/COMMISSIONER		
1/15850	MARMO A	HARDIE J S	DECISION UPHELD ON REVIEW	
REFUSED ACCESS		DIRECTOR		
1/16933	MARMO A	HENDERSON A C	DECISION UPHELD ON REVIEW	29(2)
REFUSED ACCESS		A/ASS COMMISSIONER		
1/16472	MARMO A	MCDONNELL G J	DECISION VARIED ON REVIEW	42(1)(a)
REFUSED ACCESS		ASSIST COMMISSIONER		
1/16781	MARMO A	NOLAN G A	DECISION VARIED ON REVIEW	44(1)
REFUSED ACCESS		A/COMMISSIONER		
1/16383	MARMO A	BARTON P J	DECISION UPHELD ON REVIEW	42(1)(a)
REFUSED ACCESS		A/ASS COMMISSIONER		
1/16360	MARMO A	CARSON R J	DECISION UPHELD ON REVIEW	
REFUSED ACCESS		DIRECTOR		
1/17791	MARMO A	RETROT R W	DECISION UPHELD ON REVIEW	11(1)(a)
REFUSED ACCESS		A/ASS COMMISSIONER		28(2)
1/16182	MARMO A	RYNDERS K	DECISION UPHELD ON REVIEW	21
REFUSED ACCESS		A/COMMISSIONER		
1/16329	MARMO A	RYNDERS K	DECISION UPHELD ON REVIEW	44(1)
REFUSED ACCESS		A/COMMISSIONER		. ,
1/16796	MARMO A	RYNDERS K	DECISION UPHELD ON REVIEW	
REFUSED ACCESS		A/COMMISSIONER		

PORTFOLIO/AGENCY Application Number	Decision Officer	Review Officer	Decision	Act Provision
1/16929 REFUSED ACCESS	MARMO A	MELVILLE S D R A/COMMISSIONER	DECISION UPHELD ON REVIEW	
1/16927 REFUSED ACCESS	MARMO A	RYNDERS K A/COMMISSIONER	DECISION UPHELD ON REVIEW	21
1/16624 REFUSED ACCESS	MARMO A	STEWART I D A/ASS COMMISSIONER	DECISION UPHELD ON REVIEW	
1/16087 REFUSED ACCESS	MARMO A	SWINDELLS J P A/COMMISSIONER	DECISION UPHELD ON REVIEW	42(1)(a)
1/16874 REFUSED ACCESS	MARMO A	SWINDELLS J P A/COMMISSIONER	DECISION UPHELD ON REVIEW	21
1/15587 REFUSED ACCESS	OWEN J L	BANHAM J C A/COMMISSIONER	DECISION UPHELD ON REVIEW	21
1/17335 REFUSED ACCESS	OWEN J L	BEDINGTON L DIRECTOR MEDIA AND PUBL	DECISION UPHELD ON REVIEW LIC RELATIONS	
1/17194 REFUSED ACCESS	OWEN J L	CONDOR R P DEPUTY COMMISSIONER	DECISION UPHELD ON REVIEW	
1/17760 REFUSED ACCESS	OWEN J L	CONDOR R P DEPUTY COMMISSIONER	DECISION UPHELD ON REVIEW	
1/17871 REFUSED ACCESS	OWEN J L	DAVEY A G A/ASS COMMISSIONER	DECISION UPHELD ON REVIEW	44(1)
1/17965 REFUSED ACCESS	OWEN J L	DOONAN P J ASSIST COMMISSIONER	DECISION UPHELD ON REVIEW	35/(s36)
1/15462 REFUSED ACCESS	OWEN J L	GRONOW G A/COMMISSIONER	DECISION VARIED ON REVIEW	
1/15792 REFUSED ACCESS	OWEN J L	GRONOW G A/COMMISSIONER	DECISION UPHELD ON REVIEW	44(1)
1/17664 REFUSED ACCESS	OWEN J L	MCCALLUM CM A/COMMISSIONER	DECISION UPHELD ON REVIEW	44(1)
1/158405 REFUSED ACCESS	OWEN J L	MELVILLE S D R A/ASS COMMISSIONER	DECISION UPHELD ON REVIEW	44(1)
1/17497 REFUSED ACCESS	OWEN J L	MELVILLE S D R A/ASS COMMISSIONER	DECISION UPHELD ON REVIEW	44(1)
1/17868	OWEN J L	WALL R J	DECISION VARIED ON REVIEW	42(1)(a)

PORTFOLIO/AGENCY Application Number	Decision Officer	Review Officer	Decision	Act Provision
REFUSED ACCESS		A/ASS COMMISSIONER		44(1)
1/15371	OWEN J L	RETROT R W	DECISION VARIED ON REVIEW	
REFUSED ACCESS		A/ASS COMMISSIONER		
1/18103	OWEN J L	RYNDERS K	DECISION UPHELD ON REVIEW	
REFUSED ACCESS		A/COMMISSIONER		
1/17143	OWEN J L	SWINDELLS J P	DECISION UPHELD ON REVIEW	44(1)
REFUSED ACCESS		A/COMMISSIONER		
1/17364	TRAPPETT S A	MULLER B	DECISION UPHELD ON REVIEW	28(2)
REFUSED ACCESS		ACTING DIRECTOR HRD		
1/17662	TRAPPETT S A	MULLER B	DECISION UPHELD ON REVIEW	28(2)
REFUSED ACCESS		ACTING DIRECTOR HRD		
1/17848	TRAPPETT S A	DOONAN P J	DECISION UPHELD ON REVIEW	42(1)(e)
REFUSED ACCESS		ASSIST COMMISSIONER		42(1)(f)
4/40000				42(1)(h)
1/16223	TRAPPETT S A	HARDIE J S	DECISION VARIED ON REVIEW	
REFUSED ACCESS 1/17082	TRAPPETT S A		DECISION VARIED ON REVIEW	
	TRAPPETTSA	HARDIE J S	DECISION VARIED ON REVIEW	
REFUSED ACCESS 1/15957	TRAPPETT S A	DIRECTOR MELVILLE S D R	DECISION VARIED ON REVIEW	
REFUSED ACCESS	IRAFFEIISA	A/ASS COMMISSIONER	DECISION VARIED ON REVIEW	
1/15225	TRAPPETT S A	NOLAN G A	DECISION UPHELD ON REVIEW	42(1)(e)
REFUSED ACCESS	INAFFLITUA	A/COMMISSIONER	DECISION OFFICED ON REVIEW	44(1)
1/15656	TRAPPETT S A	ROBERTS A R	DECISION UPHELD ON REVIEW	42(1)(a)
REFUSED ACCESS		A/COMMISSIONER		<i>¬</i> ∠ ()(α)
1/15578	TRAPPETT S A	SWINDELLS J P	DECISION UPHELD ON REVIEW	44(1)
REFUSED ACCESS		A/COMMISSIONER		••(•)

TOTAL

44

PORTFOLIO/AGENCY Application Number	Decision Officer	Review Officer	Decision	Act Provision
PREMIER AND CABINET OFFICE OF THE PREMIER Y30 REFUSED ACCESS Y31 S.21 - NO DOCUMENTS	MCGREEVY D MCGREEVY D	WHIDDON R CHIEF OF STAFF WHIDDON R CHIEF OF STAFF	DECISION UPHELD ON REVIEW DECISION VARIED ON REVIEW	36(1)(a) 36(1)(e)
Y33 REFUSED ACCESS	MCGREEVY D	CHIEF OF STAFF WHIDDON R CHIEF OF STAFF	DECISION UPHELD ON REVIEW	46(1)(a)
Y39 REFUSED ACCESS	LYE J	WHIDDON R CHIEF OF STAFF	DECISION UPHELD ON REVIEW	36(1)(a)
Y48 S.21 - NO DOCUMENTS	LYE J	WHIDDON R CHIEF OF STAFF	DECISION VARIED ON REVIEW	12
DEPARTMENT OF THE PREMIER & CABINET X408 REFUSED ACCESS	CONWAY C	JACKEL R A/DIR, EXEC SERV	DECISION UPHELD ON REVIEW	36(1)(a) 36(1)(c) 36(1)(e) 36(1)(g) 43(1) 44(1)
X419 REFUSED ACCESS	CONWAY C	RIES M DIRECTOR, CALS	DECISION UPHELD ON REVIEW	36(1)(e) 36(1)(g)
X439 REFUSED ACCESS	CONWAY C	JACKEL R A/DIR, EXEC SERV	DECISION UPHELD ON REVIEW	43(1) 44(1)
X450 REFUSED ACCESS	CONWAY C	RIES M DIRECTOR, CALS	DECISION UPHELD ON REVIEW	36(a) 36(e) 36(g) 41(1)
X452 REFUSED ACCESS	CONWAY C	MORGAN F DIRECTOR, EXEC SERV	DECISION UPHELD ON REVIEW	36(1)(e) 39(1)(b)

PORTFOLIO/AGENCY Application Number	Decision Officer	Review Officer	Decision	Act Provision
COMMISSION FOR CHILDREN & YOUNG PEOPLE 5469 REFUSED ACCESS	ΤΑΙΤ Α	SALMON B A/COMMISSIONER	DECISION UPHELD ON REVIEW	44(1)
QUEENSLAND OMBUDSMAN 03/04-017 REFUSED ACCESS	WOODBURY G	ALLEN C ASSISTANT OMBUDSMAN	DECISION UPHELD ON REVIEW	44(1) 43(1)
QUEENSLAND AUDIT OFFICE 0.4219 REFUSED ACCESS	JACKSON N	SCANLAN LJ AUDITOR-GENERAL	DECISION UPHELD ON REVIEW	39(2)
OFFICE OF PUBLIC SERVICE MERIT AND EQUITY GO02/OPSME REFUSED ACCESS	POPE S	O'FARRELL G, A/PUBLIC SERVICE COMM	DECISION UPHELD ON REVIEW	43(1)
TOTAL	14			
TOTAL PRIMARY INDUSTRIES & FISHERIES DEPARTMENT OF PRIMARY INDUSTRIES & FISHERIES 2003/0051 REFUSED ACCESS	14 MERKOURIOU E	HOLZ K PRINCPAL LEGAL OFFICER	DECISION UPHELD ON REVIEW	44(1)
PRIMARY INDUSTRIES & FISHERIES DEPARTMENT OF PRIMARY INDUSTRIES & FISHERIES 2003/0051		-	DECISION UPHELD ON REVIEW	44(1)

PORTFOLIO/AGENCY Application Number	Decision Officer	Review Officer	Decision	Act Provision
04004P-IR REFUSED ACCESS	MCKEMMISH K	SCRIVENS J DIR, LEGAL & CONTRACTUA	DECISION UPHELD ON REVIEW L	36(1)(a) 36(1)(e)
BOARD OF ENGINEERS 03002P-BE REFUSED ACCESS	MCKEMMISH K	SCRIVENS J DIR, LEGAL & CONTRACTUA	DECISION UPHELD ON REVIEW L	
DEPARTMENT OF HOUSING AND RACING 03007H-IR SUFFICENCY OF SEARCH 03025H-IR	MCKEMMISH K MCKEMMISH K	SCRIVENS J DIR, LEGAL & CONTRACTUA SCRIVENS J	DECISION UPHELD ON REVIEW	
SUFFICENCY OF SEARCH 03056H-IR REFUSED ACCESS	MCKEMMISH K	DIR, LEGAL & CONTRACTUA SCRIVENS J DIR, LEGAL & CONTRACTUA	DECISION UPHELD ON REVIEW L	44(1)
03058H-IR REFUSED ACCESS 03059H-IR	MCKEMMISH K MCKEMMISH K	SCRIVENS J DIR, LEGAL & CONTRACTUA SCRIVENS J	DECISION UPHELD ON REVIEW L DECISION UPHELD ON REVIEW	44(1) 44(1)
REFUSED ACCESS 04002H-IR	MCKEMMISH K	DIR, LEGAL & CONTRACTUA SCRIVENS J	L DECISION VARIED ON REVIEW	46(1)(b)
SUFFICENCY OF SEARCH 04003H-IR REFUSED ACCESS	MCKEMMISH K	DIR, LEGAL & CONTRACTUA SCRIVENS J DIR, LEGAL & CONTRACTUA	DECISION VARIED ON REVIEW L	44(1) 46(1)(b)
04005H-IR REFUSED ACCESS		SCRIVENS J DIR, LEGAL & CONTRACTUA		44(1) 46(1)(b)
04008H-IR REFUSED ACCESS 04010H-IR	MCKEMMISH K MCKEMMISH K	SCRIVENS J DIR, LEGAL & CONTRACTUA SCRIVENS J	DECISION UPHELD ON REVIEW L DECISION UPHELD ON REVIEW	44(1) 46(1)(b)
REFUSED ACCESS 04020H-IR	MCKEMMISH K	DIR, LEGAL & CONTRACTUA SCRIVENS J		44(1) 46(1)(b)
SUFFICENCY OF SEARCH 04021H-IR REFUSED ACCESS	MCKEMMISH K	DIR, LEGAL & CONTRACTUA SCRIVENS J DIR, LEGAL & CONTRACTUA	L DECISION VARIED ON REVIEW	42(1)(d)
04024H-IR REFUSED ACCESS	MCKEMMISH K	SCRIVENS J DIR, LEGAL & CONTRACTUA	DECISION UPHELD ON REVIEW L	

PORTFOLIO/AGENCY Application Number	Decision Officer	Review Officer	Decision	Act Provision
BUILDING SERVICES AUTHORITY IR 001-03/04 THIRD PARTY (S51 CONSULTATION) IR 002-03/04 THIRD PARTY (S51 CONSULTATION) IR 003-03/04 THIRD PARTY (S51 CONSULTATION)	HAYES L HAYES L HAYES L	JENNINGS I GENERAL MANAGER JENNINGS I GENERAL MANAGER JENNINGS I GENERAL MANAGER	DECISION UPHELD ON REVIEW DECISION UPHELD ON REVIEW DECISION UPHELD ON REVIEW	44(1) 22(b) 41(1) 43(1)
TOTAL	20			
STATE DEVELOPMENT DEPARTMENT OF STATE DEVELOPMENT /0035 REFUSED ACCESS /0038 REFUSED ACCESS	EX L EX L	ANDREW M A/EXEC DIRECTOR WALDUCK F DIRECTOR, EXEC & LEGAL	DECISION UPHELD ON REVIEW DECISION VARIED ON REVIEW	45(1)(b) 36(1)(a) 36(1)(c) 36(1)(e) 41(1) 43(1)
/0059	FELSMAN K	WALDUCK F DIRECTOR, EXEC & LEGAL	DECISION VARIED ON REVIEW	44(1) 50(c)
TOTAL	3			

TOURISM, FAIR TRADE AND WINE INDUSTRY DEVELOPMENT

TSR/5265	TOOHEY S	SMITH C	DECISION UPHELD ON REVIEW	43(1)
REFUSED ACCESS		MANAGER, LEGAL S	SERVICES	46(1)(b)
TSR/5051	MOAR P	SMITH C	DECISION UPHELD ON REVIEW	43(1)
REFUSED ACCESS		MANAGER, LEGAL S	SERVICES	
TSR/5053	MOAR P	SMITH C	DECISION VARIED ON REVIEW	44(1)

PORTFOLIO/AGENCY Application Number	Decision Officer	Review Officer	Decision	Act Provision
REFUSED ACCESS		MANAGER, LEGAL SERVICES	S	
TSR/4929	TOOHEY S	SMITH C	DECISION VARIED ON REVIEW	42(1)(d)
REFUSED ACCESS		MANAGER, LEGAL SERVICE	S	44(1)
TSR/4824	MOAR P	MEAD J	DECISION UPHELD ON REVIEW	42(1)(b)
REFUSED ACCESS		MANAGER, LEGAL SERVICE		
TSR/4695	MOAR P	SMITH C	DECISION VARIED ON REVIEW	42(1)(b)
REFUSED ACCESS		MANAGER, LEGAL SERVICE		
TSR/4831	MOAR P	SMITH C	DECISION UPHELD ON REVIEW	46(1)(a)
REFUSED ACCESS		MANAGER, LEGAL SERVICE		
TSR/4756	MOAR P	LONGLAND L	DECISION UPHELD ON REVIEW	42(1)(a)
REFUSED ACCESS		EXEC DIRECTOR, EXEC & CO		
TSR/4691	MOAR P	MEAD J	DECISION UPHELD ON REVIEW	44(1)
REFUSED ACCESS		MANAGER, LEGAL SERVICE		46(1)(a)
TSR/4574	MOAR P	MEAD J	DECISION UPHELD ON REVIEW	42(1)(a)
REFUSED ACCESS		MANAGER, LEGAL SERVICE	S	
TOTAL	10			
QUEENSLAND TRANSPORT				
DEPARTMENT OF MAIN ROADS				
700/00259-INT1	MCCUSKER J	HANSEN G	DECISION VARIED ON REVIEW	
SUFFICIENCY OF SEARCH		A/DIRECTOR		
700/00640-INT1	MCCUSKER J	HANSEN G	DECISION UPHELD ON REVIEW	41(1)
SUFFICIENCY OF SEARCH		A/DIRECTOR		
700/00640-INT1	HALL N	HANSEN G	DECISION UPHELD ON REVIEW	
FEES		A/DIRECTOR		
700/00743-INT1	HALL N	HANSEN G	DECISION UPHELD ON REVIEW	43(1)
REFUSE ACCESS		A/DIRECTOR		
QUEENSLAND TRANSPORT				
700/00363-INT1	BERMINGHAM L	HANSEN G	DECISION UPHELD ON REVIEW	
THIRD PARTY		A/DIRECTOR		
700/00386-INT1	CAMERON JM	HANSEN G	DECISION UPHELD ON REVIEW	44(1)
REFUSE ACCESS		A/DIRECTOR		• • (• /

PORTFOLIO/AGENCY Application Number	Decision Officer	Review Officer	Decision	Act Provision
700/00416-INT1 REFUSE ACCESS	CAMERON JM	RODIGER WJ DIRECTOR	DECISION UPHELD ON REVIEW	11A 45(1)(c)
700/00425 REFUSE ACCESS	HALL N	RODIGER WJ DIRECTOR	DECISION VARIED ON REVIEW	
700/00609-INT1 REFUSE ACCESS	DANDO RC	BULLOCK W A/DIRECTOR	DECISION VARIED ON REVIEW	44(1) 50(c)
700/00621-INT1 REFUSE ACCESS	BERMINGHAM L	BULLOCK W A/DIRECTOR	DECISION UPHELD ON REVIEW	37(1)(g) 50(c)
700/00767-INT1 FEES	HALL N	BULLOCK W A/DIRECTOR	DECISION UPHELD ON REVIEW	
700/00837-INT1 SUFFICIENCY OF SEARCH	HALL N	HANSEN G A/DIRECTOR	DECISION VARIED ON REVIEW	
PORT OF BRISBANE CORPORATION				
REFUSE ACCESS	COLEMAN J	MCELWAINE B CEO	REFUSED ACCESS	11A 45(1) 45(1)(c)
QUEENSLAND RAIL				
/1298 REFUSED ACCESS	MAKEDONA F	DREW D CORP COUNSEL/COMPANY	DECISION UPHELD ON REVIEW	
/1311 REFUSED ACCESS	MAKEDONA F	DREW D CORP COUNSEL/COMPAN	DECISION VARIED ON REVIEW	44(1) 44(1)
/1313 CHARGES AND REFUSED ACCESS	MCCARTHY T	DREW D CORP COUNSEL/COMPANY	DECISION VARIED ON REVIEW	
/1322 REFUSED ACCESS	MCCARTHY T	DREW D CORP COUNSEL/COMPANY	DECISION UPHELD ON REVIEW	11(1)(q)
/1340 REFUSED ACCESS	MCCARTHY T	DREW D CORP COUNSEL/COMPANY	DECISION VARIED ON REVIEW SECRETARY	11(1)(q)

TOTAL

PORTFOLIO/AGENCY Application Number	Decision Officer	Review Officer	Decision	Act Provision
TREASURY TREASURER BUC315 SUFFICENCY OF SEARCH	NOON A	POOLE G A/UNDER TREASURER	DECISION UPHELD ON REVIEW	
TREASURY DEPARTMENT 145FIR REFUSED ACCESS	SCHWEDE K	COOKE L PRINCIPAL AUDITOR & ADV	DECISION UPHELD ON REVIEW	45(1)(c) 38(a)
148SHA REFUSED ACCESS	SCHWEDE K	COOKE L PRINCIPAL AUDITOR & ADV	DECISION VARIED ON REVIEW	46(1)(b) 45(1)(c) 45(1)(b) 44(1) 43 42(1)(b) 41 38(b)
DEA302 REFUSED ACCESS	CRANITCH M	BOND D, DIRECTOR, CORP INFO BRA	DECISION UPHELD ON REVIEW	28(5)
GOB313 REFUSED ACCESS	TUNNEY R	COTTLE G FOI COORDINATOR	DECISION VARIED ON REVIEW	42(1)(h) 42(1)(f) 42(1)(e)
GOLDEN CASKET LOTTERY CORPORATION CAS 001 REFUSED ACCESS	SCULL B	WILSON R MANAGER	DECISION UPHELD ON REVIEW	
TOTAL	6			
GRAND TOTAL	304			

Portfolio/Agency Application Number	Decision Officer	Review Officer	Decision	Act Provision
BEAUDESERT SHIRE COUNCIL FOI 080-070-000197 SUFFICIENCY OF SEARCH	HEAD Z	DAY G CEO	DECISION UPHELD ON REVIEW	
SUFFICIENCY OF SEARCH SUFFICIENCY OF SEARCH	HEAD Z	DAY G CEO	DECISION VARIED ON REVIEW	
BRISBANE CITY COUNCIL				
2003/0259 CHARGES	WESENER P	ASKERN D INTERNAL REVIEWER	DECISION UPHELD ON REVIEW	
2003/0205 REFUSED ACCESS	WESENER P	ASKERN D INTERNAL REVIEWER	DECISION UPHELD ON REVIEW	
2003/3022 REFUSED ACCESS	WESENER P	ASKERN D INTERNAL REVIEWER	DECISION UPHELD ON REVIEW	
2003/0370 CHARGES	WESENER P	ASKERN D INTERNAL REVIEWER	DECISION UPHELD ON REVIEW	
2004/0022 FEES	WESENER P	ASKERN D INTERNAL REVIEWER	DECISION UPHELD ON REVIEW	
2004/0027 THIRD PARTY	WESENER P	ASKERN D INTERNAL REVIEWER	DECISION UPHELD ON REVIEW	
2004/0091 FEES	WESENER P	ASKERN D INTERNAL REVIEWER	DECISION UPHELD ON REVIEW	
2004/0095 FEES	WESENER P	ASKERN D INTERNAL REVIEWER	DECISION UPHELD ON REVIEW	
2004/0113 REFUSED ACCESS	WESENER P	ASKERN D INTERNAL REVIEWER	DEEMED CONFIRMED	
BURDEKIN SHIRE COUNCIL				
FOI 6/03(29) THIRD PARTY	MULCAHY D	WEBB G CEO	DECISION VARIED ON REVIEW	44
CABOOLTURE SHIRE COUNCIL /0007 THIRD PARTY	GARNETT A	PRINCIPAL OFFICER CEO	DECISION UPHELD ON REVIEW	42(1)(b) 44(1)

				Act Provision
REFUSED ACCESS FOI 11/03 E REFUSED ACCESS	BONATO S BONATO S BONATO S	SCARINI J GM CORP SERVICES SCARINI J GM CORP SERVICES SCARINI J GM CORP SERVICES	DECISION UPHELD ON REVIEW DECISION VARIED ON REVIEW DECISION UPHELD ON REVIEW	44(1) 44(1)
COOLOOLA SHIRE COUNCIL FOI 1216	MANSON C	FAULKNER R CEO	DECISION VARIED ON REVIEW	43(1) 41(1)(a)(1)
ESK SHIRE COUNCIL FOO1488/081 M REFUSED ACCESS	MCLEOD P	LEVER D ACTING CEO	DECISION UPHELD ON REVIEW	43(1)
FITZROY SHIRE COUNCIL 2/04/2003 V REFUSED ACCESS	NOOD C	HARMAN L CEO	DECISION UPHELD ON REVIEW	
FEES299VREFUSED ACCESSV410VREFUSED ACCESSV425VREFUSED ACCESS432432VREFUSED ACCESSV	WEBBER B WEBBER B WEBBER B WEBBER B WEBBER B	MARTENS C INTERNAL REVIEW OFFICER MARTENS C INTERNAL REVIEW OFFICER	DECISION UPHELD ON REVIEW DECISION UPHELD ON REVIEW DECISION UPHELD ON REVIEW DECISION VARIED ON REVIEW DECISION UPHELD ON REVIEW	

Portfolio/Agency Application Number	Decision Officer	Review Officer	Decision	Act Provision
459 REFUSED ACCESS	WEBBER B	MARTENS C INTERNAL REVIEW OFFICER	DECISION UPHELD ON REVIEW	
468 REFUSED ACCESS	JOHNSON K	MARTENS C INTERNAL REVIEW OFFICER	DECISION UPHELD ON REVIEW	42(1)(b) 44(1)
483 REFUSED ACCESS	JOHNSON K	MARTENS C INTERNAL REVIEW OFFICER	DECISION UPHELD ON REVIEW	42(1)(g)
519 REFUSED ACCESS	WEBBER B	MARTENS C INTERNAL REVIEW OFFICER	DECISION UPHELD ON REVIEW	44(1)
547 REFUSED ACCESS	WEBBER B	MARTENS C INTERNAL REVIEW OFFICER	DECISION VARIED ON REVIEW	44(1)
563 REFUSED ACCESS	JOHNSON K	MARTENS C INTERNAL REVIEW OFFICER	DECISION UPHELD ON REVIEW	43(1)
580 REFUSED ACCESS	JOHNSON K	MARTENS C INTERNAL REVIEW OFFICER	DECISION UPHELD ON REVIEW	42(1)(b)
599 REFUSED ACCESS	WEBBER B	MARTENS C INTERNAL REVIEW OFFICER	DECISION UPHELD ON REVIEW	
620 REFUSED ACCESS	WEBBER B	MARTENS C INTERNAL REVIEW OFFICER	DECISION UPHELD ON REVIEW	42(1)(b)
HERVEY BAY SHIRE COUNCIL				
FOI170 REFUSED ACCESS	SHANG S	BENNETT L CEO	DECISION UPHELD ON REVIEW	
FOI171 INSUFFICIENT SEARCH	SHANG S	BENNETT L CEO	DECISION UPHELD ON REVIEW	
LOGAN CITY COUNCIL 377470 REFUSED ACCESS	OBERHARDT J	KELLER G CEO	DEEMED CONFIRMED	43 (1)
MOUNT ISA CITY COUNCIL 32 REFUSED ACCESS	DAISY D	O'BRIEN A CEO	DECISION UPHELD ON REVIEW	44(1)

Portfolio/Agency Application Number	Decision Officer	Review Officer	Decision	Act Provision
NOOSA SHIRE COUNCIL 02/0068 REFUSED ACCESS	HARRIS B	DAVIDSON B CEO	DECISION UPHELD ON REVIEW	
PINE RIVERS SHIRE COUNCIL				
127/2K-14; 21;22 THIRD PARTY	GARSKE R	FORBES R MANAGER, SHIRE SOLICITO	DECISION UPHELD ON REVIEW	
127/2K4-7 THIRD PARTY	GARSKE R	FORBES R MANAGER, SHIRE SOLICITO	DECISION UPHELD ON REVIEW	
REDLAND SHIRE COUNCIL				
2002/0014 REFUSAL TO AMEND	MEYERS G	JENSEN G MANAGER PERFORMANCE	DECISION UPHELD ON REVIEW AND RISK MANAGEMENT	
2002/0061 REFUSAL TO AMEND	MEYERS G	JENSEN G MANAGER PERFORMANCE	DECISION UPHELD ON REVIEW AND RISK MANAGEMENT	
2003/0011 REFUSAL TO AMEND	MEYERS G	JENSEN G MANAGER PERFORMANCE	DECISION UPHELD ON REVIEW AND RISK MANAGEMENT	
2003/0028 REFUSAL TO AMEND	MEYERS G	JENSEN G MANAGER PERFORMANCE	DECISION UPHELD ON REVIEW	
TOWNSVILLE CITY COUNCIL				
S010238/2003-19 REFUSED ACCESS	ANDERSEN G	F HORNBY A/CEO	DECISION UPHELD ON REVIEW	41 43(1)
S010238/2003-20 REFUSED ACCESS	ANDERSEN G	F HORNBY A/CEO	DECISION VARIED ON REVIEW	41 ´´
WHITSUNDAY SHIRE COUNCIL				
FOI AD/07/068 REFUSED ACCESS	JAMES R	HAYWARD T CEO	DECISION UPHELD ON REVIEW	28(2)
GRAND TOTAL	48			

PORTFOLIO/AGENCY	Fees Collected	Charges Collected	Total Collected
	\$	\$	\$
COMMUNITIES		0.004.00	4 400 00
DEPARTMENT OF COMMUNITIES	1,355.80	2,824.20	4,180.00
PORTFOLIO TOTAL	1,355.80	2,824.20	4,180.00
CORRECTIVE SERVICES			
DEPARTMENT OF CORRECTIVE SERVICES	1,856.50	925.50	2,782.00
PORTFOLIO TOTAL	1,856.50	925.50	2,782.00
CRIME AND MISCONDUCT COMMISSION			
CRIME AND MISCONDUCT COMMISSION	569.50	537.00	1,106.50
PORTFOLIO TOTAL	569.50	537.00	1,106.50
PORTFOLIO TOTAL	569.50	537.00	1,106.50
DATSIP & DISABILITY SERVICES	00.50	100.00	000.40
DEPARTMENT OF ABORIGINAL & TORRES STRAIT ISLANDER POLICY	99.50	162.60	262.10
DISABILITY SERVICES	401.00	258.60	659.60
PORTFOLIO TOTAL			
	500.50	421.20	921.70
EDUCATION AND THE ARTS			
DEPARTMENT OF EDUCATION	2139.5	3,585.30	5,724.80
ARTS QUEENSLAND	359.5	434.35	793.85
UNIVERSITY OF QUEENSLAND	32.50	0.00	32.50
CENTRAL QUEENSLAND UNIVERSITY	65.00	5.00	70.00
GRIFFITH UNIVERSITY	33.50	0.00	33.50
JAMES COOK UNIVERSITY	32.50	0.00	32.50
QUEENSLAND UNIVERSITY OF TECHNOLOGY	129.00	31.75	160.75
UNIVERSITY OF THE SUNSHINE COAST	133.00	21.40	154.40
UNIVERSITY OF SOUTHERN QUEENSLAND	32.50	233.60	266.10
PORTFOLIO TOTAL	2,957.00	4,311.40	7,268.40
EMERGENCY SERVICES			
DEPARTMENT OF EMERGENCY SERVICES	6,472.00	178.80	6,650.80
PORTFOLIO TOTAL	6,472.00	178.80	6,650.80
	0,472.00	170.00	0,050.00

PORTFOLIO/AGENCY	Fees Collected	Charges Collected	Total Collected
	\$	\$	\$
EMPLOYMENT AND TRAINING			
DEPARTMENT OF EMPLOYMENT AND TRAINING	919.50	1,059.96	1,979.46
PORTFOLIO TOTAL	919.50	1,059.96	1,979.46
ENVIRONMENT			
ENVIRONMENTAL PROTECTION AGENCY	3,522.50	18,490.20	22,012.70
PORTFOLIO TOTAL	3,522.50	18,490.20	22,012.70
FORTIOLIO TOTAL	5,522.50	10,490.20	22,012.70
HEALTH			
MINISTER FOR HEALTH	33.50	0.00	33.50
CORPORATE OFFICE	1,731.90	1,857.05	3,588.95
BAYSIDE HSD	134.00	116.20	250.20
BUNDABERG HSD	200.00	109.40	309.40
CAIRNS HSD	240.00	0.00	240.00
CENTRAL WEST HSD	100.50	0.00	100.50
CHARLEVILLE HSD	67.00	0.00	67.00
FRASER COAST HSD	435.50	293.50	729.00
GLADSTONE HSD	33.50	0.00	33.50
GOLD COAST HSD	597.00	250.40	847.40
LOGAN-BEAUDESERT HSD	100.50	0.00	100.50
MACKAY HSD	165.50	229.40	394.90
MOUNT ISA HSD	67.00	0.00	67.00
NORTHERN DOWNS HSD	167.50	0.00	167.50
PRINCE CHARLES HOSPITAL HSD	395.50	0.00	395.50
PRINCESS ALEXANDRA HOSPITAL HSD	1,627.50	1,907.40	3,534.90
QEII HOSPITAL HSD	235.50	1.20	236.70
REDCLIFFE-CABOOLTURE HSD	1,105.50	141.00	1,246.50
ROCKHAMPTON HSD	327.50	136.40	463.90
ROYAL BRISBANE HOSPITAL HSD	1,470.00	1,138.80	2,608.80
ROYAL CHILDREN'S HOSPITAL HSD	330.00	346.20	676.20
SOUTH BURNETT HSD	268.00	0.00	268.00
SOUTHERN DOWNS HSD	67.00	0.00	67.00
SUNSHINE COAST HSD	301.00	0.00	301.00
TOOWOOMBA HSD	1,026.50	742.70	1,769.20

PORTFOLIO/AGENCY	Fees Collected	Charges Collected	Total Collected
	\$	\$	\$
TORRES STRAIT & NORTHERN PENINSULA AREA HSD	33.50	0.00	33.50
TOWNSVILLE HSD	902.50	162.81	1,065.31
WEST MORETON HSD	845.00	262.20	1,107.20
HEALTH PRACTITIONERS REGISTRATION BOARDS	425.50	2,158.95	2,584.45
HEALTH RIGHTS COMMISSION	165.50	168.00	333.50
QUEENSLAND NURSING COUNCIL	100.50	114.00	214.50
PORTFOLIO TOTAL	13,699.90	10,135.61	23,835.51
INDUSTRIAL RELATIONS			
DEPARTMENT OF INDUSTRIAL RELATIONS	18,993.50	20.242.22	48 226 82
WORKCOVER QUEENSLAND	16,693.91	29,243.32 9,594.50	48,236.82 26,288.41
INDUSTRIAL REGISTRY	32.50	154.40	186.90
QCOMP	1,801.55	338.40	2,139.95
OFFICE OF THE MINISTER FOR INDUSTRIAL RELATIONS	100.51	74.40	174.91
PORTFOLIO TOTAL	37,621.97	39,405.02	77,026.99
INNOVATION AND INFORMATION ECONOMY, SPORT	RECREATION QUEENS	LAND	
DEPT OF INNOVATION AND INFORMATION ECONOMY	563.50	40.60	604.10
PORTFOLIO TOTAL	563.50	40.60	604.10
JUSTICE AND ATTORNEY-GENERAL			
DEPARTMENT OF JUSTICE AND ATTORNEY-GENERAL	4,939.50	556.00	5,495.50
PUBLIC TRUST OFFICE	261.00	165.40	426.40
LEGAL AID QUEENSLAND	67.00	62.60	129.60
ANTI-DISCRIMINATION COMMISSION QUEENSLAND	33.50	0.00	33.50
ELECTORAL COMMISSION QUEENSLAND	33.50	0.00	33.50
PORTFOLIO TOTAL	5,334.50	784.00	6,118.50
LOCAL GOVERNMENT & PLANNING, SPORTS & RECR	REATION		
LOCAL GOVT & PLANNING, SPORTS & REC	299.50	1,377.40	1,676.90
PORTFOLIO TOTAL	299.50	1,377.40	1,676.90
	200.00	1,011.40	1,010.30

PORTFOLIO/AGENCY	Fees Collected	Charges Collected	Total Collected
	\$	\$	\$
NATURAL RESOURCES, MINES & ENERGY			
MINISTER NATURAL RESOURCES, MINES & ENERGY	0.00	454.00	454.00
DEPARTMENT OF NATURAL RESOURCES, MINES & ENERG	6,858.00	22,014.32	28,872.32
DARLING DOWNS-MORETON RABBIT BOARD	33.50	0.00	33.50
VALUERS REGISTRATION BOARD OF QUEENSLAND	67.00	0.00	67.00
ENERGEX LIMITED	5,373.05	0.00	5,373.05
QLD ELECTRICITY TRANSMISSION CORPORATION	32.50	0.00	32.50
ERGON ENERGY CORPORATION LIMITED	463.00	0.00	463.00
PORTFOLIO TOTAL	12,827.05	22,468.32	35,295.37
POLICE QUEENSLAND POLICE SERVICE	28,427.10	8,829.30	37,256.40
	,	· ·	,
PORTFOLIO TOTAL	28,427.10	8,829.30	37,256.40
PREMIER AND CABINET			
OFFICE OF THE PREMIER	334.00	610.00	944.00
DEPARTMENT OF THE PREMIER & CABINET	1.361.50	3,725.00	5.086.50
QUEENSLAND OMBUDSMAN	258.50	228.40	486.90
QUEENSLAND AUDIT OFFICE	33.50	7.20	40.70
OFFICE OF PUBLIC SERVICE, MERIT AND EQUITY	67.00	0.00	67.00
PORTFOLIO TOTAL	2,054.50	4,570.60	6,625.10
		·	·
PRIMARY INDUSTRIES & FISHERIES			
DEPARTMENT OF PRIMARY INDUSTRIES	2,287.50	3,842.62	6,130.12
& FISHERIES			
PORTFOLIO TOTAL	2,287.50	3,842.62	6,130.12
PUBLIC WORKS			
DEPARTMENT OF PUBLIC WORKS	0 740 75	0.00	0 740 75
BOARD OF PROFESSIONAL ENGINEERS	2,718.75 134.00	0.00 149.00	2,718.75 283.00
DEPARTMENT OF HOUSING AND RACING	134.00	0.00	283.00 165.50
BUILDING SERVICES AUTHORITY	1,407.00	893.20	2,300.20
PORTFOLIO TOTAL	4,425.25	1,042.20	5.467.45
	4,423.23	1,042.20	5,407.45

PORTFOLIO/AGENCY	Fees Collected	Charges Collected	Total Collected ¢
	4	4	φ
STATE DEVELOPMENT			
DEPARTMENT OF STATE DEVELOPMENT	762.50	4,983.20	5,745.70
PORTFOLIO TOTAL	762.50	4,983.20	5,745.70
TOURISM, FAIR TRADING AND WINE INDUSTRY D	EVELOPMENT		
DTFTWID	4,636.10	3,703.10	8,339.20
PORTFOLIO TOTAL	4,636.10	3,703.10	8,339.20
QUEENSLAND TRANSPORT			
TOWNSVILLE PORT AUTHORITY	0.00	22.60	22.60
DEPARTMENT OF MAIN ROADS	1,786.50	10,092.20	11,878.70
QUEENSLAND TRANSPORT	8,668.00	6,683.15	15,351.15
QUEENSLAND RAIL	1,924.00	1,580.25	3,504.25
PORTFOLIO TOTAL	12,378.50	18,378.20	30,756.70
TREASURY			
TREASURER	195.00	0.00	195.00
TREASURY DEPARTMENT	1,280.40	7,011.60	8,292.00
PORTFOLIO TOTAL	1,475.40	7,011.60	8,487.00
GRAND TOTAL	144,946.57	155,320.03	300,266.60

PORTFOLIO/AGENCY	Fees Collected	Charges Collected	Total Collected
	\$	\$	\$
ATHERTON SHIRE COUNCIL	199.00	862.00	1,061.00
BANANA SHIRE COUNCIL	65.00	201.40	266.40
BEAUDESERT SHIRE COUNCIL	495.50	2,449.20	2,944.70
BOONAH SHIRE COUNCIL	33.50	0.00	33.50
BOORINGA SHIRE COUNCIL	33.50	0.00	33.50
BRISBANE CITY COUNCIL	8,656.50	9,113.40	17,769.90
BROADSOUND SHIRE COUNCIL	33.50	51.00	84.50
BUNDABERG SHIRE COUNCIL	33.50	0.00	33.50
BURDEKIN SHIRE COUNCIL	65.00	0.00	65.00
CABOOLTURE SHIRE COUNCIL	630.50	4,021.35	4,651.85
CALOUNDRA CITY COUNCIL	793.00	217.80	1,010.80
CAMBOOYA SHIRE COUNCIL	134.00	628.80	762.80
CHINCHILLA SHIRE COUNCIL	76.50	0.00	76.50
CLIFTON SHIRE COUNCIL	90.00	11.00	101.00
CLONCURRY SHIRE COUNCIL	33.50	0.00	33.50
COOK SHIRE COUNCIL	67.00	26.60	93.60
COOLOOLA SHIRE COUNCIL	198.50	273.00	471.50
DALBY TOWN COUNCIL	33.50	389.20	422.70
DOUGLAS SHIRE COUNCIL	428.00	532.40	960.40
EACHAM SHIRE COUNCIL	33.50	106.40	139.90
ESK SHIRE COUNCIL	32.50	332.80	365.30
FITZROY SHIRE COUNCIL	65.00	1.20	66.20
GATTON SHIRE COUNCIL	134.00	0.00	134.00
GLADSTONE SHIRE COUNCIL	167.50	27.80	195.30
GOLD COAST CITY COUNCIL	6,581.10	8,470.00	15,051.10
GOONDIWINDI TOWN COUNCIL	32.50	0.00	32.50
HERBERTON SHIRE COUNCIL	32.50	0.00	32.50
HERVEY BAY SHIRE COUNCIL	670.00	2,200.00	2,870.00
INGLEWOOD SHIRE COUNCIL	33.50	0.00	33.50
IPSWICH CITY COUNCIL	1,161.00	2,780.85	3,941.85
ISIS SHIRE COUNCIL	33.50	180.00	213.50
KILKIVAN SHIRE COUNCIL	31.50	0.00	31.50
KINGAROY SHIRE COUNCIL	33.50	0.00	33.50
LAIDLEY SHIRE COUNCIL	132.00	0.00	132.00

PORTFOLIO/AGENCY	Fees Collected	Charges Collected	Total Collected
	\$	\$	\$
LIVINGSTONE SHIRE COUNCIL	165.00	813.40	978.40
LOGAN CITY COUNCIL	1,327.00	878.90	2,205.90
MACKAY CITY COUNCIL	190.00	65.20	255.20
MAREEBA SHIRE COUNCIL	524.50	0.00	524.50
MAROOCHY SHIRE COUNCIL	1,311.50	1,375.00	2,686.50
MARYBOROUGH CITY COUNCIL	167.50	287.25	454.75
MIRANI SHIRE COUNCIL	32.50	60.00	92.50
MIRIAM VALE SHIRE COUNCIL	32.50	7.25	39.75
MOUNT ISA CITY COUNCIL	194.00	39.60	233.60
MURWEH SHIRE COUNCIL	67.00	0.00	67.00
NOOSA SHIRE COUNCIL	362.00	1,208.60	1,570.60
PAROO SHIRE COUNCIL	94.50	31.50	126.00
PINE RIVERS SHIRE COUNCIL	1,288.50	4,971.30	6,259.80
PITTSWORTH SHIRE COUNCIL	32.50	0.00	32.50
REDCLIFFE CITY COUNCIL	233.50	15.90	249.40
REDLAND SHIRE COUNCIL	965.00	3,842.60	4,807.60
ROCKHAMPTON CITY COUNCIL	301.50	425.00	726.50
ROSALIE SHIRE COUNCIL	33.50	101.40	134.90
THURINGOWA CITY COUNCIL	100.50	3.20	103.70
TOOWOOMBA CITY COUNCIL	767.50	803.00	1,570.50
TOWNSVILLE CITY COUNCIL	703.50	632.40	1,335.90
WARWICK SHIRE COUNCIL	167.50	2.20	169.70
WHITSUNDAY SHIRE COUNCIL	330.50	214.70	545.20
GRAND TOTAL	30,665.10	48,654.60	79,319.70